

CSMTA Achievement Day Nam	Teacher code:			
Terms&Signs Prep Practice 2	Treble Clef	<u>Page 1 of 2</u>	Score :	
a.	box	measure	(8x5pts=40)	
b.	repeat sign	double bar line		
c.	double bar line	repeat sign	_	
d.	slur	tie		
e. §	treble clef	bass clef		
<b>4</b> f. <b>4</b>	speed signature	time signature	_	
g.	staff	double bar		
h.	bar line	double bar line		
2. What does $p$ mean? Circle the c	correct answer.	Loud Soft	(4)	

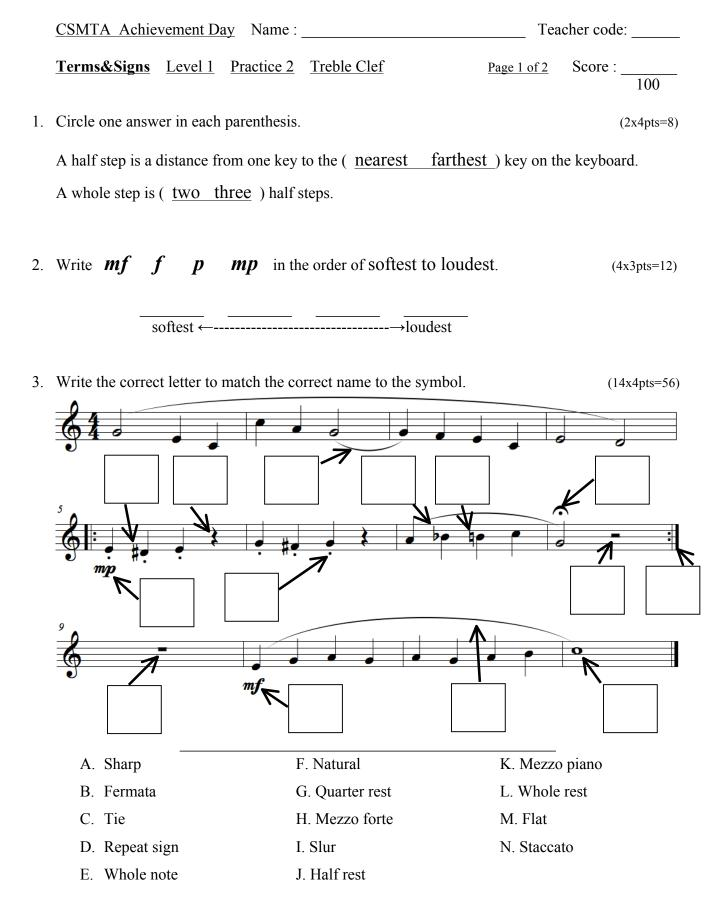
CSMTA Achievement Day Terms&Signs Prep Practice 2 Treble Clef Page 2 of 2

3. Circle the correct names.

(7x4pts=28)

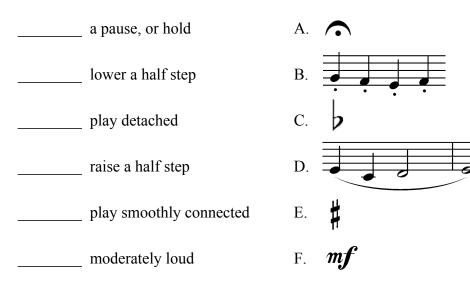






CSMTA Achievement Day Terms&Signs Level 1 Practice 2 Treble Clef Page 2 of 2

4. Match the meanings to the symbols.



(6x4pts=24)

	CSMTA Achiev	vement Da	Teac	Teacher code:		
	<u>Terms&amp;Signs</u>	Level 2	Practice 2	Treble Clef	<u>Page 1 of 2</u>	Score :
1.	For each sign an	d symbol,	choose the co	orrect name from b	elow.	(8x3pts=24)
	a.	_	d. 7		g. <b>ff</b>	
	ь. <b>рр</b>		e. >	or ^	h. 🚽	
	c.	~	f. <i>rii</i>	۰		
	A. eigh	th rest	Γ	D. pianissimo	G. tenuto	
	B. cresc			E. fortissimo	H. ritardand	lo
	C. eight	th note	F	F. accent		

2. Which of the two tempo markings below is faster? Circle one.

(2)

Allegro Andante

\_\_\_\_\_

3. Draw a treble clef.

(2)

	CSMTA Achievement Day Terms&S	igns Level 2	Practice 2	Treble Clef	Page 2 of 2
4.	Match the terms with the definitions or s	symbols.			(10x4pts=40)
	interval	A. they ind	icate the volu	ume of music	
	Allegro	B. a musica	al sentence		
	Andante	C. a walkin	g speed		
	phrase	D. 🔨			
	staccato	E. speed of	music		
	fermata	F. lively an	d quickly		
	tempo	G. 🛱 🍃	4		
	accidentals	Н.			
	legato	I. distance	between two	o notes	
	dynamic signs	J. play smo	oothly conne	cted	
5.	For each sign and symbol, choose the co	prrect meaning fi	rom below.		(8x4pts=32)
	a. <b>II</b> d. ri	<i>t</i>	f. <	<u> </u>	
	b. <b><i>pp</i></b> e.		g. –	<u> </u>	
	c. > or ^ f. 9				
	A. half of a quarter note	D. gradually sof	iter G	a. gradually lou	ıder
	-	E. very soft		l. half of a qua	
	C. gradually slow down	F. very loud			

	CSMTA Achievement Day Name :	Teacher code:
	Terms&Signs Level 3 Practice 2 Treble Clef	<u>Page 1 of 2</u> Score : 100
1.	Match the signs with their names.	(6x4pts=24)
	¢	C
	A. ledger lineC. common timeB. $1^{st}$ and $2^{nd}$ endingD. cut time (Alla breve)	E. triplet F. dotted quarter note
2.	Match the terms with their definitions.	(8x4pts=32)
	A. Gradually softer	8 va
	B. A scale with 5 notes	major scale
	C. A group of accidentals at the beginning of each system	phrase
	D. A scale with a pattern of 'whole-half-whole-whole-	pentascale
	half-whole-whole'	D.C. al Fine
	E. Play one octave higher or lower than written	key signature
	F. A scale with a pattern of 'whole-whole-half-whole-	natural minor scale
	whole-whole-half'	decrescendo
	G. Return to the beginning, and end at Fine	

H. Musical sentence

	<u>CSMTA Achievement Day</u> <u>Terms&amp;Signs</u> <u>Level 3</u> <u>Practice 2</u> <u>Treble Clef</u> <u>Page 2 of 2</u>
3.	Which chord is the <b>minor</b> chord? Circle A or B. (3) A $3rd - 8 > 4$ half steps root A half steps root B $3rd - 8 > 3$ half step
4.	Match each tempo marking with its description.       (A~D 4x4pts=16, order 3 no partial points, total 19)         Then write the tempo markings from slowest to fastest on the lines given.        Andante       A. medium tempo        Allegretto       B. walking speed        Moderato       C. at ease, slowly        Adagio       D. more lively than Moderato        slowest ←
5.	Circle one correct answer in each parenthesis. (2x3pts=6) Each major key and its relative minor key share the same ( <u>time key</u> ) signature. The first note of the minor key is the ( $5^{th}$ $6^{th}$ ) note of the major key.
6.	Circle the correct answer. (4x4pts=16) a. $\overrightarrow{0}$ is equal to $(,,,,,,,,)$ . b. $\overrightarrow{0}$ is same as $(, 2, 4, 4, )$ . c. $\overrightarrow{0}$ is equal to $(, 2, 4, 4, )$ . d. $\overrightarrow{0}$ is same as $(, 2, 4, 4, )$ .

	<u>CSMTA Achievement Day</u> Name :		Teacher code:
	Terms&Signs Level 4 Practice 2	Treble Clef Page 1	<u>of 2</u> Score : 100
1.	Match each Italian word with its correct	meaning.	(7x4pts=28)
	meno mosso	A. less motion	
	dolce	B. little	
	simile	C. continue in a same manne	er
	ottava (8va)	D. sweetly	
	poco	E. return to the original temp	00
	coda	F. ending	
	a tempo	G. play one octave higher or	lower than written

2. Write the measure numbers in the order in which they would be played in this piece. (4)



3. Match each tempo marking with its description.

(2x4pts=8)

Andantino A. a modification of "Andante"
Vivace B. quick, very lively

CSMTA Achievement Day Terms&Signs Level 4 Practice 2 Treble Clef Page 2 of 2

4. Match each term with its correct meaning, by writing the correct letter next to the term.(5x4pts=20)

A. Two part form (A-B)	binary
B. To write a new piece	imitation
C. A group of accidentals at the beginning of each system	compose
D. To play a composition in a different key	transpose
E. Restatement of a melody in different voices	key signature

5. Draw the symbol and choose the meaning.

(6x4pts=24)

		symbol	meaning	Symbol choices
a.	Sixteenth rest			7 J J
b.	Grace note			Meaning choices
c.	Sixteenth note			A. four of these equal one quarter note
				B. an ornament note that has little time value
				C. four of these equal one quarter rest

6. Write the following tempo markings in the order of slowest to fastest. (4x4pts=16)

1	Adagio	Vivace	Allegro	Moderato	
slowest	←			→ fastest	

CSMTA Achieven	nent Day Nar	ne :		Теа	cher code:
<u>Terms&amp;Signs</u> <u>L</u>	<u>evel 5</u> Practi	ice 2 Treble	e Clef	<u>Page 1 of 2</u>	Score :
Match the meaning	s of the followi	ing Italian wo	rds.		(11x4pts=
e		A.	more		
con		B.	gradually faster		
<i>ppp</i> (j	pianississimo)	C.	and		
<i>fp</i> (fo	orte piano)	D.	in a singing man	ner	
maest	toso	E.	lively		
accele	erando	F.	majestic, stately		
un		G.	marked, stressed		
cantal	bile	H.	with		
più		I.	very, very soft		
vivo		J.	a		
marca	ato	K.	loud followed by	soft	
	Allegro	Largo	er of slowest to fas Andante	Vivace	(5x4pts=ź
Draw a stem on eve	ery note.				
A				•	ο θ
			0 0	0 0	

	CSMTA Achievement Day	Terms&Signs	Level 5	Practice 2	Treble Clef	Page 2 of 2
4.	Match the following terms with	h definitions.				(3x5pts=15)
	improvise	А	. each voic	e imitates the	e first voice	
	ternary	В	. making u	p pieces as y	ou play	
	canon	С	A-B-A fo	rm (three par	rt form)	
5.	Choose the definition for each	h tempo marking	g.			(3x4pts=12)
	A. quick, very lively	_	La	rgo		
	B. very fast, rapid	_	Pr	esto		

6. What is the name of a form in two parts (A-B)? \_\_\_\_\_ (5)

\_\_\_\_\_ Vivace

C. very broad and slow

CSMTA Achiev	vement Day	y Name : _		Teac	cher code:	
<u>Terms&amp;Signs</u>	Level 6	Practice 2	Treble Clef	Page 1 of 2	Score : _	100

1. Which musical example has the syncopation? Circle A or B.





2. Match the meanings of the following words.

(8x4pts=32)

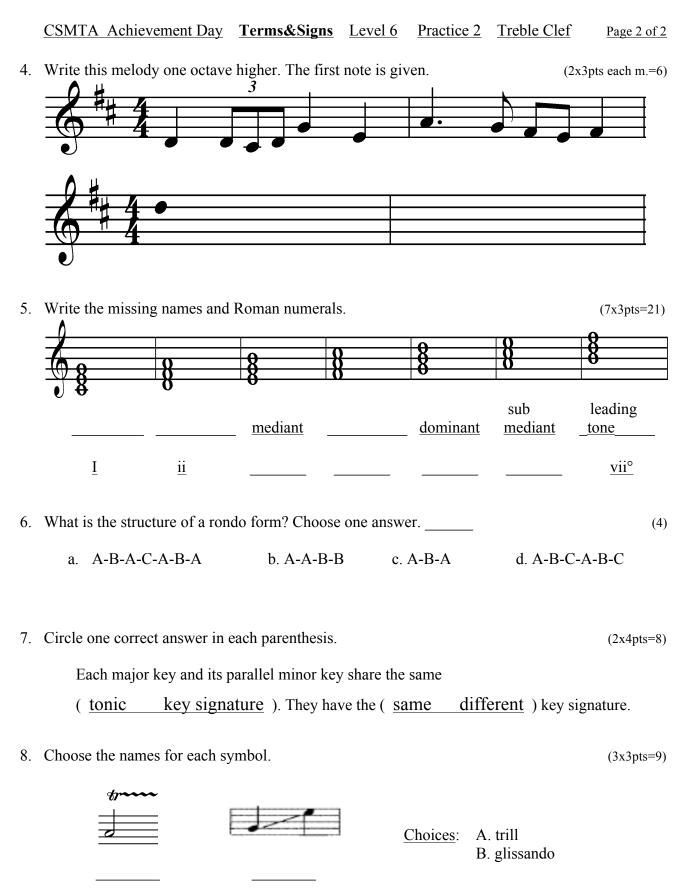
(4)

con moto	A. follows, continue immediately
subito	B. played in a secretive, mysterious way
sempre	C. with vivacity
con brio	D. sudden emphasis, special stress
misterioso	E. with motion
<i>sfz</i> (sforzando)	F. always
con spirito	G. suddenly
segue	H. with spirit, spiritedly

3. Choose the correct description for each tempo marking.

(4x4pts=16)


a. Larghetto \_\_\_\_\_ A. slow, serious, solemn
b. Grave \_\_\_\_\_ B. very fast, rapid
c. Presto \_\_\_\_\_ C. a very slow tempo
d. Lento \_\_\_\_\_ D. slightly faster than largo




Copyright © 2014 by Colorado State Music Teachers Association

	CSMTA Achievement Day Name :			Teacher code:		
	<u>Terms&amp;Signs</u>	Level 7 Practice 2	Treble Clef	<u>Page 1 of 2</u>	Score	100
1.	Identify the foll	e	l	-1	1 .	(2x3pts=6)

Choose from: <u>major scale</u>, <u>minor scale</u>, <u>whole tone scale</u>, <u>chromatic scale</u>. Write the name on the blank.



2. Write the name for the chord built on each scale degree (tonic, dominant, etc.). (12x3pts=36) Write the Roman numerals underneath.



3. Match the meanings of the following Italian words.

(7x3pts=21)

tempo primo	A. animated, with spirit
molto	B. playfully, in a joking manner
rallentando	C. much, very
cantando	D. heavy, ponderous
scherzando	E. singing, smooth and flowing
pesante	F. return to the beginning tempo
animato	G. growing slower and slower

<u>CSMTA Achievement Day</u> <u>Terms&Signs</u> <u>Level 7</u> <u>Practice 2</u> <u>Treble Clef</u> <u>Page 2 of 2</u>

4. For the symbol below, circle the correct way of playing, A or B.



5. Are these sets of notes enharmonically the same or not? Circle YES or NO for each set.

(3x4pts=12)

(3x3pts=9)

(3)

(4)

C sharp / D flat	F sharp / G flat	B flat / B sharp
YES NO	YES NO	YES NO

6. Choose the correct symbols for each term.

Turn	Appoggiatura	·	32 <sup>nd</sup> note
	a. • (	J. • •	e: •


7. Write a "<u>d natural minor scale</u>," ascending only. (scale 3, pattern 3, total 6) Write the whole and half step pattern of the natural minor scale.

- 8. How do you change a "natural minor scale" to a "harmonic minor scale"?
- 9. Change the "<u>d natural minor scale</u>" you drew in question 7 above to a "<u>d harmonic minor scale</u>." Use whole notes. (3)

	CSMTA Achievement Day N	lame :	Teacher code:		
	Terms&Signs Level 8 Prac	tice 2 Treble Clef	Page 1 of 2 Sc	core :	
1.	1. Choose the correct description for each type of triad.				
	major triad(M) minor triad(m) diminished triad(°) augmented triad(+)	<ul> <li>A. a minor 3<sup>rd</sup> and a perfect 5<sup>th</sup> f</li> <li>B. similar to a major triad, excephalf step</li> <li>C. similar to a minor triad, exceptore</li> <li>step</li> <li>D. a major 3<sup>rd</sup> and a perfect 5<sup>th</sup> f</li> </ul>	pt the 5 <sup>th</sup> note is r pt the 5 <sup>th</sup> is lower	2	

2. Which of these two musical examples contains a "sequence"? Circle A or B.





4. What are the three types of minor scales?

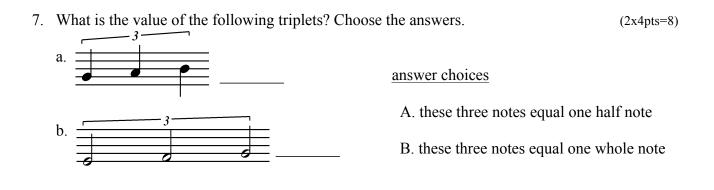
(3x3pts=9)

(3)

<u>CSMTA Achievement Day</u> <u>Terms&Signs</u> <u>Level 8</u> <u>Practice 2</u> <u>Treble Clef</u> <u>Page 2 of 2</u> 5. Write a "<u>b melodic minor scale</u>," ascending and descending. Use whole notes. (4)

6. Circle the correct answers within the parenthesis to complete the sentences. (4)

A melodic minor scale has an ascending and a descending portion. To make a natural minor scale into a melodic minor, raise the ( $[3^{rd} and 4^{th}]$ ,  $[6^{th} and 7^{th}]$ ) notes by one half step when ascending, and lower those notes by one half step when descending.



8. Match the meanings of the following Italian words.


(8x4pts=32)

brilliante	A. light, airy
smorzando	B. brilliant, showy
semplice	C. with expression, expressively
grazioso	D. dying away
leggiero	E. with special emphasis
espressivo	F. simply
sostenuto	G. gracefully, elegantly
rinforzando	H. sustained, prolonged

	CSMTA A	chievement Day Name		Teacher code:		
	<u>Terms&amp;Si</u> ş	gns Level 9 Practice 2	<u>2</u> <u>Treble Clef</u> <u>Page 1</u>	<u>of 3</u>	Score :	
1.	Match the n	neanings of the following	g Italian words.		(9x3pts=27)	
		_morendo	A. but			
		_attacca	B. in an energetic manner, with ener	rgy		
	senza energico		C. without			
			D. begin the next section without pause			
		_ non troppo	E. "robbed," elasticity of pulse			
		_ rubato	F. dying away			
		_legatissimo	G. forcefully, with force			
		_ <i>fz</i> (forzando)	H. not too much			
		_ma	I. very smoothly and evenly			

2. Define "diatonic scale."

(4)



4. Below is a C major scale with triads in each scale degree. Circle all the <u>primary</u> chords. (4)

CSMTA Achievement Day Terms&Signs Level 9 Practice 2 Treble Clef Page 2 of 3


5. Write <u>three</u> names of <u>meter type</u> in the boxes marked with ◊. (11x3pts=33)
 Write <u>two</u> names of <u>beat type</u> in the boxes marked with ►.
 <u>Choose the words from below</u>.

And fill in the boxes A $\sim$ F with the names that describe the combination of beat type and meter type.

Word choices : triple, simple, compound, duple, quadruple

		Meter					
Beat	2 beats per measure ◊	3 beats per measure ◊	4 beats per measure ◊				
divisible into 2 equal parts ▶	A	В	С				
divisible into 3 equal parts ►	D	E	F				

6. Identify the beat and meter types of the song below. Use the letters A~F in the boxes in question 1 above to answer. (4)



	<u>CSMTA</u>	Achieveme	ent Day	<u>Terms&amp;Signs</u>	Level 9	Practice 2	Treble Clef	Page 3 of 3
7.	Match th	ne following <u>name</u>	signs wi <u>defini</u> t	th their names an <u>tion n</u>	d definitio			(4x3pts=12)
	b				a. d	ouble flat		
	x				b. d	ouble sharp		
				<u>d</u>	efinition c	hoices		
					c. R	aise a note b	y one whole ste	ep
					<b>d</b> . L	ower a note	by one whole s	tep
8.	Give an	enharmonic	spelling	for the following	, notes.			(3x4pts=12)
		2				20	*0	

Ex. <u>C</u>\_\_\_\_\_

хo

900

	<u>CSMTA Achievement Day</u> Name	e:	Teacher code:
	Terms&Signs Level 10 Practice	2 <u>Treble Clef</u> Page 1	$\frac{of 2}{100}$ Score :
1.	Match the meanings of the following	g Italian words.	(10x3pts=30)
	risoluto	A. playfully, merrily	
	agitato	B. growing slower	
	volante	C. with fire, passionately	
	L'istesso	D. agitated, excited	
	ben (or bene)	E. the same	
	tranquillo	F. in a resolute, decided style	
	con fuoco	G. flying, light, swift	
	allargando	H. tranquilly, calmly, quietly	
	giocoso	I. well, good	
	stringendo	J. hastening, accelerating rapidly wi	th a crescendo

2. What are the names of three parts or sections of a Sonata-Allegro form?


	first section	middle section	last section
3.	Match each type of seventh chord	to its definition.	(5x4pts=20)
	Minor 7 <sup>th</sup> (m7)	A. minor triad + min	nor 7 <sup>th</sup>
	Diminished 7 <sup>th</sup> (°7)	B. diminished triad	+ diminished 7 <sup>th</sup>
	Major 7 <sup>th</sup> (M7)	C. major triad + maj	jor 7 <sup>th</sup>
	Half-diminished 7 <sup>th</sup> (°7)	D. major triad + min	nor 7 <sup>th</sup>
	Major-minor 7 <sup>th</sup> (Mm7)	E. diminished triad	+ minor 7 <sup>th</sup>

4. Define "cadence."

(4)

(3x3pts=9)

	CSMTA Achievement Day	<u>Terms&amp;Signs</u>	Level 10	Practice 2	Treble Clef	<u>Page 2 of 2</u>
5.	Choose the correct answers.					(4x4pts=16)
	Authentic Cadence	A. It so	ounds like a	n ending. V-	→I	
	Half cadence	B. It s	ounds unex	pected. V→a	inything except	t I.
	Deceptive cadence	vi i	s most com	mon.		
	Plagal cadence	C. It s	ounds like r	nusic is still	continuing. I $\rightarrow$	V
		D. It s	ounds like a	in ending. IV	∕→I (Amen cao	dence)



Copyright © 2014 by Colorado State Music Teachers Association

	CSMTA Achievement Day Name :	Teacher code:			
	Terms&Signs Level 11 Practice 2 Treble Clef	<u>Page 1 of 3</u>	Score : _	100	
1.	What does "counterpoint" ("contrapuntal") mean?			(3)	

2. Which music example has more counterpoint? Circle A or B.







3. Define "modulation."

(3)

(3)

CSMTA Achievement Day Terms&Signs Level 11 Practice 2 Treble Clef Page 2 of 3 4. Write the figured bass symbols for the C major 7<sup>th</sup> chords and its inversions. (4x3pts=12) 1<sup>st</sup> inversion 2<sup>nd</sup> inversion 3<sup>rd</sup> inversion root

5. For each symbol, circle the correct way of playing, A or B.

Β. B

6. Do the following statements describe "modulation" or not? Circle YES or NO. (3x3pts=9)

	a.	The first movement of a symphony is in C major. The second movement is in F major	YES	NO	
	b.	The first section of a sonata starts in D major, and ends in A major.	 YES	NO	
	c.	In the piece in ternary form, A section is in C major, and B section is in c minor.	 YES	NO	
7.	Expla	in "monophony" and "polyphony."			(3)

(3)


(2x3pts=6)

	CSMTA Achievement Day	<u>Terms&amp;Signs</u>	Level 11	Practice 2	Treble Clef	Page 3 of 3
8.	Match the meanings of the f	ollowing words.				(9x4pts=36)
	tanto	1	A. very little			
	marziale	]	B. as much			
	il tema	(	C. exact, con	rrect tempo		
	perdendosi	]	D. dying aw	ay		
	comodo	]	E. march-lik	e		
	assai	]	F. the theme	;		
	tempo giusto	(	G. largely, b	oroadly		
	largamente	]	H. very			
	pochissimo	]	. comfortal	ole		
9.	Fill in the blanks. The major-minor 7 <sup>th</sup> chord The cadence with the progree "Giocoso" means The modal scale played 'F-C	ssion of "I→V" i	s called a			(4x4pts=16)
10	Define "non-chord tone."					(3)
11.	What is the term when notes staccato marks?	s have a slur AND			<b>*</b>	(2x3pts=6)
	How is it played?					

CSMTA Achie	evement Day	Name :		Те	acher code:	
<u>Terms&amp;Signs</u>	Level 12	Practice 2	Treble Clef	Page 1 of 2	<u>2</u> Score : _	100

1. For the following French words, select the correct definition and write the letter on the line.

		(6x4pts=24)
 _ peu a peu	A. and	
 _et	B. very	
 _mouvement (or Au Mouvt)	C. back to the original tempo (a tempo)	
 _ très	D. little by little	
 _dans	E. without	
 _ sans	F. with	



3. For the following Italian words, select the correct definition and write the letter on the line.

 _ quasi	A. as if, nearly	(4x4pts=16)
 affettuoso	B. an alternate version	
 ossia	C. then, thereafter	
 _poi	D. with affection, very expressively	

4. Circle A or B for the correct way of playing the mordent below.



	CSMTA Achievement Day	<u>Terms&amp;Signs</u>	Level 12	Practice 2	Treble C	lef	Page 2 of 2
5.			L	nd write the	letter on t		(3x4pts=12)
	<ul><li>A. A phrase ends in one k</li><li>B. A chord that is common</li><li>C. A single line is used to</li></ul>	n to both keys is t	used.		-	ther.	
6.	What do the following Germa	an words mean?					(2x4pts=8)
	Dur	Mol	l				
7.	For each non-chord tone, sele	ect the correct def	inition and	write the let	ter on the	line.	(4x3pts=12)
	suspension	_	neig	hboring tone			
	appoggiatura	_	pass	ing tone			
	<ul><li>A. A tone that is approace</li><li>B. A chord tone that is set</li><li>C. A tone that is approace</li><li>D. A tone that is approace</li></ul>	uspended to the n shed by step and l	ext chord, t eft by a step	hen goes dow	wn by a ste	ep.	
8.	A (1 C 11 · · · · ·	mua an falaa? Cina	la ana				(3x4pts=12)
	Are the following sentences t	The of faise? Circ	le one.				
8				lulation has o	occurred.		False
a	-	or and ends in e m		lulation has o	occurred.		False False