	CSMTA Achievement Day Name :	Teac	eher code:
	Terms&Signs Prep A Practice 2 Piano	Page 1 of 2	Score :
1.	What does p mean? Circle the correct answer. Loud	Soft	(4)
2.	Write the finger number above each finger. Mark left hand with " L ."		(11x2pts=22)
3.	Circle all the groups of 2 black keys .		(3x6pts=18)
4.	Write the musical alphabet <u>once</u> on the keyboard.		(7x2pts=14)



CSMTA Achievement Day Terms&Signs Prep A Practice 2 Piano

Page 2 of 2

5. Circle the correct names.

(7x6pts=42)

a. \	quarter rest	quarter note
b. 6	quarter note	half note
c. p	forte	piano
d.	quarter note	half note
e. 6 •	dotted quarter note	dotted half note
f. O	whole note	half note
g. <i>f</i>	forte	piano

	CSMTA Achievement Day Name:				Teacher code:		
	Terms&Signs	Prep B	Practice 2	<u>Piano</u>	Page 1 of 2	Score :	
1.	Circle the corre	ct answer.				(9x6pts=54)	
	a			double bar line	repeat sign	_	
	b. 0	0		slur	tie		
	c.	l —	1	box	measure	_	
	d. 9 :			treble clef	bass clef		
	e. 4		spe	eed signature	time signature	-	
	f. §			treble clef	bass clef	-	
	g			repeat sign	double bar	line	
	h			staff	double bar	_	
	i.			bar line	double bar	line	

	CSMTA Achievement Day	Terms&Signs	Prep B	Practice 2	<u>Piano</u>	Page 2 of 2
2.	Tie or Slur ? Circle one.					(2x5pts=10)
	Tie Slur			Tie Slui	r	
3.	Fill in the blank. The staff has	lines and	[;	spaces.		(2x6pts=12)
4.	Name these notes.					(4x6pts=24)
				-		

CSMTA Achievement Day Name :	Teacher code:
Terms&Signs Level 1 Practice 2 Piano	Page 1 of 2 Score:
1. Write the correct letter to match the correct name to the symbol.	100 (12x4pts=48)
A. Whole rest E. Natural	I. Brace
B. Half rest F. Slur	J. Staccato
C. Mezzo piano G. Quarter note	K. Tie
D. Repeat sign H. Sharp	L. Flat
2. Write mf mp f p in the order of softest to loud	dest. (4x4pts=16)
softest ←loudest	

	CSMTA Achieve	ment Day	Terms&Signs	Lev	<u>rel 1</u>	Practice	<u>e 2</u>	<u>Piano</u>	Page 2 of 2
3.	Draw a bass clef.								(4)
						_			
						_			
4.	Circle one answer	r in each pa	arenthesis.						(2x4pts=8)
	A half step is a di A whole step is (nea	rest	farthe	est_) key on	the keyboard.
5.	Match the meanir	ngs to the sy	ymbols.						(6x4pts=24)
	pla	ny detached	I	A.	₹				
	lov	wer a half s	tep	B.	þ				
	mo	oderately so	oft	C.	mj	•			
	ca	ncels sharp	or flat	D.		j j			
	pla	y smoothly	y connected	E.		ı			
	a p	oause, or ho	old	F.	b				

CSMTA Achie	evement Day Name: _		Teacher code: _		
Terms&Signs	Level 2 Practice 2	<u>Piano</u>	Page 1 of 2	Score :	
1. Match the terms	s with the definitions or	symbols.		(11x3pts=33)	
	_ phrase	A. a walking s	speed		
	_ Allegro	B. mf			
	_ Andante	C. distance be	tween two notes		
	_ accidentals	D. ^			
	_ triad or chord	E. speed of m	usic		
	_ mezzo forte	F. lively and o	uickly		
	tempo	G. # b ‡			
	_ interval	Н.	K		
	_ legato	I.			
	_ fermata	J. play smoot	hly connected		
	_ staccato	K. a musical s	entence		
2. Draw a treble cl	lef and a bass clef.			(2x4pts=8)	
	treble clef		bass clef		
3. Which of the tw	vo tempo markings belo	w is faster? Circle o	ne.	(3)	
	Allegro A	ndante			

CSMTA Achievement Day Terms&Signs Level 2

Practice 2 Piano

Page 2 of 2

4. For each sign and symbol, choose the correct name from below.

(8x4pts=32)





f. *rit*.

A. eighth rest

D. pianissimo

G. tenuto

B. crescendo

E. fortissimo

H. ritardando

C. eighth note

F. accent

5. For each sign and symbol, choose the correct meaning from below.

(8x3pts=24)

A. half of a quarter note

D. gradually softer

G. gradually louder

B. stress, or play louder

E. very soft

H. half of a quarter rest

C. gradually slow down

F. very loud

Copyright © 2014 by Colorado State Music Teachers Association

	CSMTA Achievement	Day Name :		Teacher code:
	Terms&Signs Level	3 Practice 2 Piano	Page 1	of 2 Score :
l.	Match the signs with the	eir names.		(8x3pts=24)
	9: 00		<u> </u>	
	** **********************************		9: 0.0	
	c		3	
		J	1	[2
	 A. ledger line B. 1st and 2nd er C. cut time (All 		H. ped	let al marking
2.	Which chord is the min	nor chord? Circle A or	В.	(3)
	$ \begin{array}{cccccccccccccccccccccccccccccccccccc$	4 half steps 3 half steps	B $3rd - \blacksquare $	half steps
3.	Match each tempo mark fastest on the lines given		Then write the tempo man (A~D 4x3pts=12, order	rkings from slowest to 3 no partial points, total 15)
	Andante	A. mediu	n tempo	
	Allegretto	B. walkin	_	
	Moderato	C. at ease		
			ively than Moderato	

CSMTA Achievement Day Terms&Signs Level 3 Practice 2 Piano

Page 2 of 2

4. Match the terms with their definitions.

(10x4pts=40)

natural minor scale

key

A. 4 consecutive notes with a pattern of whole step,

whole step, half step

B. A scale with 5 notes _____ phrase

C. A scale with a pattern of 'whole-whole-half-whole-

whole-whole-half' ______ D.C. al Fine

D. Broken chord played in a continuous manner tetrachord scale

E. Return to the beginning, and end at *Fine* arpeggio

F. Tonal center of a composition _____ key signature

G. Musical sentence _____ major scale


H. Play one octave higher or lower than written _____ 8 va

I. A scale with a pattern of 'whole-half-whole-whole-half-whole'

J. A group of accidentals at the beginning of each system

5. Circle the correct answer.

(4x3pts=12)



6. Circle one correct answer in each parenthesis.

(2x3pts=6)

Each major key and its relative minor key share the same ($\underline{\text{time}}$ key) signature. The first note of the minor key is the ($\underline{5}^{\text{th}}$) note of the major key.

	CSMTA Achievement	Day Name: _		Tea	cher code:
	Terms&Signs Level	Practice 2	<u>Piano</u>	<u>Page 1 of 2</u>	Score :
1.	Write the following tem	po markings in	the order of slow	est to fastest.	(4x4pts=16)
	Allegro	Adagio	Vivace	Moderato	
	slowest ←			fastes	t
2.	Write the measure numb	pers in the order	in which they wo	ould be played in this	piece. (5)
	637	% ₂	3	4	
	5	6	• ?	8	
	D.S. al Coda	•	10 		
3.	Match each term with it	s correct meanir	ng, by writing the	correct letter next to	the term.(6x4pts=24)
	A. A chord with the	root on the bott	tom		transpose
	B. A group of accid	lentals at the beg	ginning of each sy	ystem	binary
	C. To play a compo	sition in a differ	rent key		imitation
	D. Restatement of a	melody in diffe	erent voices		root position
	E. To write a new p	oiece			key signature
	F. Two part form (A	A- B)			compose

Page 2 of 2

CSMTA Achievement Day Terms&Signs Level 4 Practice 2 Piano

4.	Which one of the following	two examples is "Albe	rti bass" Circle A or B.	(3)
	A 9: b		9 ;	
5.	J	se the meaning. mbol meaning	Symbol choices	(6x3pts=18)
	a. Sixteenth rest		7 1	
	b. Grace note		Meaning choices	
	c. Sixteenth note		A. four of these equal one quarte	er note
			B. an ornament note that has little	le time value
			C. four of these equal one quarte	er rest
6.	Match each Italian word w	th its correct meaning.		(7x4pts=28)
	a tempo	A. retu	urn to the original tempo	
	dolce	B. littl	e	
	ottava (8va)	C. end	ling	
	non	D. swe	eetly	
	meno mosso	E. not		
	coda	F. play	y one octave higher or lower than	written
	poco	G. less	s motion	
7.	Match each tempo marking	with its description.		(2x3pts=6)
	Vivace	A. a modifica	tion of "Andante"	
	Andantino	B. quick, very	lively	

<u>CSMTA</u>	Achiev	vement Da	y Name:				Teacher	code:	
<u>Terms&</u>	&Signs	Level 5	Practice 2	<u>Piano</u>		Page 1 c	of 2 Sc	ore :	
Choose	the defir	nition for e	ach tempo n	narking.				(3x3p	ts=9)
Α. α	quick, ve	ery lively			Largo				
В. у	very broa	ad and slow	V		Vivace				
C. v	very fast	, rapid			Presto				
Draw a	stem on	every note	÷.						(3)
						0	0 (θ	
					0 0				
• •	0	0) 0	0 0					
• • •	-	- 0 -)	(1.7)					
ŭ	-	- 0 -		(1.7)				-	(3)
What is	the nam	e of a form)	s (A-B)?				- (4x3pts	
What is	the nam	e of a form	n in two part	s (A-B)?				- (4x3pts	
What is	the nam	e of a form	n in two part with definit	s (A-B)?	mitates the f	írst voice		- (4x3pts	
What is	the nam	wing terms	with definit	ions.	mitates the fi	írst voice play		- (4x3pts	
What is	the nam he follow tern imp can	wing terms	n in two part with definit A	ions. a. each voice in a making up p	mitates the fi ieces as you n root positi	irst voice play on		- (4x3pts	
What is	the nam he follow tern imp can	wing terms nary provise	n in two part with definit A	ions. a. each voice in a making up p b. a chord not i	mitates the fi ieces as you n root positi	irst voice play on		- (4x3pts	
What is Match th	the nam he follow tern imp can inv	ving terms nary provise non rersion	with definit A B	ions. a. each voice in a making up p b. a chord not i	mitates the finite of the second seco	irst voice play on form)		- (4x3pts	

CSMTA Achievement Day Terms&Signs Level 5 Practice 2 Piano Page 2 of 2 6. Write the name for the chord built on each scale degree (tonic, dominant, etc.). (13x3pts=39)Write the Roman numerals underneath. vii° 7. Match the meanings of the following Italian words. (8x3pts=24)A. marked, stressed B. lively *ppp* (pianississimo) poco a poco C. more più D. very, very soft E. gradually faster maestoso accelerando F. majestic, stately G. little by little con H. with marcato

	CSMTA Achievement Day	Name :	Tea	cher code:
	Terms&Signs Level 6	Practice 2 Piano	Page 1 of 2	Score :
1.	Choose the names for each s	ymbol.		(3x3pts=9)
		&press		
	<u>Choices</u> : A. g	lissando B. trill	C. roll	
2.	Match the meanings of the fo	ollowing words.		(9x4pts=36)
	con spirito	A. always		
	con brio	B. suddenly		
	sempre	C. with vivaci	ty	
	segue	D. one string,	use the soft pedal	
	subito	E. with spirit,	spiritedly	
	misterioso	F. follows, co.	ntinue immediately	
	una corda	G. played in a	secretive, mysterious way	
	con moto	H. sudden em	phasis, special stress	
	sfz (sforzando)	I. with motion	1	
3.	Write this melody one octave	e lower in the bass clef	The first note is given.	(2x3pts each m.=6)
		3 		<u> </u>
				•
	△			
	7. 14. 1			
	7 1 4			
4.	What is the structure of a ron	do form? Choose one	answer.	(3)
-	a. A-B-A b. A-A-E			

	CSMTA Achievement Day Terms&Signs Level 6 Practice 2 Piano	Page 2 of 2
5.	Choose the correct description for each tempo marking.	(4x4pts=16)
	a. Larghetto A. a very slow tempo	
	b. Presto B. very fast, rapid	
	c. Lento C. slightly faster than largo	
	d. Grave D. slow, serious, solemn	
6.	Which musical example has the syncopation? Circle A or B. A. Minuet, WoO10, No.2 by Ludwig value of the syncopation of the syncopation of the syncopation of the syncopation? B. Allegro con brio from Symphony No.25, K183 by Wolfgang Amazon of the syncopation	9
7.	Write the missing names and Roman numerals. Super sub dominant	(7x3pts=21) leading tone
	<u>I</u> <u>IV</u> <u>vi</u>	<u>vii°</u>
8.	Circle one correct answer in each parenthesis.	(2x3pts=6)

<u>different</u>) key signature.

Each major key and its parallel minor key share the same

key signature). They have the (same

(tonic


	CSMTA Achievement Day	Name :		Teacl	ner code:
	Terms&Signs Level 7 Pra	ctice 2 Piano		Page 1 of 2	Score :
1.	For the symbol below, circle the	ne correct way of p	olaying, A or B.	В.	(4)
2.	Write the name for the chord be Write the Roman numerals und		degree (tonic, do	minant, etc.).	(12x3pts=36)
	<u>ii°</u>				<u>vii°</u>
3.	Are these sets of notes enharm	onically the same	or not? Circle Yl	ES or NO for e	each set. (3x3pts=9)
	C sharp / D flat	F sharp / C	G flat	B flat /]	B sharp
	YES NO	YES	<u>NO</u>	YES	NO
4.	Match the meanings of the following	lowing Italian wor	ds.		(8x3pts=24)
	molto	A. i	n the style of a m	narch	
	alla marcia	B. h	eavy, ponderous		
	rallentando	C. 3	strings (release	soft pedal)	
	pesante	D. §	rowing slower a	nd slower	
	scherzando	E. r	eturn to the begin	nning tempo	
	tre corde		layfully, in a jok		
	cantando	_	nuch, very		
	tempo primo		inging, smooth a	and flowing	

$CCMT\Delta$	Achievement Day	Terms&Signs	Level 7	Practice 2	Piano
COMITI	1 tome venient Day	i ci mscongns	LCVCI /	1 ractice 2	1 Iano

Page 2 of 2

5. Write a "<u>d natural minor scale</u>," ascending only. Write the whole and half step pattern of the natural minor scale.


(scale 3, pattern 3, total 6)




Pattern ____ ___ ____ _____

6. How do you change a "<u>natural minor scale</u>" to a "<u>harmonic minor scale</u>"? (3)

7. Change the "<u>d natural minor scale</u>" you drew in question 7 above to a "<u>d harmonic minor scale</u>." Use whole notes. (3)



8. Identify the following scales. Choose from: <u>major scale</u>, <u>minor scale</u>, <u>whole tone scale</u>, <u>chromatic scale</u>. Write the name on the blank. (2x3pts=6)



9. Choose the correct symbols for each term.

(3x3pts=9)

32nd note _____ Appoggiatura _____

	CSM1A Acnie	evement Day	Name :			1 ea	icner code:
	Terms&Signs	<u>Level 8</u> Pra	actice 2 Pia	<u>nno</u>		Page 1 of 2	Score :
1.	Match the mear	nings of the fol	lowing Itali	an words.			(8x4pts=32)
		brilliante	A. li	ght, airy			
		smorzando		rilliant, shov	Vy		
		semplice		ith expressi	-	vely	
		_ grazioso	D. d	ying away	_	-	
		_leggiero	E. w	ith special e	emphasis		
		espressivo	F. si	mply			
		sostenuto	G. g	racefully, el	egantly		
		rinforzando	H. s	ustained, pro	olonged		
_		_					
2.	Write the missin	ng Roman nun	nerals.		•	Ω	(8x3pts=24)
	7 8	8	8	8	8	8	O
	8	0					
	<u>I</u>	ii		IV		vi	
	<u>0 #</u>			10	# 8		8
	68	8	8	8	#8	0	
		ii°			V		
3.	Circle the corre	ct answers wit	hin the pare	nthesis to co	mplete the	sentences.	(4)
			•		•		e a natural minor
	scale into a mel			_			
	when ascending	ŕ	` -		-		y one nam step
	when ascending	s, und lower th	ose notes by	one nun su	op when des	cenanis.	
4.	Write a "b mel		scale, ascen	ding and dea	scending."		(4)
	Use whole note	S.					
							
	•)						

CSMTA Achievement Day Terms&Signs Level 8 Practice 2 Piano

Page 2 of 2

5. What are the three types of minor scales?

(3x3pts=9)

(3)

6. Which of these two musical examples contains a "sequence"? Circle A or B.





7. What is the value of the following triplets? Choose the answers.

(2x4pts=8)



answer choices

- A. these three notes equal one half note
- B. these three notes equal one whole note



8. Choose the correct description for each type of triad.

(4x4pts=16)

 major triad(M)
 minor triad(m)

A. a minor 3^{rd} and a perfect 5^{th} from the root

____ diminished triad(°)

B. similar to a major triad, except the 5th note is raised by a half step

augmented triad(+)

C. similar to a minor triad, except the 5th is lowered by a half step

D. a major 3rd and a perfect 5th from the root

	CSMTA Achievement Day Na	me :	Teacher coo		
	Terms&Signs Level 9 Practic	ee 2 Piano	Page 1 of 2	Score :	
1.	What is this sign? \mathfrak{Z} . **			(3)	
2.	Match the following signs with the name definition		d definitions. ame choices a. double sharp	(4x3pts=12)	
		110	b. double flat		
	×	d	efinition choices		
		_	c. Lower a note by one who	ole step	
			d. Raise a note by one whol	e step	
	↑ Middl	***		(4x3pts=12)	
4.	Define "diatonic scale."			(4)	
5.	Which scale is a diatonic scale? (A.	Circle A or B.	0 0 0 0	(3)	
	B. (1)	Θ 0	o o	V	

CSMTA Achievement Day Terms&Signs Level 9 Practice 2 Piano

Page 2 of 3

6. Write three names of meter type in the boxes marked with \Diamond .

(11x3pts=33)

(3)

Write $\underline{\text{two}}$ names of $\underline{\text{beat type}}$ in the boxes marked with \blacktriangleright .

Choose the words from below.

And fill in the boxes A~F with the names that describe the combination of beat type and meter type.

Word choices: simple, triple, compound, quadruple, duple,

	Meter					
Beat	2 beats per measure ◊	3 beats per measure ◊	4 beats per measure ◊			
divisible into 2 equal parts	A	В	С			
divisible into 3 equal parts ▶	D	E	F			

7. Identify the beat and meter types of the song below.
Use the letters A~F in the boxes in question 6 above to answer.





Answer:

8. Below is a C major scale with triads in each scale degree. Circle all the primary chords. (3)



CSMTA Achievement Day Terms&Signs Level 9 Practice 2 Piano Page 3 of 3 9. Match the meanings of the following Italian words. (9x3pts=27)____ morendo A. but B. in an energetic manner, with energy attacca ____senza C. without _____ energico D. begin the next section without pause ____ non troppo E. "robbed," elasticity of pulse _____ rubato F. dying away _____legatissimo G. forcefully, with force _____*fz* (forzando) H. not too much

I. very smoothly and evenly

ma


SMTA Achievement Day Name : Teacher code:		cher code:	
Terms&Signs Level 10 Prac	tice 2 Piano	Page 1 of 2	Score :
Define "cadence."			(4
Choose the correct answers.			(4x4pts=16
Authentic Cadence	A. It sounds like an	n ending. V→I	
Half cadence	B. It sounds unexp	ected. V→anything of	except I.
Deceptive cadence	vi is most com	mon.	
Plagal cadence	C. It sounds like n	nusic is still continuir	ıg. I→V
	D. It sounds like a	n ending. IV→I (Am	en cadence)
Match the meanings of the follow	wing Italian words.		(10x3pts=30
risoluto	A. playfully, merrily	1	
agitato	B. growing slower		
volante	C. with fire, passion	ately	
L'istesso	D. agitated, excited		
ben (or bene)	E. the same		
tranquillo	F. in a resolute, deci	ded style	
con fuoco	G. flying, light, swit	ft	
allargando	H. tranquilly, calmly	y, quietly	
giocoso	I. well, good		
stringendo	J. hastening, acceler	ating rapidly with a c	rescendo
What are the names of three part	s or sections of a Sonata-	Allegro form?	(3x3pts=9
first section	middle section	last :	section

CSMTA Achievement Day Terms&Signs Level 10 Practice 2 Piano

Page 2 of 2

5. Write the name for each modal scale.

(7x3pts=21)



6. Match each type of seventh chord to its definition.

(5x4pts=20)

_____ Minor 7th (m7)

A. minor triad + minor 7th

_____ Diminished 7th (°7)

B. diminished triad + diminished 7th

_____ Major 7th (M7)

C. major triad + major 7th

_____ Half-diminished 7th (°7)

D. major triad + minor 7th

_____ Major-minor 7th (Mm7)

E. diminished triad + minor 7th

	CSMTA Achievement Day Name :	Teacher code:	
	Terms&Signs Level 11 Practice 2 Piano	<u>Page 1 of 3</u> Score :	00
1.	What does "counterpoint" ("contrapuntal") mean?		(3)
2.	Which music example has more counterpoint? Circle A or E	i.	(3)
	A. Allegro from Sonanta,	KV545 by Wolfgang Amadeus Mozart	
	A. Allegro from Sonanta,		
	B. Two Part Invention No.	9, BWV780 by Johann Sebastian Bach	
3.	Define "modulation."		(3)

CSMTA Achievement Day Terms&Signs Level 11 Practice 2 Piano Page 2 of 3 4. Write the figured bass symbols for the C major 7th chord and its inversions. (4x3pts=12)3rd inversion 2nd inversion 1st inversion root 5. For each symbol, circle the correct way of playing, A or B. (2x3pts=6)Do the following statements describe "modulation" or not? Circle YES or NO. (3x3pts=9)a. The first movement of a symphony is in C major. The second movement is in F major.-----YES NO b. The first section of a sonata starts in D major, and ends in A major. NO YES c. In the piece in ternary form, A section is in C major, and B section is in c minor. NO YES

(3)

7. Explain "monophony" and "polyphony."

Practice 2 Piano

Page 3 of 3

CSMTA Achievement Day Terms&Signs Level 11

8. Match the meanings of the following words. (9x4pts=36)____tanto A. very little B. as much ____ marziale il tema C. exact, correct tempo _____ perdendosi D. dying away E. march-like comodo F. the theme assai tempo giusto G. largely, broadly largamente H. very _____ pochissimo I. comfortable 9. Fill in the blanks. (4x4pts=16)The major-minor 7th chord is made of a major triad and a 7th. The cadence with the progression of "I

V" is called a _____ cadence. "Giocoso" means ______. The modal scale played 'F-G-A-B-C-D-E-F' is called . 10. Define "non-chord tone." (3) 11. What is the term when notes have a slur AND (2x3pts=6)staccato marks? How is it played?

COMITA	CSMTA Achievement Day Name :			Teacher code:				
Terms&	Signs	Level 12	Practice 2	<u>Piano</u>	Page 1	of 2	Score:	100
For the f	ollowin	g French wo	ords, select th	ne correct definitio	n and write the	lette		
	peu a p	eu		A. and			(8x3pts=24
	et			B. very				
	mouve	ment (or Au	Mouvt)	C. back to the	original tempo	(a te	mpo)	
	m.g. (n	nain gauche)	D. little by litt	tle			
	m.d. (n	nain droite)		E. without				
	sans			F. left hand				
	dans			G. right hand				
	très			H. with				
Write the	e inversi	ion symbols	for the 7 th c.	0		- O((экэры
Write the	e inversi	ion symbols	for the '/" c	nords below.				(SASPIS .
Write the	e inversi	ion symbols	for the 7 th c			8)	(экэры
Write the	9 8 7	ion symbols	for the 7" c	0		8)	СУХОРЫ
Ex.	7	g Italian wo	rds, select th	0		letter		ine.
Ex.	7 Collowing quasi con son	g Italian wo	rds, select th	e correct definition as if, nearly an alternate version		letter		ine. 5x4pts=20

CSMTA Achievement Day Terms&Signs Level 12 Practice 2 Piano Page 2 of 2

5.	Select the correct definition for each type of modulation and write the letter on the lin	e. (3x4pts=12)
	Direct modulation	(3x4pts=12)
	Monophonic modulation	
	Common chord modulation	
	A. A phrase ends in one key, and the next phrase starts in a different key.	
	B. A chord that is common to both keys is used.	
	C. A single line is used to connect the end of one key to the beginning of another.	
6.	What do the following German words mean?	(2x4pts=8)
	Dur Moll	
7.	For each non-chord tone, select the correct definition and write the letter on the line.	(4x3pts=12)
	suspension neighboring tone	
	appoggiatura passing tone	
	A. A tone that is approached by step and left by a step in opposite direction.	
	B. A chord tone that is suspended to the next chord, then goes down by a step.	
	C. A tone that is approached by step and left by a step in the same direction.	
	D. A tone that is approached by a leap and left by a step.	
8.	Are the following sentences true or false? Circle one.	(3x4pts=12)
8	a. If the piece starts in G major and ends in e minor, a modulation has occurred. True	False
ł	o. "Largamente" means "growing slower." True	False
C	e. Polyphony means single line without accompaniment. True	False