CSMTA Achievement Day Nar	ne :	Teac	cher code:
Terms&Signs Prep Practice 2	2 Bass Clef	<u>Page 1 of 2</u>	Score :
Circle the correct answer.	box	measure	(8x5pts=40)
b	repeat sign	double bar line	_
c	double bar line	repeat sign	_
d.	slur	tie	_
e. 9:	treble clef	bass clef	_
f. 4	speed signature	time signature	_
g	staff	double bar	_
h	bar line	double bar line	
What does p mean? Circle the	correct answer.	Loud Soft	(4)

	CSMT	A Achievement Day	Terms&Signs Prep	Practice 2 Bass Clef	Page 2 of 2
3.	Circle	the correct names.			(7x4pts=28)
	a.	f	forte	piano	
	b.	0.	dotted quarter note	dotted half note	
	c.	p	forte	piano	
	d.		quarter note	half note	
	e.	0	whole note	half note	
	f.		quarter note	half note	
	g.	\$	quarter rest	quarter note	
4.	Name	these notes.			(4x5pts=20)
	9	• 0	0 0	O	
5.	Fill in	the blank. The staff ha	as lines and _	spaces.	(2x4pts=8)

CSMTA Achievement Day Name :			Teacher code:		
Terms&Signs Level 1	Practice 2	Bass Clef	Page 1 of 2	Score : _	100

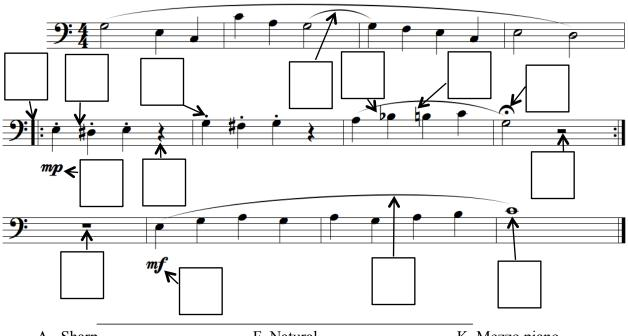
1. Circle one answer in each parenthesis.

(2x4pts=8)

A half step is a distance from one key to the (<u>nearest farthest</u>) key on the keyboard.

A whole step is (<u>two three</u>) half steps.

- 2. Write mf f p mp in the order of softest to loudest. (4x3pts=12)
- 3. Write the correct letter to match the correct name to the symbol. (14x4pts=56)



- A. Sharp F. Natural K. Mezzo piano
- B. Fermata G. Quarter rest L. Whole rest
- C. Tie H. Mezzo forte M. Flat
- D. Repeat sign I. Slur N. Staccato
- E. Whole note J. Half rest

CSMTA Achievement Day Terms&Signs Level 1 Practice 2 Bass Clef Page 2 of 2

4. N	fatch the meanings to the symbols.		(6x4pts=24)
	a pause, or hold	A. •	
	lower a half step	В.	
	play detached	C.	
	raise a half step	D.	
	play smoothly connected	Е. #	
	moderately loud	F. <i>mf</i>	

	CSMTA Achievement Day	Name :	Teacher code:	
	Terms&Signs Level 2	Practice 2 Bass Clef	Page 1 of 2 Score:	0
1.	For each sign and symbol, ch	noose the correct name from below.	(8x3pts	=24)
	a. •	d. 9	g. ff	
	_{b.} pp	e. > or ^	h. 💆	
		f. <i>rit</i>		
	A. eighth rest	D. pianissimo	G. tenuto	
	B. crescendo	E. fortissimo	H. ritardando	
	C. eighth note	F. accent		
2.	Which of the two tempo mar	kings below is faster? Circle one.		(2)
	Allegro	Andante		
3.	Draw a bass clef.			(2)

CSMTA Achievement Day Terms&Signs Level 2 Practice 2 Bass Clef Page 2 of 2

4.	Match	the	terms	with	the	definitions	or s	vmbol

(10x4pts=40)

interval

A. they indicate the volume of music

Allegro

B. a musical sentence

Andante

C. a walking speed

_____ phrase

D. **^**

_____ staccato

E. speed of music

_____ fermata

F. lively and quickly

_____ tempo

G. # **/**

_____ accidentals

н.

_____legato

I. distance between two notes

_____ dynamic signs

J. play smoothly connected

5. For each sign and symbol, choose the correct meaning from below.

(8x4pts=32)

a. **#**____

d. *rit*. _____

g. _____

_{b.} **pp**__

e. •

h.

c. > or ^

f. **9**

A. half of a quarter note

D. gradually softer

G. gradually louder

B. stress, or play louder

E. very soft

H. half of a quarter rest

C. gradually slow down

F. very loud

	CSMTA Achievement Day Name :	Teacher code:
	Terms&Signs Level 3 Practice 2 Bass Clef	Page 1 of 2 Score:
1.	Match the signs with their names.	(6x4pts=24)
		9:
		1 2
	¢	\mathbf{c}
	A. ledger line B. 1 st and 2 nd ending C. common time D. cut time (Alla breve)	E. triplet F. dotted quarter note
2.	Match the terms with their definitions.	(8x4pts=32)
	A. Gradually softer	8 va
	B. A scale with 5 notes	major scale
	C. A group of accidentals at the beginning of each system	phrase
	D. A scale with a pattern of 'whole-half-whole-whole-	pentascale
	half-whole'	D.C. al Fine
	E. Play one octave higher or lower than written	key signature
	F. A scale with a pattern of 'whole-whole-half-whole-	natural minor scale
	whole-whole-half'	decrescendo
	G. Return to the beginning, and end at <i>Fine</i>	
	H Musical sentence	

CSMTA Achievement Day Terms&Signs Level 3 Practice 2 Bass Clef Page 2 of 2

3. Which chord is the **minor** chord? Circle A or B.

B 3rd = $\begin{cases} 5 \text{th} \\ 3 \text{rd} \end{cases}$ = $\begin{cases} 3 \text{ half steps} \\ 4 \text{ half steps} \end{cases}$

A 3rd - 8 > 4 half steps 3 half steps

4. Match each tempo marking with its description. (A~D 4x4pts=16, order 3 no partial points, total 19) Then write the tempo markings from slowest to fastest on the lines given.

_____ Andante

- A. medium tempo
- _____ Allegretto
- B. walking speed

_____ Moderato

C. at ease, slowly

_____ Adagio

D. more lively than Moderato

5. Circle one correct answer in each parenthesis.

(2x3pts=6)

(3)

Each major key and its relative minor key share the same ($\underline{\text{time}}$ key) signature. The first note of the minor key is the ($\underline{5}^{\text{th}}$) note of the major key.

6. Circle the correct answer.

(4x4pts=16)

a. is equal to (, , ,).

b. C is same as (2, 3, 4).

c. is equal to (2 3 4).

CSMTA Achievement Day Name	e:	Tea	acher code:
Terms&Signs Level 4 Practice	2 Bass Clef	Page 1 of 2	Score :
1. Match each Italian word with its con	rect meaning.		(7x4pts=28)
meno mosso	A. less motion		
dolce	B. little		
simile	C. continue in a	same manner	
ottava (8va)	D. sweetly		
poco	E. return to the o	original tempo	
coda	F. ending		
a tempo	G. play one octa	ve higher or lowe	er than written
9:2 ×2	3	4	
5 6	+ 7	8	
D.S. al Coda	-10 11	*	
3. Match each tempo marking with its	description.		(2x4pts=8)
Andantino	A. a modification of "A	ndante"	
Vivace	B. auick, very lively		

CSMTA Achievement Day Terms&Signs Level 4 Practice 2 Bass Clef Page 2 of 2

	Adagio Vivace Allegro Moderato	
6.	Write the following tempo markings in the order of slowest to fastest.	(4x4pts=16)
	C. four of these equal one	
	c. Sixteenth note A. four of these equal one B. an ornament note that he	-
	b. Grace note Meaning choices	
	a. Sixteenth rest	
	symbol meaning <u>Symbol choices</u>	
5.	Draw the symbol and choose the meaning.	(6x4pts=24)
	E. Restatement of a melody in different voices	key signature
	D. To play a composition in a different key	transpose
	C. A group of accidentals at the beginning of each system	compose
	B. To write a new piece	imitation
	A. Two part form (A-B)	binary

of 2 Score :
(11x4pts=
(5x4pts=


	CSWITA Achievement Day	Termisæsigns Level 3 Flactice 2 Bass Cl	<u>Page 2 01 2</u>
4.	Match the following terms w	ith definitions.	(3x5pts=15)
	improvise	A. each voice imitates the first voi	ce
	ternary	B. making up pieces as you play	
	canon	C. A-B-A form (three part form)	
5.	Choose the definition for ea	ch temno marking	(3x4pts=12)
	A. quick, very lively	Largo	(3/11/10 12)
	B. very fast, rapid	Presto	
	C. very broad and slow	Vivace	
6.	What is the name of a form is	1 two parts (A-B)?	(5)

	CSMTA Achievement Day	Name:		T	eacher code:	
	Terms&Signs Level 6 P	Practice 2	Bass Clef	Page 1 of	2 Score :	
1.	Which musical example has t	he <u>syncop</u>	ation? Circle A	or B.	(4)	١
	A.		Mi	nuet, WoO10, No.2 by I	Ludwig van Beethoven	
	9: # 3	2 ·	••••		•	
	B.	Allegro cor	n brio from Symphor	ny No.25, K183 by Wolf	gang Amadeus Mozart	
	7	717		/		
2.	Match the meanings of the fo	llowing w	ords.		(8x4pts=32)	
	con moto	A	follows, continu	ue immediately		
	subito	В	played in a secr	etive, mysterious wa	ay	
	sempre	C	with vivacity			
	con brio	D	. sudden emphas	is, special stress		
	misterioso	E.	with motion			
	<i>sfz</i> (sforzando)	F.	always			
	con spirito	G	. suddenly			
	segue	Н	with spirit, spir	ritedly		
3.	Choose the correct description	n for each	tempo marking.		(4x4pts=16)	
	a. Larghetto		A. slow, se	rious, solemn		
	b. Grave		B. very fas	t, rapid		
	c. Presto		C. a very s	low tempo		
	d. Lento		D. slightly	faster than largo		

CSMTA	Achievement Day	Terms&Signs	Level 6	Practice 2	Bass Clef	Page 2 of 2
COIVITI	1 tome venient Day	I CI III SCONE II S	LCVCIO	1 Tactice 2	Dass Cici	1 agc 2 01 2


4. Write this melody one octave lower. The first note is given.

(2x3pts each m.=6)



5. Write the missing names and Roman numerals.

(7x3pts=21)



- 6. What is the structure of a rondo form? Choose one answer. _____ (4)
 - a. A-B-A-C-A-B-A
- b. A-A-B-B
- c. A-B-A
- d. A-B-C-A-B-C

7. Circle one correct answer in each parenthesis.

(2x4pts=8)

Each major key and its parallel minor key share the same

(<u>tonic</u> <u>key signature</u>). They have the (<u>same</u> <u>different</u>) key signature.

8. Choose the names for each symbol.

(3x3pts=9)



Choices: A. trill

B. glissando

CSMTA Achie	evement Day	Name	:		Tead	cher code:
Terms&Signs	Level 7 I	Practice 2	Bass Clef		Page 1 of 2	Score :
Identify the fol Choose from: <u>I</u> Write the name	najor scale on the blan	, <u>minor s</u> c.	scale, whole t		chromatic so	(2x3pts=6
O 11			o #o • #e	-		
Write the name Write the Roma			_	ree (tonic, do	ominant, etc.).	(12x3pts=36
78	8	0				
	<u>ii°</u>					<u>vii°</u>
Match the mea	nings of the	following	Italian words.			(7x3pts=2
te	mpo primo		A. anim	nated, with sp	oirit	
mo	olto		B. plays	fully, in a jok	ting manner	
ral	lentando		C. mucl	n, very		
can	ntando		D. heav	y, ponderous	3	
scl	nerzando		E. singi	ng, smooth a	and flowing	
pe	sante		F. return	n to the begin	nning tempo	
an	imato		G grow	ving slower a	nd slower	

Page 2 of 2

CSMTA Achievement Day Terms&Signs Level 7 Practice 2 Bass Clef

4.	For the symbol below, circle the correct way of playing, A or B.	(4)
	9: # 3 B. 9: # 3 B.	0
5.	Are these sets of notes enharmonically the same or not? Circle YES or NO for each set.	ots=12)
	C sharp / D flat F sharp / G flat B flat / B sharp	
	YES NO YES NO YES NO	
6.	Choose the correct symbols for each term. (3x:	3pts=9)
	Turn	
7.	Write a " <u>d natural minor scale</u> ," ascending only. (scale 3, pattern 3, Write the whole and half step pattern of the natural minor scale.	total 6)
	9 :	
	Pattern	
8.	How do you change a "natural minor scale" to a "harmonic minor scale"?	(3)
9.	Change the " <u>d natural minor scale</u> " you drew in question 7 above to a " <u>d harmonic m scale</u> ." Use whole notes.	inor (3)
		(3)
	-6):	

	<u>CSMTA Achievement Day</u> Name :			Tead	cher code:	
	Terms&Signs Level 8 Practice 2 Bass C	<u>lef</u>	<u>P</u>	age 1 of 2	Score : _	100
1.	Choose the correct description for each type o	f triad.			(4x	4pts=16)
	minor triad(m) diminished triad(°) augmented triad(+) B. similar to half step C. similar to step	a major t	erfect 5 th from riad, except the riad, except the perfect 5 th from	he 5 th note he 5 th is lov		
2.	Which of these two musical examples contains	s a "seque	ence"? Circle	e A or B.		(3)
	A. 9: ## 3 B.					
3.	Write the missing Roman numerals.				(8x	3pts=24)
	9 8 8	8	8	8	8	
	I ii	IV		vi		_
	9:8 8 8		#8	8	#8	
	ii°		V			
4.	What are the three types of minor scales?				(3	x3pts=9)

	<u>CSMT</u>	A Achie	vement Day	<u>Terms</u>	s&Signs	Level 8	Practice 2	Bass Clef	Page 2 of 2
5.	Write a	" <u>b mel</u>	odic minor	scale,"	ascendin	g and desc	ending. Use	whole notes.	(4)
6.	Circle t	he correc	ct answers wi	ithin the	parenthe	sis to com	nlete the sent	ences.	(4)
٠.					•	•	•		natural minor
					_		• •) notes by o	
			, and lower the		-	_		-	не нап жер
	when as	echang	, und lower th	nose no	es by one	лип жер	When desecti	u	
7.	What is	the valu	e of the follo	owing tri	iplets? Ch	oose the a	nswers.		(2x4pts=8)
		3		S	1				(1 /
	a					ansv	wer choices		
			- 3	-		A.	these three r	otes equal or	ne half note
	b		3			В.	these three n	otes equal on	ne whole note
	-6		<u> </u>					1	
8.	Match t	he mean	ings of the fo	ollowing	g Italian w	ords.			(8x4pts=32)
	-		brilliante		A. light,	airy			
	-		smorzando		B. brillia	nt, showy			
	-		semplice		C. with e	expression	, expressively	ý	
	-		grazioso		D. dying	away			
	-		leggiero		E. with s	special emp	phasis		
	-		espressivo		F. simply	y			
			sostenuto		G. grace:	fully, elega	antly		
			rinforzando		H. sustai	ned, prolo	nged		

	CSMTA Achievement Day Name	:	Tea	cher code:
	Terms&Signs Level 9 Practice 2	Bass Clef	Page 1 of 3	Score :
1.	Match the meanings of the following	g Italian words.		(9x3pts=27)
	morendo	A. but		
	attacca	B. in an energetic manner,	with energy	
	senza	C. without		
	energico	D. begin the next section w	vithout pause	
	non troppo	E. "robbed," elasticity of p	oulse	
	rubato	F. dying away		
	legatissimo	G. forcefully, with force		
	<i>fz</i> (forzando)	H. not too much		
	ma	I. very smoothly and even	ly	
	Define "diatonic scale." Which scale is a diatonic scale? Circ			(4)
	A. (0 0 0 0 0	o e e o	o do C) #0 0
	B. #0 #0	o #o #o	♯o ⊆	D
4.	Below is a C major scale with triads	in each scale degree. Circle	all the primary	y chords. (4)
	9: 0	8 8	8	8
	8 8	Α		•

CSMTA Achievement Day Terms&Signs Level 9 Practice 2 Bass Clef Page 2 of 3

5. Write <u>three</u> names of <u>meter type</u> in the boxes marked with ◊. Write <u>two</u> names of <u>beat type</u> in the boxes marked with ▶. Choose the words from below.


(11x3pts=33)

And fill in the boxes A~F with the names that describe the combination of beat type and meter type.

Word choices: triple, simple, compound, duple, quadruple

		Meter	
Beat	2 beats per measure ◊	3 beats per measure ◊	4 beats per measure ◊
divisible into 2 equal parts	A	В	С
divisible into 3 equal parts	D	E	F

6. Identify the beat and meter types of the song below.
Use the letters A~F in the boxes in question 1 above to answer.



	CSMTA	Achieveme	nt Day	Terms&Signs	Level 9	Practice 2	Bass Clet	Page 3 of 3
7.	Match th	ne following name	signs wit	th their names ar	nd definition			(4x3pts=12)
	bb				a. de	ouble flat		
	X				b. d	ouble sharp		
				<u>(</u>	lefinition c	<u>hoices</u>		
					c. R	aise a note b	y one whole	step
					d. L	ower a note	by one whole	estep
8.	Give an	enharmonic :	spelling:	for the following	g notes.	х о		(3x4pts=12)
		×	T					
		Ex.	Е					

CSMTA Achievement Day	Name :	Tea	cher code:
Terms&Signs Level 10 Pract	etice 2 Bass Clef	Page 1 of 2	Score :
Match the meanings of the follo	wing Italian words.		(10x3pts=30)
risoluto	A. playfully, merrily		
agitato	B. growing slower		
volante	C. with fire, passionate	ly	
L'istesso	D. agitated, excited		
ben (or bene)	E. the same		
tranquillo	F. in a resolute, decided	l style	
con fuoco	G. flying, light, swift		
allargando	H. tranquilly, calmly, q	uietly	
giocoso	I. well, good		
stringendo	J. hastening, accelerating	ng rapidly with a c	crescendo
What are the names of three par first section	middle section		(3x3pts=9) section
Match each type of seventh cho	rd to its definition.		(5x4pts=20)
Minor 7 th (m7)	A. minor triad +	minor 7 th	
Diminished 7 th (°7)	B. diminished tr	riad + diminished	7 th
Major 7 th (M7)	C. major triad +	major 7 th	
Half-diminished 7 th (°7)	D. major triad +	minor 7 th	
Major-minor 7 th (Mm7)	E. diminished tr	riad + minor 7 th	
Define "cadence."			(4)

CSMTA Achievement Day Terms&Signs Level 10 Practice 2 Bass Clef Page 2 of 2 5. Choose the correct answers. (4x4pts=16)A. It sounds like an ending. $V \rightarrow I$ **Authentic Cadence** Half cadence B. It sounds unexpected. V→anything except I. vi is most common. Deceptive cadence Plagal cadence C. It sounds like music is still continuing. $I \rightarrow V$ D. It sounds like an ending. IV→I (Amen cadence) 6. Write the name for each modal scale. (7x3pts=21) \mathbf{O} O O 0 O 0 O 0 O 0 0 Θ O 0 \mathbf{o} 0 0 O 0 O 0 O \mathbf{O} 0 O O 0 O O O 0

Terms&Signs Level 11 Practice 2 Bass Clef Page 1 of 3 Score: 1. What does "counterpoint" ("contrapuntal") mean? 2. Which music example has more counterpoint? Circle A or B. A. Allegro from Sonanta, KV545 by Wolfgang Amadeus Mozart B. Two Part Invention No.9, BWV780 by Johann Sebastian Bach	
2. Which music example has more counterpoint? Circle A or B. A. Allegro from Sonanta, KV545 by Wolfgang Amadeus Mozart	100
A. Allegro from Sonanta, KV545 by Wolfgang Amadeus Mozart	(3)
9: c	(3)
B. Two Part Invention No.9, BWV780 by Johann Sebastian Bach	
B. Two Part Invention No.9, BWV780 by Johann Sebastian Bach	
9: 5,5	
3. Define "modulation."	(3)

CSMTA Achievement Day Terms&Signs Level 11 Practice 2 Bass Clef Page 2 of 3 4. Write the figured bass symbols for the C major 7th chords and its inversions. (4x3pts=12)3rd inversion 1st inversion 2nd inversion root 5. For each symbol, circle the correct way of playing, A or B. (2x3pts=6)6. Do the following statements describe "modulation" or not? Circle YES or NO. (3x3pts=9)a. The first movement of a symphony is in C major. The second movement is in F major.-----YES NO b. The first section of a sonata starts in D major, and ends in A major. YES NO c. In the piece in ternary form, A section is in C major, and B section is in c minor. YES NO 7. Explain "monophony" and "polyphony." (3)

	CSMTA Achievement Day	Terms&Signs	Level 11	Practice 2	Bass Clef	Page 3 of 3
3.	Match the meanings of the fo	ollowing words.				(9x4pts=36)
	tanto		A. very little	2		
	marziale		B. as much			
	il tema	•	C. exact, co	rrect tempo		
	perdendosi	1	D. dying aw	ay		
	comodo	·	E. march-lik	æ		
	assai		F. the theme	;		
	tempo giusto	(G. largely, b	oroadly		
	largamente		H. very			
	pochissimo		I. comfortal	ole		
).	Fill in the blanks. The major-minor 7 th chord The cadence with the progree "Giocoso" means The modal scale played 'F-Comparison of the company of the	ssion of "I→V" i	is called a _		cadence.	(4x4pts=16)
10.	Define "non-chord tone."					(3)
11.	What is the term when notes staccato marks? How is it played?	have a slur ANI)): †	\$	(2x3pts=6)

<u>CSM</u>	TA Achie	vement Day	y Name :		Tea	cher code:
<u>Tern</u>	ıs&Signs	Level 12	Practice 2	Bass Clef	<u>Page 1 of 2</u>	Score :
For tl	ne followin	g French w	ords, select th	he correct definition	and write the lette	er on the line. (6x4pts=24)
	peu a p	eu		A. and		(0.11) 21
	et			B. very		
	mouve	ement (or A	u Mouvt)	C. back to the o	original tempo (a te	empo)
	très			D. little by little	2	
	dans			E. without		
	sans			F. with		
Write	e the invers	ion symbol				(3x4pts=12)
Write	e the invers	sion symbol		0		
Write	e the invers	8	8	0		, ,
9	E x.	7	8	0	8	r on the line.
For the	E x.	7	ords, select th	80	8	
For the	Ex.	7 g Italian wo	ords, select the	ne correct definition	8	r on the line.
For the	Ex.	7 g Italian wo	ords, select the A. B.	ne correct definition as if, nearly	8	r on the line.

4. Circle A or B for the correct way of playing the mordent below.



CSMTA Achievement Day Terms&Signs Level 12 Practice 2 Bass Clef Page 2 of 2 5. Select the correct definition for each type of modulation and write the letter on the line. (3x4pts=12)_____ Direct modulation Monophonic modulation Common chord modulation A. A phrase ends in one key, and the next phrase starts in a different key. B. A chord that is common to both keys is used. C. A single line is used to connect the end of one key to the beginning of another. 6. What do the following German words mean? (2x4pts=8)Dur _____ Moll ____ 7. For each non-chord tone, select the correct definition and write the letter on the line. (4x3pts=12) _____ neighboring tone suspension appoggiatura passing tone A. A tone that is approached by step and left by a step in opposite direction. B. A chord tone that is suspended to the next chord, then goes down by a step. C. A tone that is approached by step and left by a step in the same direction. D. A tone that is approached by a leap and left by a step. 8. Are the following sentences true or false? Circle one. (3x4pts=12)

a. If the piece starts in G major and ends in e minor, a modulation has occurred. True False

True False

True False

b. "Largamente" means "growing slower."

c. Polyphony means single line without accompaniment.