<u>CS</u>	MTA Achie	evement D	<u>ay</u> Name	e:		Teach	er code:
<u>Ter</u>	rms&Signs	Prep	Practice 1	Treble Clef	Page	<u>e 1 of 2</u> S	Score :
1. Cir	cle the corre	ect names.					(7x4pts=28)
	a. O		whol	e note	half note		
	b. *		quart	er rest	quarter no	ote	
	c. p		forte		piano		
	d		quart	er note	half note		
	e. f		forte		piano		
	f. d		quart	er note	half note		
	g. 6 .		dotte	d quarter note	dotted hal	f note	
2. Wh	nat does f	mean? C	ircle the co	rrect answer.	Loud	Soft	(4)
3. Naı	me these no	tes.					(4x5pts=20)
7							
7	O		•	O	О		
•			•				

	CSMTA Achievement Day	Terms&Signs Prep Practice	<u>Treble Clef</u> <u>Page 2 of 2</u>
4.	Fill in the blank. The staff has	slines andsp	(2x4pts=8)
5.	Circle the correct answer.		(8x5pts=40)
	4 a. 4	speed signature ti	me signature
	b.	box	measure
	c	double bar line	repeat sign
	d.	slur	tie
	е.	treble clef	bass clef
	f	repeat sign	double bar line
	g.	staff	double bar
	h	har line	double bar line

	CSMTA Achievement Day Name :	Teacher code:
	Terms&Signs Level 1 Practice 1 Treble Clef	Page 1 of 2 Score:
1.	Write the correct letter to match the correct name to the symbol	
	A. Slur B. Whole rest C. Tie D. Repeat sign F. Natural G. Quarter rest H. Mezzo forte I. Sharp	K. Staccato L. Fermata M. Flat N. Mezzo piano
	E. Quarter note J. Half rest	N. Mezzo piano
2.	Match the meanings to the symbols. play detached A lower a half step B moderately loud C raise a half step D play smoothly connected E.	(6x4pts=24)
	a pause, or hold F. mf	

	CSMTA Achievement Day Terms&Signs Level 1 Practice 1 Treble Cler	Page 2 of 2
3.	Circle one answer in each parenthesis.	(2x4pts=8)
	A half step is a distance from one key to the (<u>nearest farthest</u>) key on the keybo	oard.
	A whole step is (<u>two three</u>) half steps.	
4.	Write f mp p mf in the order of softest to loudest.	(4x3pts=12)

	CSMTA Achievement Day Name:				Teacher code:		
	Terms&Signs	Level 2	Practice 1	Treble Clef	<u>Page 1 of 2</u>	Score :	
1.	Which of the tw	o tempo m	arkings belov	w is faster? Circle on	e.	(2)	
	E	Andante	A	llegro			
2.	Match the terms	s with the d	efinitions or	symbols.		(10x4pts=40)	
		phrase		A. a walking sp	peed		
		Allegro		B. a musical ser	ntence		
		Andante		C. distance bety	ween two notes		
		accidenta	ls	D. ^			
		staccato		E. speed of mus	sic		
		dynamic	signs	F. lively and qu	ickly		
		tempo		G. #			
		interval		H. they indicate	e the volume of m	asic	
		legato		I.			
		fermata		J. play smooth	ly connected		
3.	Draw a treble c	lef.				(2)	

CSMTA Achievement Day Terms&Signs Level 2 Practice 1 Treble Clef Page 2 of 2

4	For each	•	1	1 1	1	/1	4		C	1 1	
4	HOT ASCH	cion a	nd cv	mh∩l	Change	the	COTTECT	name	trom	hela	αx
т.	I OI Cacii	SIZII a	mu sy	111001,	CHOOSE	uic	COLLECT	mamic	пош	UCI	OV.

(8x4pts=32)

- A. eighth rest
- D. pianissimo
- G. tenuto

- B. crescendo
- E. fortissimo
- H. ritardando

C. accent

- F. diminuendo
- 5. For each sign and symbol, choose the correct meaning from below.








- A. half of a quarter note
- D. gradually softer
- G. gradually louder

- B. stress, or play louder
- E. half of a quarter rest
- H. hold for full value

- C. gradually slow down
- F. very loud

	CSMTA Achievement Day Name :	Teacher code:
	Terms&Signs Level 3 Practice 1 Treble Clef Pa	ge 1 of 2 Score :
1.	Circle the correct answer. a. is equal to (2, 3, 4). b. is same as (2, 4, 4). c. is equal to (2, 3, 4). d. is same as (2, 4, 4).	(4x4pts=16)
2.	Match the terms with their definitions.	(8x4pts=32)
	A. A group of accidentals at the beginning of each system B. A scale with a pattern of 'whole-half-whole-whole-half-whole-whole' C. A scale with 5 notes D. Return to the beginning, and end at <i>Fine</i> E. Gradually softer F. Musical sentence G. Play one octave higher or lower than written H. A scale with a pattern of 'whole-whole-half-whole-whole-half'	phrase pentascale D.C. al Fine natural minor scale key signature decrescendo major scale 8 va
3.	Circle one correct answer in each parenthesis.	(2x3pts=6)
	Each major key and its relative minor key share the same (<u>time key</u>) signature. The first note of the minor key is t the major key.	the (5^{th} 6) note of

CSMTA Achievement Day Terms&Signs Level 3 Practice 1 Treble Clef Page 2 of 2













____(

- A. ledger line
- C. common time
- E. triplet

B. upbeat

- D. cut time (Alla breve)
- F. dotted quarter note

(6x4pts=24)

5. Match each tempo marking with its description. (A~D 4x4pts=16, order 3 no partial points, total 19) Then write the tempo markings from slowest to fastest on the lines given.

_____ Moderato

A. more lively than Moderato

_____ Allegretto

B. walking speed

_____ Andante

C. at ease, slowly

_____ Adagio

D. medium tempo

6. Which chord is the **major** chord? Circle A or B.

(3)

A
$$3rd - 8 > 4 \text{ half steps}$$
root
$$3 \text{ half steps}$$

B
$$3\text{rd} = 8$$
 $> 3 \text{ half steps}$

	CSMTA Achieve	ement Da	<u>y</u> Name:		Tea	acher code:
	Terms&Signs	Level 4	Practice 1	Treble Clef	Page 1 of 2	Score :
1.	Write the measur	e number	rs in the orde	r in which they wou	ld be played in this	piece. (4)
				- %³	4,	
	6 7 f	-	P			
	ِ الله الله الله الله الله الله الله الله	,	<i>b</i>	Ψ ₇	8	D.S. al Coda
	9		10	11	12	
2.	Match each term	with its o	correct meani	ng, by writing the co	orrect letter next to	the term.(5x4pts=20)
	A. A group o	of accider	ntals at the be	eginning of each sys	tem	transpose
	B. To write a	a new pie	ce			imitation
	C. Restateme	ent of a n	nelody in diff	Gerent voices		compose
	D. To play a	composi	tion in a diffe	erent key		binary
	E. Two part	form (A-	B)			key signature
3.	Match each temp	o markin	g with its des	scription.		(2x4pts=8)
	Andanti	no	A	. quick, very lively		
	Vivace		В	a modification of '	'Andante"	

Page 2 of 2

CSMTA Achievement Day Terms&Signs Level 4 Practice 1 Treble Clef

4. Draw the symbol and choose the meaning. (6x4pts=24)Symbol choices symbol meaning a. Sixteenth note Meaning choices b. Sixteenth rest c. Grace note A. four of these equal one guarter note B. an ornament note that has little time value C. four of these equal one quarter rest 5. Match each Italian word with its correct meaning. (7x4pts=28)____a tempo A. return to the original tempo ____ dolce B. little ____simile C. less motion ____ ottava (8va) D. sweetly meno mosso E. continue in a same manner ____coda F. play one octave higher or lower than written G. ending poco 6. Write the following tempo markings in the order of slowest to fastest. (4x4pts=16)Allegro Vivace Moderato Adagio

CSMTA Achievement D	_ Teacher c	Teacher code:			
Terms&Signs Level 5	Practice 1	Treble Clef	<u>Page</u>	1 of 2 Scor	re:
Write the following temporary	o markings in	the order of slow	vest to fastest.		(5x4pts=20
Allegro	Presto	Andante	Vivace	Largo	
slowest ←					astest
Match the following term	s with definiti	ons.			(3x5pts=15
ternary	A	. A-B-A form (th	ree part form)		
improvise	В	making up piece	es as you play		
canon	C	each voice imita	ates the first voice	ce	
Choose the definition for	0 0	o o o o o o o o o o o o o o o o o o o	0	0	(3x4pts=12
A. very fast, rapid		V	vivace		
B. quick, very lively		P	resto		
C. very broad and slo) W	I	argo		
What is the name of a for	m in two parts	(A-B)?			(5

CSMTA Achievement Day Terms&Signs Level 5 Practice 1 Treble Clef Page 2 of 2

6.

Match the meanings of the following Italian words. (11x4pts=4				
	. e	A. a		
	con	B. marked, stressed		
	poco a poco	C. and		
	fp (forte piano)	D. lively		
	marcato	E. loud followed by soft		
	accelerando	F. majestic, stately		
	un	G. little by little		
	cantabile	H. with		
	vivo	I. more		
	maestoso	J. gradually faster		
	più	K. in a singing manner		

CSMTA Achievement Day Na	ime :	Teacher code:		
Terms&Signs Level 6 Pract	ice 1 Treble Clef	Page 1 of 2	Score :	
. Write this melody one octave high	her. The first note is given	3	(2x3pts each m.=6)	
6 4 .				
•				
•	I			
. Match the meanings of the follow	ing words.		(8x4pts=32)	
con brio	A. always			
subito	B. suddenly			
sempre	C. with vivacity			
segue	D. sudden emphasis, s	pecial stress		
con moto	E. with motion			
<i>sfz</i> (sforzando)	F. follows, continue in	nmediately		
con spirito	G. played in a secretiv	e, mysterious way		
misterioso	H. with spirit, spirited	lly		
. Write the missing names and Ron	nan numerals.		(7x3pts=21)	
		. 10	<u> </u>	
6 8 8	8 8	8	8	
98 8	1	1	'	
tonic	sub mediant dominant _	sub media	ınt	
		vi	vii°	

	CSMTA Achievement Day Terms&Signs Level 6 Practice 1 Treble Clef Page 2 of 2
4.	What is the structure of a rondo form? Choose one answer (4)
	a. A-B-A b. A-A-B-B c. A-B-A-C-A-B-A d. A-B-C-A-B-C
5.	Choose the correct description for each tempo marking. (4x4pts=16)
	a. Presto A. a very slow tempo
	b. Grave B. very fast, rapid
	c. Lento C. slow, serious, solemn
	d. Larghetto D. slightly faster than largo
6.	Choose the names for each symbol. (3x3pts=9)
	<u>Choices</u> : A. glissando B. trill
7.	Which musical example has the <u>syncopation</u> ? Circle A or B. (4)
	A. No.19 from First Term At The Piano by Béla Bartók
	B. Eine Kleine Nachtmusik, K525 by Wolfgang Amadeus Mozart
8.	Circle one correct answer in each parenthesis. (2x4pts=8)
	Each major key and its parallel minor key share the same
	(tonic key signature). They have the (same different) key signature.

	CSMTA Achie	vement Day	Name	:			Teac	her code	:
	Terms&Signs	Level 7 P	ractice 1	Treble (<u>Clef</u>		Page 1 of 2	Score:	100
1.	Identify the foll Choose from: <u>n</u> Write the name	najor scale,	minor s	cale, wh	ole ton	ie scale,	chromatic so		(2x3pts=6)
		‡0 0 O	‡0 •	0 0	-0	0			
	• •	0	# 0	‡o ‡	O				
2.	Write the name Write the Roma				degree	(tonic, do	ominant, etc.).	(12	x3pts=36)
				0		#8	8	#8	
	8	8	- 8 			- 10			
		<u>ii°</u>							<u>vii°</u>
3.	Match the mear	nings of the f	ollowing	Italian wo	rds.			(7	'x3pts=21)
	ral	lentando		A.	in the s	tyle of a r	narch		
	alla	n marcia		B.	playfull	ly, in a jol	king manner		
	ani	mato		C.	return to	o the begi	nning tempo		
	car	itando		D.	heavy,	ponderou	S		
	sch	erzando		E.	singing,	, smooth a	and flowing		
	ten	npo primo		F.	animate	ed, with sp	oirit		
	pes	ante		G.	growing	g slower a	and slower		

Page 2 of 2

CSMTA Achievement Day Terms&Signs Level 7 Practice 1 Treble Clef

4.	For the symbol below, circle the correct way of playing, A or B. A. B.	(4)
5.	Are these sets of notes enharmonically the same or not? Circle YES or NO for each set.	(3x4pts=12)
	C sharp / C flat A sharp / A flat	E flat / D sharp
	YES NO YES NO	YES NO
6.	. Choose the correct symbols for each term.	(3x3pts=9)
	Appoggiatura Turn 32 nd n a. b. c c.	note
7.	Write a "e natural minor scale," ascending only. Write the whole and half step pattern of the natural minor scale. Pattern	(scale 3, pattern 3, total 6)
8.	How do you change a " <u>natural minor scale</u> " to a " <u>harmonic min</u>	nor scale"? (3)
9.	Change the " <u>e natural minor scale</u> " you drew in question 7 above scale." Use whole notes.	e to a " <u>e harmonic minor</u> (3)

	CSMTA Achievement Day Name :	Teacher code:
	Terms&Signs Level 8 Practice 1 Treble Clef	Page 1 of 2 Score :
1.	What are the three types of minor scales?	(3x3pts=9)
2.	Write a "g melodic minor scale," ascending and	
3.	Which of these two musical examples contains a "se A. Anda	equence"? Circle A or B. (3) ante from Sonata, Hob XVI:19 by Joseph Haydn
	B. Con	tredanse, K.15e by Wolfgang Amadeus Mozart
4.	Write the missing Roman numerals. I iii	(8x3pts=24)
	<u>i</u> <u>iv</u>	#8 8 #8

CSMTA Achievement Day Terms&Signs Level 8 Practice 1 Treble Clef Page 2 of 2 5. Circle the correct answers within the parenthesis to complete the sentences. **(4)** A melodic minor scale has an ascending and a descending portion. To make a natural minor scale into a melodic minor, raise the ([3rd and 4th], [6th and 7th]) notes by one half step when ascending, and lower those notes by one half step when descending. 6. Match the meanings of the following Italian words. (8x4pts=32)A. sustained, prolonged espressivo leggiero B. with special emphasis semplice C. simply rinforzando D. dying away grazioso E. brilliant, showy F. with expression, expressively brilliante G. light, airy sostenuto H. gracefully, elegantly smorzando 7. What is the value of the following triplets? Choose the answers. (2x4pts=8)answer choices A. these three notes equal one whole note B. these three notes equal one half note 8. Choose the correct description for each type of triad. (4x4pts=16)A. a major 3rd and a perfect 5th from the root diminished triad(°) B. a minor 3rd and a perfect 5th from the root minor triad(m) C. similar to a minor triad, except the 5th is lowered by a half major triad(M)

half step

D. similar to a major triad, except the 5th note is raised by a

augmented triad(+)

CSMTA Achie	vement D	ay Name:		Tea	cher code:	
Terms&Signs	Level 9	Practice 1	Treble Clef	Page 1 of 3	Score : _	
						100

1. Write <u>three</u> names of <u>meter type</u> in the boxes marked with ◊. Write two names of beat type in the boxes marked with ▶.

(11x3pts=33)

Choose the words from below.


And fill in the boxes $A \sim F$ with the names that describe the combination of beat type and meter type.

Word choices: triple, simple, compound, duple, quadruple

	Meter				
	2 beats per measure	3 beats per measure	4 beats per measure		
Beat	·	·	·		
divisible into 2 equal parts	A	В	С		
divisible into 3 equal parts	D	E	F		

2. Identify the beat and meter types of the song below.

Use the letters A~F in the boxes in question 1 above to answer.



Answer : ____

CSMTA Achievement Day Terms&Signs Level 9 Practice 1 Treble Clef Page 2 of 3 3. Define "diatonic scale." (4) 4. Which scale is a diatonic scale? Circle A or B. (4) 0 5. Match the following signs with their names and definitions. (4x3pts=12)name definition name choices b a. double sharp b. double flat definition choices c. Lower a note by one whole step d. Raise a note by one whole step 6. Give an enharmonic spelling for the following notes. (3x4pts=12)Ex. B 7. Below is a A major scale with triads in each scale degree. Circle all the primary chords. (4)

CSMTA Achievement Day Terms&Signs Level 9 Practice 1 Treble Clef Page 3 of 3 8. Match the meanings of the following Italian words. (9x3pts=27)A. growing softer and slower, decreasing ____ non troppo _____ attacca B. in an energetic manner, with energy rubato C. without _____energico D. begin the next section without pause *fz* (forzando) E. "robbed," elasticity of pulse F. but senza senza _____legatissimo G. forcefully, with force ____calando H. not too much I. very smoothly and evenly ____ ma

	CSMTA Achie	evement Da	<u>y</u> Name:				Tead	cher code	:
	Terms&Signs	Level 10	Practice 1	Treble Cle	<u>ef</u>	<u>Pa</u>	ge 1 of 2	Score:	100
1.	Choose the corr	rect answer	S.					(4	4x4pts=16)
	Plagal c	adence	A	A. It sounds	like an en	ding. IV-	→I (Amer	cadence)
	Authenti	c Cadence	E	3. It sounds	unexpecte	ed. V→ang	ything ex	cept I.	
	Deceptiv	e cadence		vi is most	t common				
	Half cad	ence	C	C. It sounds	like music	e is still co	ontinuing	I→V	
			Γ). It sounds	like an en	ding. V→	·I		
2.	Write the name	for each m	odal scale.					(*	7x3pts=21)
		<u> </u>	0	0	О	0	О	- - -	
) 0						-	
								-	
		0	O	0	0	0	0	• •	
	• • • • • • • • • • • • • • • • • • •								
		, 0	0	0	0	0	0	- - -	
	•	,						- 	
			0	•	0	0	0	<u>-</u>	
) 0						-	
		ς σ	0	O	0	0	0	- - -	
	O) O							
		<u> </u>	0	0		0	θ	- -	
								<u>-</u>	
					0	0	Ω		
	60	, 0	O					- - -	
								_	

CSMTA Achievement Day Terms&Signs Level 10 Practice 1 Treble Clef Page 2 of 2 3. What are the names of three parts or sections of a Sonata-Allegro form? (3x3pts=9)middle section first section last section 4. Define "cadence." (4) 5. Match the meanings of the following Italian words. (10x3pts=30)ben (or bene) A. agitated, excited agitato B. growing slower allargando C. with fire, passionately ____ risoluto D. playfully, merrily tranquillo E. well, good ____ L'istesso F. in a resolute, decided style stringendo G. flying, light, swift volante H. tranquilly, calmly, quietly giocoso I. the same con fuoco J. hastening, accelerating rapidly with a crescendo 6. Match each type of seventh chord to its definition. (5x4pts=20)Half-diminished 7th (°7) A. minor triad + minor 7th Major-minor 7th (Mm7) B. diminished triad + minor 7th Minor 7th (m7) C. major triad + major 7th Major 7th (M7) D. diminished triad + diminished 7th ____ Diminished 7th (°7) E. major triad + minor 7th

	CSMTA Achievement Day Name :		Teacher code:
	<u>Terms&Signs</u> <u>Level 11</u> <u>Practice 1</u> <u>Treble Clef</u>	Page 1 of	Score :
1.	Explain "monophony" and "polyphony."		(3)
2.	For each symbol, circle the correct way of playing, A or B.		(2x3pts=6)
2	A. Define "modulation."	В.	3
3.	Define "modulation."		(3)
4.	Do the following statements describe "modulation" or not? Ci	ircle YES or	NO. (3x3pts=9)
	a. A piece starts in G major and ends in e minor.	YES	NO
	b. The first section of a sonata starts in A major, and ends in E major.	YES	NO
	c. The first movement of a symphony is in F major. The second movement is in B flat major	YES	NO
5.	Define "non-chord tone."		(3)

CSMTA Achievement Day Terms&Signs Level 11 Practice 1 Treble Clef Page 2 of 3 6. Write the figured bass symbols for the G major 7th chords and its inversions. (4x3pts=12)3rd inversion 2nd inversion 1st inversion root 7. Fill in the blanks. (4x4pts=16)The middle section of a Sonata-Allegro form is called ______. The cadence with the progression of " $V \rightarrow I$ " is called a _____ cadence. The major 7th chord is made of a major triad and a 7th. The modal scale played 'E-F-G-A-B-C-D-E' is called . 8. Match the meanings of the following words. (9x4pts=36)largamente A. very ritmico, ritmo B. as much ____il tema C. exact, correct tempo D. in an undertone, with a subdued sound, "half voice" sotto voce marziale E. march-like F. the theme assai tempo giusto G. largely, broadly H. dying away tanto perdendosi I. rhythmically 9. What is the term when notes have a slur AND (2x3pts=6)staccato marks? How is it played? _____


CSMTA Achievement Day Terms&Signs Level 11 Practice 1 Treble Clef Page 3 of 3

10. What does "counterpoint" ("contrapuntal") mean?

(3)

11. Which music example has more counterpoint? Circle A or B.

(3)





	CSMTA Achievement Day Name:			Teacher code:		
	Terms&Signs Level 12 Pract	etice 1	Treble Clef	Page 1 of 2	Score :	
1.	For each non-chord tone, select t	he correc	t definition and write th	e letter on the	line. (4x3pts=12)	
	passing tone		neighboring t	one		
	appoggiatura		suspension			
	A. A tone that is approached	by a leap	and left by a step.			
	B. A chord tone that is suspe	ended to t	he next chord, then goe	es down by a st	ep.	
	C. A tone that is approached	•	-			
	D. A tone that is approached	by step a	and left by a step in opp	osite direction		
2.	For the following Italian words, s	select the	correct definition and v	write the letter	on the line. (4x4pts=16)	
	affettuoso	A. w	ith affection, very expr	essively		
	quasi	B. ar	alternate version			
	ossia	C. as	s if, nearly			
	poi	D. th	en, thereafter			
3.	Circle A or B for the correct way	of playir	ng the mordent below.		(4)	
		A.	3	В.	3	
4.	Write the inversion symbols for t	he 7 th cho	ords below.	0	(3x4pts=12)	
	8		8	68		
	$ \begin{array}{ccc} & & 4 \\ & & 4 \\ & & 2 \end{array} $					

Page 2 of 2

CSMTA Achievement Day Terms&Signs Level 12 Practice 1 Treble Clef

5. For the following French words, select the correct definition and write the letter on the line. (6x4pts=24)peu a peu A. very mouvement (or Au Mouvt) B. slow down (rallentando) Cédez C. back to the original tempo (a tempo) ____très D. little by little E. without ____ dans F. with sans 6. Select the correct definition for each type of modulation and write the letter on the line. (3x4pts=12)Direct modulation Common chord modulation Monophonic modulation A. A chord that is common to both keys is used. B. A phrase ends in one key, and the next phrase starts in a different key. C. A single line is used to connect the end of one key to the beginning of another. 7. What do the following German words mean? (2x4pts=8)Dur _____ Moll _ 8. Are the following sentences true or false? Circle one. (3x4pts=12)a. If a piece starts in C major and ends in F major, a modulation has occurred. True False b. The first section of sonata form is called exposition. True False c. "Tempo giusto" means "exact, correct tempo." True False