
CSMTA Achie	vement	<u>Day</u> Name		Teacher code:		
<u>Terms&amp;Signs</u>	<u>Prep</u>	Practice 1	Bass Clef	<u>Page 1 of 2</u>	Score :	100

1. Circle the correct names.

(7x4pts=28)




- 2. What does f mean? Circle the correct answer. Loud Soft (4)
- 3. Name these notes.

(4x5pts=20)

	CSMTA Achievement Day Ter	ms&Signs Prep Pra	actice 1 Bass Clef	Page 2 of 2
4.	Fill in the blank. The staff has	lines and	_spaces.	(2x4pts=8)
5.	Circle the correct answer.			(8x5pts=40)
	<b>4</b> a. <b>4</b>	speed signature	time signature	
	b.	box	measure	
	c.	double bar line	repeat sign	
	d.	slur	tie	
	e. <b>9:</b>	treble clef	bass clef	
	f.	repeat sign	double bar l	ine
	g.	staff	double bar	
	h.	bar line	double bar l	ine

CSMTA Achievement Day Name : \_\_\_\_\_ Teacher code: Terms&Signs Level 1 Practice 1 Bass Clef Page 1 of 2 1. Write the correct letter to match the correct name to the symbol. (14x4pts=56)  $\mathbf{\hat{}}$ 0 mp< **>** m1 Ð F. Natural K. Staccato A. Slur B. Whole rest G. Quarter rest L. Fermata C. Tie H. Mezzo forte M. Flat D. Repeat sign I. Sharp N. Mezzo piano E. Quarter note J. Half rest

2. Match the meanings to the symbols.



(6x4pts=24)

Copyright © 2014 by Colorado State Music Teachers Association

CSMTA Achievement DayTerms&SignsLevel 1Practice 1Bass ClefPage 2 of 2

3. Circle one answer in each parenthesis. (2x4pts=8)
A half step is a distance from one key to the (<u>nearest farthest</u>) key on the keyboard.
A whole step is (<u>two three</u>) half steps.

4. Write f mp p mf in the order of softest to loudest. (4x3pts=12)

	CSMTA Achiev	vement Day Name		Tead	cher code:	
	<u>Terms&amp;Signs</u>	Level 2 Practice	<u>e 1</u> Ba	ass Clef	Page 1 of 2	Score :
1.	Which of the tw	o tempo markings be	elow is	faster? Circle one.		(2)
	E.	Indante	Alleg	ro		
2.	Match the terms	with the definitions	or sym	bols.		(10x4pts=40)
		phrase		A. a walking speed		
		Allegro		B. a musical sentence	;	
		Andante		C. distance between t	wo notes	
		accidentals		D. 🔨		
		staccato		E. speed of music		
		dynamic signs		F. lively and quickly		
		tempo		G. # 👂 🖣		
		interval		H. they indicate the v	olume of mu	isic
		legato				
		fermata		J. play smoothly con	nected	

3. Draw a bass clef.


(2)

	CSMTA Achievement Day	<u>Terms&amp;Signs</u>	Level 2	Practice 1	Bass Clef	<u>Page 2 of 2</u>
4.	For each sign and symbol, cl	hoose the correct	name from	below.		(8x4pts=32)
	a. 9	d. <i>rit</i>			g	
	ь. <b>рр</b>	e. > <b>or ^</b>			h. 🗕	
	c. <b>II</b>	f. >>>	, ~			
	A. eighth rest	D. pianis	ssimo		6. tenuto	
	B. crescendo	E. fortiss	simo	H	I. ritardando	
	C. accent	F. dimin	uendo			

5. For each sign and symbol, choose the correct meaning from below. (8x3pts=24)

a.	d. <i>rit.</i>	g
b. 9	e. > or ^	h
c. <b>II</b>	f	
A. half of a quarter note	D. gradually softer	G. gradually louder
B. stress, or play louder	E. half of a quarter rest	H. hold for full value
C. gradually slow down	F. very loud	

CSMTA Achievement Day Name :	Teacher code:
Terms&Signs Level 3 Practice 1 Bass Clef	<u>Page 1 of 2</u> Score : 100
1. Circle the correct answer. a. $\bullet$ is equal to $(\begin{array}{c} & & & \\ & & $	(4x4pts=16)
2. Match the terms with their definitions.	(8x4pts=32)
<ul> <li>A. A group of accidentals at the beginning of each system</li> <li>B. A scale with a pattern of 'whole-half-whole-whole-half-whole-whole'</li> <li>C. A scale with 5 notes</li> <li>D. Return to the beginning, and end at <i>Fine</i></li> <li>E. Gradually softer</li> <li>F. Musical sentence</li> <li>G. Play one octave higher or lower than written</li> <li>H. A scale with a pattern of 'whole-whole-half-whole-whole-whole-half'</li> </ul>	<pre>phrase pentascale pentascale D.C. al Fine natural minor scale key signature decrescendo major scale 8 va</pre>
<ol> <li>Circle one correct answer in each parenthesis.</li> <li>Each major key and its relative minor key share the same         <ul> <li>(<u>time key</u>) signature. The first note of the minor key             the major key.</li> </ul> </li> </ol>	(2x3pts=6) y is the ( $5^{\text{th}}$ ) note of



5. Match each tempo marking with its description. (A~D 4x4pts=16, order 3 no partial points, total 19) Then write the tempo markings from slowest to fastest on the lines given.

Moderato	A. more lively than Moderato
Allegretto	B. walking speed
Andante	C. at ease, slowly
Adagio	D. medium tempo

slowest ←-----→ fastest

6. Which chord is the **major** chord? Circle A or B.



(3)

	CSMTA Achievement Day Name :	Teacher code:	
	Terms&Signs Level 4 Practice 1 Bass Clef	<u>Page 1 of 2</u> Score :	
1.	Write the measure numbers in the order in which they would be	played in this piece. (	4)
		4	
		8	
		D.S. al Coda	
		12	
		0	
2.	Match each term with its correct meaning, by writing the correc	t letter next to the term.(5x4pts=2	0)
	A. A group of accidentals at the beginning of each system	transpose	
	B. To write a new piece	imitation	
	C. Restatement of a melody in different voices	compose	

- D. To play a composition in a different key \_\_\_\_\_ binary key signature
- E. Two part form (A-B)
- 3. Match each tempo marking with its description.

(2x4pts=8)

Andantino	A. quick, very lively
Vivace	B. a modification of "Andante"

Moderato

### T&S PRACTICE #1 (BASS CLEF)

	<u>CSM</u>	A Achievement	Day 1	<u>[erms&amp;Signs</u> ]	Level 4	Practice 1	Bass Clef	Page 2 of 2
4.	Draw	the symbol and cl	hoose th	e meaning.				(6x4pts=24)
			symbo	ol meaning	Syn	nbol choices		
	a.	Sixteenth note				R A	7	
	b.	Sixteenth rest			Meaning	choices		
	c.	Grace note			B. a	our of these on ornament r	note that has	little time value

5. Match each Italian word with its correct meaning.

Vivace

(7x4pts=28)

a tempo	A. return to the original tempo
dolce	B. little
simile	C. less motion
ottava (8va)	D. sweetly
meno mosso	E. continue in a same manner
coda	F. play one octave higher or lower than written
poco	G. ending

6. Write the following tempo markings in the order of slowest to fastest.

Allegro

(4x4pts=16)

Adagio

\_\_\_\_ slowest ←-----→ fastest

	CSMTA Achievement Day Nam	ie :		Teacher co	ode:
	Terms&Signs Level 5 Practic	ce 1 Bass Clef	Page	<u>1 of 2</u> Score	e : 100
1.	Write the following tempo marking	gs in the order of slo	west to fastest.		(5x4pts=20)
	Allegro Presto	Andante	Vivace	Largo	
	slowest ←				astest
2.	Match the following terms with det	finitions.			(3x5pts=15)
	ternary	A. A-B-A form (t	hree part form)		
	improvise	B. making up pie	ces as you play		
	canon	C. each voice imi	tates the first voi	ce	
3.	Draw a stem on every note.				(4)
		0 0	0 0 0	0 0	
	<del>0</del> 00				
4.	Choose the definition for each temp	po marking.			(3x4pts=12)
	A. very fast, rapid		Vivace		
	B. quick, very lively		Presto		
	C. very broad and slow		Largo		
5.	What is the name of a form in two	parts (A-B)?			(5)

	CSMTA Ac	hievement Day	Terms&Signs	Level 5	Practice 1	Bass Clef	Page 2 of 2
6.	Match the m	eanings of the fo	llowing Italian w	ords.			(11x4pts=44)
		e	A	. a			
		con	E	. marked, s	stressed		
		poco a poco	C	and .			
		<i>fp</i> (forte piano)	E	. lively			
		marcato	Е	. loud follo	wed by soft		
		accelerando	F	. majestic,	stately		
		un	C	6. little by li	ittle		
		cantabile	H	I. with			
		vivo	I.	more			
		maestoso	J	gradually	faster		
		più	K	. in a singi	ng manner		

<u>CSMTA Achievement Day</u> Name :	Teacher code:
Terms&Signs Level 6 Practice 1 Bass Clef Page 1 of	$\frac{f2}{100}$ Score :
1. Write this melody one octave lower. The first note is given.	(2x3pts each m.=6)
$\begin{array}{c ccccccccccccccccccccccccccccccccccc$	
9: , , 4 •	

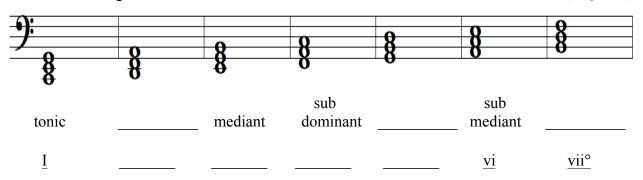
2. Match the meanings of the following words.

 con brio	A. always
 subito	B. suddenly
 sempre	C. with vivacity
 segue	D. sudden emphasis, special stress
 con moto	E. with motion
 <i>sfz</i> (sforzando)	F. follows, continue immediately
 con spirito	G. played in a secretive, mysterious way
 misterioso	H. with spirit, spiritedly

3. Write the missing names and Roman numerals.



(8x4pts=32)



	CSMTA Achievement Day Terms&Signs Level 6 Practice 1 Bass Clef	Page 2 of 2
4.	What is the structure of a rondo form? Choose one answer.	(4)
	a. A-B-A b. A-A-B-B c. A-B-A-C-A-B-A d. A-B-C-A-B-C	
5.	Choose the correct description for each tempo marking.	(4x4pts=16)
	a. Presto A. a very slow tempo	
	b. Grave B. very fast, rapid	
	c. Lento C. slow, serious, solemn	
	d. Larghetto D. slightly faster than largo	
6.	Choose the names for each symbol.	(3x3pts=9)
6.	Choose the names for each symbol.	(3x3pts=9)
<ol> <li>6.</li> <li>7.</li> </ol>	transformed to the choices: A. glissando	(3x3pts=9) (4)
	<i>formation in the second secon</i>	(4) Bartók

8. Circle one correct answer in each parenthesis.

Each major key and its parallel minor key share the same

(<u>tonic</u> key signature). They have the (<u>same</u> different) key signature.

1

(2x4pts=8)

	<u>CSMTA Achievement Day</u> Name :		Teach	er code:
	Terms&Signs Level 7 Practice 1 Bas	<u>ss Clef</u>	<u>Page 1 of 2</u>	Score : 100
1.	Identify the following scales. Choose from: <u>major scale</u> , <u>minor scale</u> Write the name on the blank.	, whole tone scal	e, chromatic sca	(2x3pts=6) ale.
	<u>);</u> 	0 0 0		
		<del>0 0</del>		
2.	Write the name for the chord built on each Write the Roman numerals underneath.	scale degree (tonic	, dominant, etc.).	(12x3pts=36)
		8 #8	0	#0
	<u>ii</u> °			<u>vii</u> °
3.	Match the meanings of the following Italia	ın words.		(7x3pts=21)
	rallentando	A. in the style of	a march	
	alla marcia	B. playfully, in a	joking manner	
	animato	C. return to the b	eginning tempo	
	cantando	D. heavy, ponder	ous	
	scherzando	E. singing, smoot	th and flowing	
	tempo primo	F. animated, with	n spirit	
	pesante	G. growing slowe	er and slower	

CSMTA Achievement Day Terms&Signs Level 7 Practice 1 Bass Clef Page 2 of 2 4. For the symbol below, circle the correct way of playing, A or B. (4) B. 5. Are these sets of notes enharmonically the same or not? (3x4pts=12) Circle YES or NO for each set. C sharp / C flat A sharp / A flat E flat / D sharp YES YES YES NO NO NO 6. Choose the correct symbols for each term. (3x3pts=9)32<sup>nd</sup> note \_\_\_\_\_ Turn Appoggiatura 7. Write a "e natural minor scale," ascending only. (scale 3, pattern 3, total 6) Write the whole and half step pattern of the natural minor scale. Pattern 8. How do you change a "natural minor scale" to a "harmonic minor scale"? (3) 9. Change the "e natural minor scale" you drew in question 7 above to a "e harmonic minor scale." Use whole notes. (3)

	CSMTA Achievement Day Nar	ne :		Teach	er code:
	Terms&Signs Level 8 Practic	e 1 Bass Clef		Page 1 of 2	Score : 100
1.	What are the three types of minor	scales?			(3x3pts=9)
2.	Write a "g melodic minor scale	<u>e</u> ," ascending and de	escending. Us	e whole notes	. (4)
	<u></u> j.				
3.	Which of these two musical examp				(3)
		Andant	te from Sonata, H	lob XVI:19 by Jo	oseph Haydn
	в. 9:#2 4	Contre	edanse, K.15e by	Wolfgang Ama	deus Mozart
4.	Write the missing Roman numeral	S.			(8x3pts=24)
	9: 8 8 8	8	8	8	8
	<u>I</u> <u>iii</u>		V	<u>vi</u>	
	<u>);</u> 8 8 8	8	#8	8	
	<u>i</u>	<u>iv</u>			

CSMTA Achievement Day	<u>Terms&amp;Signs</u>	Level 8	Practice 1	Bass Clef	Page 2 of 2
-----------------------	------------------------	---------	------------	-----------	-------------

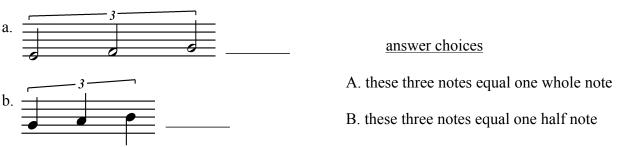
5. Circle the correct answers within the parenthesis to complete the sentences. (4)

A melodic minor scale has an ascending and a descending portion. To make a natural minor scale into a melodic minor, raise the ( $[3^{rd} and 4^{th}]$ ,  $[6^{th} and 7^{th}]$ ) notes by one half step when ascending, and lower those notes by one half step when descending.

6. Match the meanings of the following Italian words.

espressivo	A. sustained, prolonged
leggiero	B. with special emphasis
semplice	C. simply
rinforzando	D. dying away
grazioso	E. brilliant, showy
brilliante	F. with expression, expressively
sostenuto	G. light, airy
smorzando	H. gracefully, elegantly

7. What is the value of the following triplets? Choose the answers.



8. Choose the correct description for each type of triad.

(4x4pts=16)

(2x4pts=8)

(8x4pts=32)

- \_\_\_\_\_ diminished triad(°) \_\_\_\_\_ minor triad(m) \_\_\_\_\_ major triad(M) \_\_\_\_\_ augmented triad(+)
- B. a minor 3<sup>rd</sup> and a perfect 5<sup>th</sup> from the root

A. a major  $3^{rd}$  and a perfect  $5^{th}$  from the root

- C. similar to a minor triad, except the 5<sup>th</sup> is lowered by a half step
- D. similar to a major triad, except the 5<sup>th</sup> note is raised by a half step

<u>CSMTA Achievement Day</u> Name :	Теа	cher code:
Terms&Signs Level 9 Practice 1 Bass Clef	Page 1 of 3	Score :
Write <u>three</u> names of <u>meter type</u> in the boxes marked with $\diamond$ . Write <u>two</u> names of <u>beat type</u> in the boxes marked with $\blacktriangleright$ .		(11x3pts=33)

Choose the words from below.

1.


And fill in the boxes A~F with the names that describe the combination of beat type and meter type.

Word choices : triple, simple, compound, duple, quadruple


		Meter				
Beat	2 beats per measure ◊	3 beats per measure ◊	4 beats per measure ◊			
divisible into 2 equal parts ►	А	В	С			
divisible into 3 equal parts ▶	D	E	F			

Identify the beat and meter types of the song below.
 Use the letters A~F in the boxes in question 1 above to answer.


(4)



	<u>CSMTA Achievement Day</u> <u>Terms&amp;Signs</u> <u>Level 9</u> <u>Practice 1</u> <u>Bass Clef</u>	Page 2 of 3
3.	Define " <u>diatonic scale</u> ."	(4)
4.	Which scale is a diatonic scale? Circle A or B.	(4)
	A. $\begin{array}{c ccccccccccccccccccccccccccccccccccc$	0
	B. <b>0 0 0 0 0</b>	
5.	Match the following signs with their names and definitions. <u>name definition name choices</u>	(4x3pts=12)
	a. double sharp	
	<b>X</b> b. double flat	
	definition choices	
	c. Lower a note by one whole step	0
	d. Raise a note by one whole step	
ſ		



7. Below is a A major scale with triads in each scale degree. Circle all the <u>primary</u> chords. (4)




	CSMTA Achievement Day	Terms&Signs Level 9 Practice 1 Bass Clef	Page 3 of 3
8.	Match the meanings of the fo	llowing Italian words.	(9x3pts=27)
	non troppo	A. growing softer and slower, decreasing	
	attacca	B. in an energetic manner, with energy	
	rubato	C. without	
	energico	energico D. begin the next section without pause	
	<i>fz</i> (forzando)	fz (forzando) E. "robbed," elasticity of pulse	
	senza	F. but	
	legatissimo	G. forcefully, with force	
	calando	H. not too much	
	ma	I. very smoothly and evenly	

	<u>CSMTA Achievement Day</u> Name :	Teac	Teacher code:	
	Terms&Signs Level 10 Practice 1 Bass	s Clef Page 1 of 2	Score :	
1.	Choose the correct answers.		(4x4pts=16)	
Plagal cadence			cadence)	
	Authentic Cadence B. It s	ounds unexpected. V→anything exc	ept I.	
	Deceptive cadence vi i	s most common.		
	Half cadence C. It s	ounds like music is still continuing.	I→V	
	D. It s	ounds like an ending. $V \rightarrow I$		

2. Write the name for each modal scale.

(7x3pts=21)



#### CSMTA Achievement Day Terms&Signs Level 10 Practice 1 Bass Clef Page 2 of 2 3. What are the names of three parts or sections of a Sonata-Allegro form? (3x3pts=9)middle section first section last section 4. Define "cadence." (4) 5. Match the meanings of the following Italian words. (10x3pts=30)ben (or bene) A. agitated, excited agitato B. growing slower allargando C. with fire, passionately risoluto D. playfully, merrily tranquillo E. well, good L'istesso F. in a resolute, decided style \_\_\_\_\_ stringendo G. flying, light, swift volante H. tranquilly, calmly, quietly giocoso I. the same con fuoco J. hastening, accelerating rapidly with a crescendo


6. Match each type of seventh chord to its definition.

Half-diminished 7<sup>th</sup> (<sup>ø</sup>7) A. minor triad + minor  $7^{th}$ Major-minor 7<sup>th</sup> (Mm7) B. diminished triad + minor  $7^{\text{th}}$ Minor  $7^{\text{th}}$  (m7) C. major triad + major  $7^{th}$ Major 7<sup>th</sup> (M7) D. diminished triad + diminished  $7^{\text{th}}$ \_\_\_\_ Diminished 7<sup>th</sup> (°7) E. major triad + minor  $7^{th}$ 

(5x4pts=20)

CSMTA Achievement Day Name :	Teacher code:	
Terms&Signs Level 11 Practice 1 Bass Clef	<u>Page 1 of 3</u> Score : 100	
1. Explain "monophony" and "polyphony."	(3)	

2. For each symbol, circle the correct way of playing, A or B.



- 3. Define "modulation."
- 4. Do the following statements describe "modulation" or not? Circle YES or NO. (3x3pts=9)

a.	A piece starts in G major and ends in e minor.	 YES	NO
b.	The first section of a sonata starts in A major, and ends in E major.	 YES	NO
c.	The first movement of a symphony is in F major. The second movement is in B flat	YES	NO

5. Define "non-chord tone."

(3)

(3)

	): # 8			
	root	1 <sup>st</sup> inversion	2 <sup>nd</sup> inversion	3 <sup>rd</sup> inversion
. Fill	in the blanks.			(4x4pts=1)
Tł	e middle section of a Section o	onata-Allegro form is c	called	
			alled a	
	e major 7 <sup>th</sup> chord is mad			
			called	
	ch the meanings of the f	-		(9x4pts=36
	largamente	A. very		(9x4pts=30
	largamente ritmico, ritmo	A. very B. as much	ract tampo	(9x4pts=30
	largamente ritmico, ritmo il tema	A. very B. as much C. exact, corr	-	
	largamente ritmico, ritmo il tema sotto voce	A. very B. as much C. exact, corr D. in an unde	ertone, with a subdued se	
	largamente ritmico, ritmo il tema	A. very B. as much C. exact, corr	ertone, with a subdued se	
	largamente ritmico, ritmo il tema sotto voce marziale	A. very B. as much C. exact, corr D. in an unde E. march-like	ertone, with a subdued so	(9x4pts=36
	largamente ritmico, ritmo il tema sotto voce marziale assai	A. very B. as much C. exact, corr D. in an unde E. march-like F. the theme	ertone, with a subdued so e roadly	
	largamente ritmico, ritmo il tema sotto voce marziale assai tempo giusto	A. very B. as much C. exact, corr D. in an unde E. march-like F. the theme G. largely, br	ertone, with a subdued so e roadly	

CSMTA Achievement Day Terms&Signs Level	11Practice 1Bass ClefPage 3 of 3
10. What does "counterpoint" ("contrapuntal") mea	n? (3)

11. Which music example has more counterpoint? Circle A or B.



(3)



CSMTA Achievement Da	<u>iy</u> Name :		Teacher code:
Terms&Signs Level 12	Practice 1	Bass Clef	<u>Page 1 of 2</u> Score :

1. For each non-chord tone, select the correct definition and write the letter on the line. (4x3pts=12)

passing tone	neighboring tone
appoggiatura	suspension

- A. A tone that is approached by a leap and left by a step.
- B. A chord tone that is suspended to the next chord, then goes down by a step.
- C. A tone that is approached by step and left by a step in the same direction.
- D. A tone that is approached by step and left by a step in opposite direction.
- 2. For the following Italian words, select the correct definition and write the letter on the line.

 _ affettuoso	A. with affection, very expressively	(4x4pts=16)
 _quasi	B. an alternate version	
 ossia	C. as if, nearly	
 _poi	D. then, thereafter	


3. Circle A or B for the correct way of playing the mordent below.



4. Write the inversion symbols for the 7<sup>th</sup> chords below.

(3x4pts=12)

(4)



CSMTA Achievement Day Terms&Signs Level 12 Practice 1 Bass Clef Page 2 of 2

5. For the following French words, select the correct definition and write the letter on the line. (6x4pts=24)

peu a peu	A. very	(ox-pts
mouvement (or Au Mouvt)	B. slow down (rallentando)	
Cédez	C. back to the original tempo (a tempo)	
très	D. little by little	
dans	E. without	
sans	F. with	

6. Select the correct definition for each type of modulation and write the letter on the line.

(3x4pts=12)

Direct modulation

Common chord modulation

Monophonic modulation

A. A chord that is common to both keys is used.

B. A phrase ends in one key, and the next phrase starts in a different key.

C. A single line is used to connect the end of one key to the beginning of another.

7.	7. What do the following German words mean?		(2x4pts=8)	
	Dur Moll			
8. Are the following sentences true or false? Circle one.				
a.	If a piece starts in C major and ends in F major, a modulation has occurred.	True	False	
b	The first section of sonata form is called exposition.	True	False	
c.	"Tempo giusto" means "exact, correct tempo."	True	False	