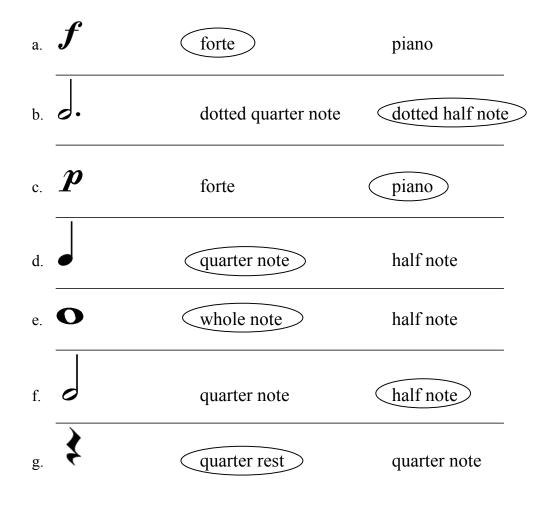

	CSMTA Achievement Day Nam	Teacher code:		
	Terms&Signs Prep Practice 2	Treble Clef	Page 1 of 2	Score : 100
1.	Circle the correct answer.	bo	x measure	(8x5pts=40)
	b.	repeat sign	double bar line	
	c.	double bar line	repeat sign	
	d.	slur	tie	
	e. 😽	treble clef	bass clef	
	4 f. 4	speed signature	time signature	
	g.	staff	double bar	
	h.	bar line	double bar line	
2.	What does p mean? Circle the d	correct answer.	Loud Soft) (4)

CSMTA Achievement Day	Terms&Signs	Prep	Practice 2	Treble Clef	Page 2 of 2
	_	-			

3. Circle the correct names.

(7x4pts=28)





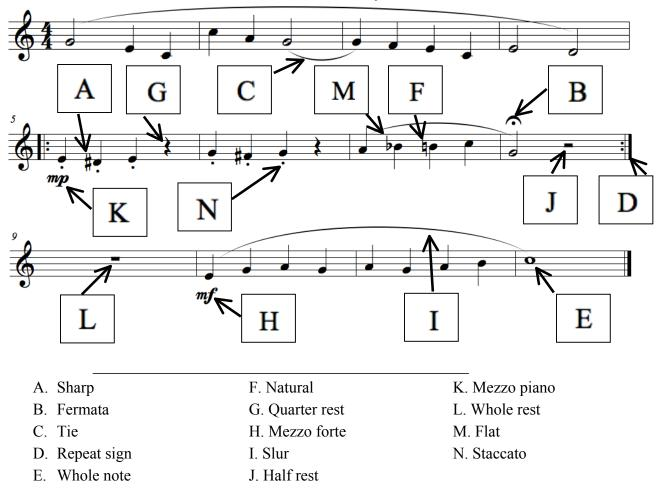
	CSMTA Achievement Day Name :	Teacher code:		
	Terms&Signs Level 1 Practice 2 Treble Clef	<u>Page 1 of 2</u>	Score :	
1.	Circle one answer in each parenthesis.		(2x4pts=8)	
	A half step is a distance from one key to the <u>nearest</u> farthest A whole step is <u>two</u> three) half steps.	(_) key on th	ne keyboard.	

2. Write mf f p mp in the order of softest to loudest. (4x3pts=12)

 $\underline{p} \quad \underline{mp} \quad \underline{mf} \quad \underline{f} \\ \text{softest} \leftarrow ----- \text{loudest}$


3. Write the correct letter to match the correct name to the symbol.

(14x4pts=56)



CSMTA Achievement Day Terms&Signs Level 1 Practice 2 Treble Clef Page 2 of 2

4. Match the meanings to the symbols.



(6x4pts=24)

Answers – T&S PRACTICE #2 (TREBLE CLEF) CSMTA Achievement Day Name : _____ Teacher code: _____ Terms&Signs Level 2 Practice 2 Treble Clef Page 1 of 2 1. For each sign and symbol, choose the correct name from below. (8x3pts=24)a. <u>C</u> d. 7 <u>A</u> g. **ff**_E____ b. *pp*_____e. > or ^ __F____ f. *rit.__*<u>н</u>____ --- B c. A. eighth rest D. pianissimo G. tenuto B. crescendo E. fortissimo H. ritardando F. accent C. eighth note

2. Which of the two tempo markings below is faster? Circle one.

(2)

(2)


Allegro

Andante

3. Draw a treble clef.

treble clef



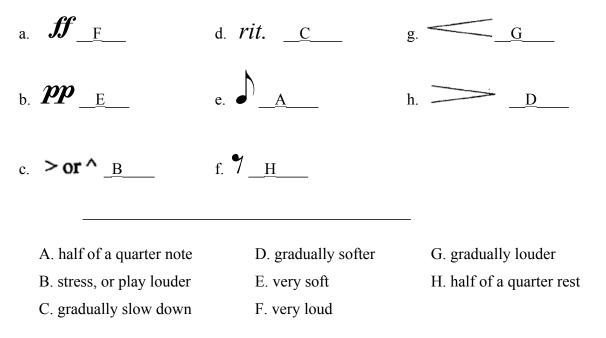


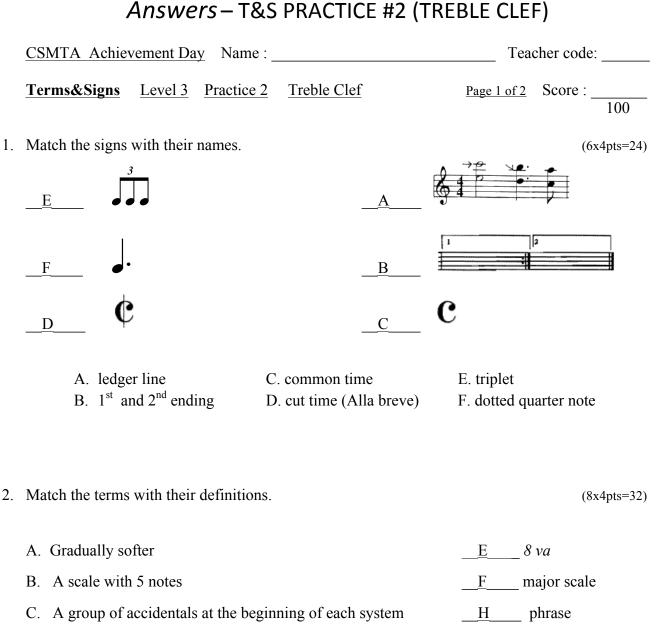
*Correct - The swirl fits in bottom half of staff. The swirl touches the middle line and the bottom line.

	CSMTA Achievement Day	<u>Terms&Signs</u>	Level 2	Practice 2	Treble Clef	<u>Page 2 of 2</u>
4.	Match the terms with the det	finitions or symbo	ols.			(10x4pts=40)
	<u>I</u> interval	I	A. they indi	cate the volu	ume of music	
	<u> </u>	H	3. a musica	l sentence		
	<u> </u>	(C. a walking	g speed		
	<u>B</u> phrase	Ι	D. 🔨			
	<u>H</u> staccato	H	E. speed of	music		
	_Dfermata	H	F. lively and	d quickly		
	<u> </u>	(G. # b	4		
	<u> </u>	s I	I.			
	legato	Ι	. distance	between two	o notes	
	<u>A</u> dynamic s	igns J	. play smo	othly conne	cted	

5. For each sign and symbol, choose the correct meaning from below.

(8x4pts=32)





- D. A scale with a pattern of 'whole-half-whole-wholehalf-whole-whole'
- E. Play one octave higher or lower than written
- F. A scale with a pattern of 'whole-whole-half-whole-whole-half'
- G. Return to the beginning, and end at Fine
- H. Musical sentence

B pentascale

G D.C. al Fine

<u>C</u> key signature

<u>A</u> decrescendo

D natural minor scale

<u>CSMTA Achievement Day</u> <u>Terms&Signs</u> <u>Level 3</u> <u>Practice 2</u> <u>Treble Clef</u> <u>Page 2 of 2</u>

3. Which chord is the **minor** chord? Circle A or B.



4. Match each tempo marking with its description. (A~D 4x4pts=16, order 3 no partial points, total 19) Then write the tempo markings from slowest to fastest on the lines given.

<u>B</u>	Andante	A. medium tempo
_ <u>D</u>	Allegretto	B. walking speed
<u>A</u>	Moderato	C. at ease, slowly
<u> </u>	Adagio	D. more lively than Moderato

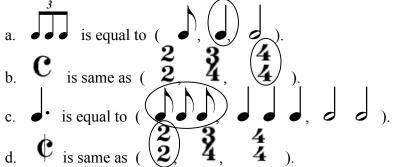
<u>Adagio</u> <u>Andante</u> <u>Moderato</u> <u>Allegretto</u> slowest ←-----→ fastest

5. Circle one correct answer in each parenthesis.

Each major key and its relative minor key share the same

(<u>time key</u>) signature. The first note of the minor key is the (5^{th}) note of the major key.

6. Circle the correct answer.



(4x4pts=16)


(2x3pts=6)

(3)

Copyright $\ensuremath{\mathbb{C}}$ 2014 by Colorado State Music Teachers Association

	<u>CSMTA Achievement Day</u> Name :		Teacher code:		
	Terms&Signs Level 4 Practice 2 1	<u>Treble Clef</u> Page 1	<u>of 2</u> Score : 100		
1.	Match each Italian word with its correct r	neaning.	(7x4pts=28)		
	Ameno mosso	A. less motion			
	dolce	B. little			
	C simile	C. continue in a same manne	er		
	<u> </u>	D. sweetly			
	<u>B</u> poco	E. return to the original temp	00		
	Fcoda	F. ending			
	E a tempo	G. play one octave higher or	· lower than written		

2. Write the measure numbers in the order in which they would be played in this piece.



3. Match each tempo marking with its description.

(2x4pts=8)

(4)

AAndantinoA. a modification of "Andante"BVivaceB. quick, very lively

<u>CSMTA Achievement Day</u> <u>Terms&Signs</u> <u>Level 4</u> <u>Practice 2</u> <u>Treble Clef</u> <u>Page 2 of 2</u>

4. Match each term with its correct meaning, by writing the correct letter next to the term.(5x4pts=20)

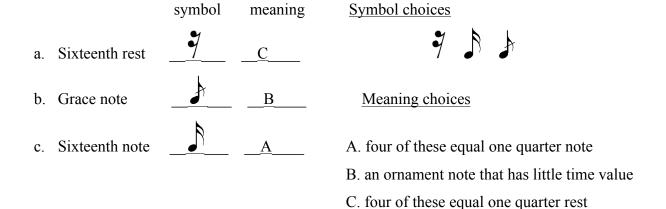
A. Two part form (A-B)	<u>A</u> binary
B. To write a new piece	<u> </u>
C. A group of accidentals at the beginning of each system	<u>B</u> compose
D. To play a composition in a different key	_Dtranspose
E. Restatement of a melody in different voices	<u> </u>

5. Draw the symbol and choose the meaning.

_

(6x4pts=24)

(4x4pts=16)




6. Write the following tempo markings in the order of slowest to fastest.

Adagio	Vivace	Allegro	Moderato
Adagio	Moderato	Allegro	Vivace
slowest ←			→ fastest

	CSMTA Achievement Day Name :		Teac	Teacher code:		
	Terms&Signs Level 5 Practice 2 Tr	reble Clef Pag	<u>;e 1 of 2</u>	Score :		
1.	Match the meanings of the following Italian	n words.		(11x4pts=44)		
	<u> </u>	A. more				
	<u>H</u> con	B. gradually faster				
	<u>I</u> <i>ppp</i> (pianississimo)	C. and				
	<u>K</u> fp (forte piano)	D. in a singing manner				
	<u> </u>	E. lively				
	<u>B</u> accelerando	F. majestic, stately				
	<u> J </u> un	G. marked, stressed				
	cantabile	H. with				
	<u> </u>	I. very, very soft				
	<u> </u>	J. a				
	<u> </u>	K. loud followed by soft				

2. Write the following tempo markings in the order of slowest to fastest. (5x4pts=20)



CSMTA Achievement Day T	erms&Signs Level 5	Practice 2	Treble Clef	Page 2 of 2
4. Match the following terms with	definitions.			(3x5pts=15)
<u>B</u> improvise	A. each void	ce imitates the	first voice	
<u> </u>	B. making u	ip pieces as yo	ou play	
<u>A</u> canon	C. A-B-A fo	orm (three part	t form)	

5. Choose the definition for each tempo marking. (3x4pts=12)

А.	quick, very lively	<u> </u>	Largo
B.	very fast, rapid	<u> </u>	Presto
C.	very broad and slow	<u>A</u>	Vivace

6. What is the name of a form in two parts (A-B)? <u>binary (form)</u> (5)

CSMTA Achiev	ement Day	Mame : _		Teac	her code:	
<u>Terms&Signs</u>	Level 6	Practice 2	Treble Clef	Page 1 of 2	Score : _	100

1. Which musical example has the syncopation? Circle A or B.



2. Match the meanings of the following words.

(8x4pts=32)

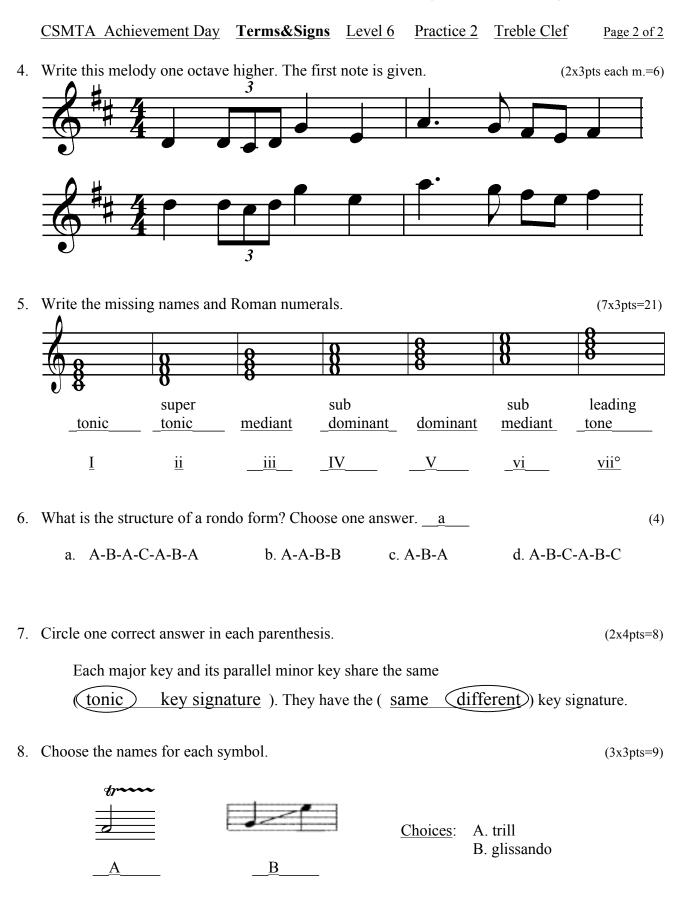
(4)

<u> </u>	_ con moto	A. follows, continue immediately
<u> </u>	_ subito	B. played in a secretive, mysterious way
<u> </u>	_ sempre	C. with vivacity
<u> </u>	_ con brio	D. sudden emphasis, special stress
<u>B</u>	_ misterioso	E. with motion
_ <u>D</u>	_ <i>sfz</i> (sforzando)	F. always
<u>H</u>	_ con spirito	G. suddenly
<u>A</u>	_segue	H. with spirit, spiritedly

3. Choose the correct description for each tempo marking.


(4x4pts=16)

a. Larghetto <u>D</u>
b. Grave <u>A</u>
c. Presto <u>B</u>
d. Lento <u>C</u>
D. slightly faster than largo



Copyright © 2014 by Colorado State Music Teachers Association

CSMTA Achievement Day Name : _____ Teacher code: _____ Terms&Signs Level 7 Practice 2 Treble Clef Page 1 of 2 Score : 100 1. Identify the following scales. (2x3pts=6)Choose from: major scale, minor scale, whole tone scale, chromatic scale. Write the name on the blank. A 0 whole tone scale chromatic scale 2. Write the name for the chord built on each scale degree (tonic, dominant, etc.). (12x3pts=36) Write the Roman numerals underneath.



3. Match the meanings of the following Italian words.

(7x3pts=21)


<u> </u>	_tempo primo	A. animated, with spirit
<u> </u>	_molto	B. playfully, in a joking manner
G	_ rallentando	C. much, very
<u> </u>	_ cantando	D. heavy, ponderous
<u> </u>	_scherzando	E. singing, smooth and flowing
<u>D</u>	_ pesante	F. return to the beginning tempo
<u>A</u>	_animato	G. growing slower and slower

CSMTA Achievement Day Terms&Signs Level 7 Practice 2 Treble Clef Page 2 of 2

4. For the symbol below, circle the correct way of playing, A or B.



- 5. Are these sets of notes enharmonically the same or not? Circle YES or NO for each set.
 - C sharp / D flatF sharp / G flatB flat / B sharpYES NOYES NOYES NO
- 6. Choose the correct symbols for each term.




7. Write a "<u>d natural minor scale</u>," ascending only. (scale 3, pattern 3, total 6) Write the whole and half step pattern of the natural minor scale.

- Pattern <u>W</u> <u>H</u> <u>W</u> <u>W</u> <u>W</u> <u>W</u>
- 8. How do you change a "<u>natural minor scale</u>" to a "<u>harmonic minor scale</u>"?

Raise the 7th note by a half step.

9. Change the "<u>d natural minor scale</u>" you drew in question 7 above to a "<u>d harmonic minor scale</u>." Use whole notes. (3)



(3x3pts=9)

(3)

(3x4pts=12)


(4)

	<u>CSMT</u>	A Achievement Day N	Name :	Tea	cher code:
	<u>Terms</u>	&Signs Level 8 Prac	tice 2 <u>Treble Clef</u>	<u>Page 1 of 2</u>	Score :
1.	Choose	e the correct description	for each type of triad.		(4x4pts=16)
	<u>D</u> A	_ major triad(M) _ minor triad(m)	A. a minor 3 rd and a perfect 5 th B. similar to a major triad, exce		
	<u> </u>	_ diminished triad(°) _ augmented triad(+)	half step C. similar to a minor triad, exc step		-
			D. a major 3 rd and a perfect 5 th	from the root	

(3)

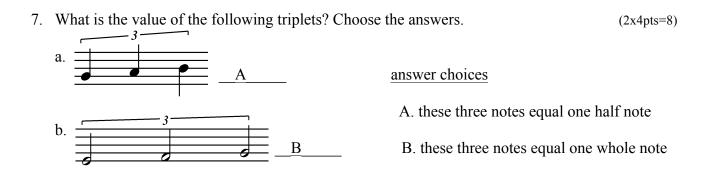
2. Which of these two musical examples contains a "sequence"? Circle A or B.





6. Circle the correct answers within the parenthesis to complete the sentences.

A melodic minor scale has an ascending and a descending portion. To make a natural minor scale into a melodic minor, raise the ($[3^{rd} and 4^{th}]$, $[6^{th} and 7^{th}]$) notes by one half step when ascending, and lower those notes by one half step when descending.



8. Match the meanings of the following Italian words.


(8x4pts=32)

(4)

<u> </u>	brilliante	A. light, airy
_ <u>D</u>	smorzando	B. brilliant, showy
<u> </u>	semplice	C. with expression, expressively
<u> </u>	grazioso	D. dying away
<u>A</u>	leggiero	E. with special emphasis
<u> </u>	espressivo	F. simply
<u>H</u>	sostenuto	G. gracefully, elegantly
<u> </u>	rinforzando	H. sustained, prolonged

	CSMTA Achievement Day Name	2:	Teacher code:		
	Terms&Signs Level 9 Practice 2	2 <u>Treble Clef</u> Page 1	<u>of 3</u>	Score : 100	
1.	Match the meanings of the followin	g Italian words.		(9x3pts=27)	
	<u> </u>	A. but			
	D attacca	B. in an energetic manner, with energetic	rgy		
	<u> </u>	C. without			
	<u>B</u> energico	D. begin the next section without pa	use		
	<u>H</u> non troppo	E. "robbed," elasticity of pulse			
	<u> </u>	F. dying away			
	<u>I</u> legatissimo	G. forcefully, with force			
	<u>G</u> <i>fz</i> (forzando)	H. not too much			
	<u> </u>	I. very smoothly and evenly			
2.	Define "diatonic scale."			(4)	

A scale with seven different notes.



4. Below is a C major scale with triads in each scale degree. Circle all the <u>primary</u> chords. (4)



CSMTA Achievement Day Terms&Signs Level 9 Practice 2 Treble Clef Page 2 of 3

5. Write <u>three</u> names of <u>meter type</u> in the boxes marked with ◊. (11x3pts=33)
 Write <u>two</u> names of <u>beat type</u> in the boxes marked with ►.
 <u>Choose the words from below</u>.


And fill in the boxes A~F with the names that describe the combination of beat type and meter type.

Word choices : triple, simple, compound, duple, quadruple

	Meter					
Beat	2 beats per measure	3 beats per measure	4 beats per measure			
	◊ duple	◊ triple	◊ quadruple			
divisible into 2 equal	A	B	c			
parts	simple	simple	simple			
▶ simple	duple	triple	quadruple			
divisible into 3 equal	D	E	F			
parts	compound	compound	compound			
▶ compound	duple	triple	quadruple			

6. Identify the beat and meter types of the song below. Use the letters A~F in the boxes in question 1 above to answer.

(4)



	<u>CSMTA</u>	Achieveme	ent Day	<u>Terms&Signs</u>	Level 9	Practice 2	Treble Clef	Page 3 of 3
7.	Match th	ne following <u>name</u>	signs wi <u>definit</u>	th their names an ion <u>n</u>	d definition ame choic			(4x3pts=12)
	b	<u>a</u>	<u>d</u>		a. d	ouble flat		
	×	<u>b</u>	<u> </u>		b. d	ouble sharp		
				<u>d</u>	efinition c	hoices		
	c. Raise a note by one whole step							
					d. L	lower a note	by one whole st	ep
8. Give an enharmonic spelling for the following notes. (3x4pts=12)								

Ex. <u>C</u> <u>A</u> <u>D</u> <u>G</u>

	CSMTA Achievement Day Nan	ne :	Teacher code:		
	Terms&Signs Level 10 Practic	re 2 <u>Treble Clef</u> Page 1	<u>of 2</u> Score : 100		
1.	Match the meanings of the followi	ng Italian words.	(10x3pts=30)		
	<u> </u>	A. playfully, merrily			
	agitato	B. growing slower			
	<u> </u>	C. with fire, passionately			
	<u> </u>	D. agitated, excited			
	<u>I</u> ben (or bene)	E. the same			
	<u>H</u> tranquillo	F. in a resolute, decided style			
	<u> </u>	G. flying, light, swift			
	<u>B</u> allargando	H. tranquilly, calmly, quietly			
	<u>A</u> giocoso	I. well, good			
	J stringendo	J. hastening, accelerating rapidly with	th a crescendo		

2. What are the names of three parts or sections of a Sonata-Allegro form?

ExpositionDevelopmentRecapitulationfirst sectionmiddle sectionlast section

3. Match each type of seventh chord to its definition.

$\underline{\underline{A}}$ Minor 7 th (m7)	A. minor triad + minor 7^{th}
<u>B</u> Diminished 7^{th} (°7)	B. diminished triad + diminished 7 th
$\underline{\underline{C}}$ Major 7 th (M7)	C. major triad + major 7 th
<u>E</u> Half-diminished 7^{th} (°7)	D. major triad + minor 7 th
D Major-minor 7 th (Mm7)	E. diminished triad + minor 7 th

4. Define "cadence."


(4)

(3x3pts=9)

(5x4pts=20)

An ending of a phrase, section, or movement.
The chord progression that provides resolution to a phrase.

CSMTA Achievement Day Terms&Signs Level 10 Practice 2 Treble Clef Page 2 of 2 5. Choose the correct answers. (4x4pts=16)A. It sounds like an ending. $V \rightarrow I$ Authentic Cadence А Half cadence B. It sounds unexpected. $V \rightarrow$ anything except I. С В Deceptive cadence vi is most common. Plagal cadence C. It sounds like music is still continuing. $I \rightarrow V$ D D. It sounds like an ending. IV \rightarrow I (Amen cadence)



	CSMTA Achievement Day Name :	Teacher code:		
	Terms&Signs Level 11 Practice 2 Treble Clef	Page 1 of 3	Score :	
1.	What does "counterpoint" ("contrapuntal") mean?		(3)	
	Two or more equally important lines sounding together.			

2. Which music example has more counterpoint? Circle A or B.







3. Define "modulation."


(3)

(3)

The shift (change) of tonal center that takes place within a section or movement (within a composition).

CSMTA Achievement Day Terms&Signs Level 11 Practice 2 Treble Clef Page 2 of 3

4. Write the figured bass symbols for the C major 7th chords and its inversions. (4x3pts=12)



5. For each symbol, circle the correct way of playing, A or B.

(2x3pts=6)



6. Do the following statements describe "modulation" or not? Circle YES or NO.

(3x3pts=9)

- a. The first movement of a symphony is in C major. The second movement is in F major. <u>YES</u> <u>NO</u>
 b. The first section of a sonata starts in D major, and ends in A major. <u>YES</u> <u>NO</u>
 c. In the piece in ternary form, A section is in C major, and B section is in c minor. <u>YES</u> <u>NO</u>
 *Changing major to minor is a change of mode, not key. The tonal center stays in C.
- 7. Explain "monophony" and "polyphony."

(3)


Monophony is an unaccompanied single line or melody. Polyphony is two or more lines or melodies sounding simultaneously.

	<u>CSMTA</u>	Achievement Day 1	Ferms&Signs	Level 11	Practice 2	Treble Clef	Page 3 of 3	
8.	Match th	e meanings of the foll	owing words.				(9x4pts=36)	
	<u>B</u>	_ tanto	A. very l	ittle				
	<u> </u>	marziale	B. as mu	ch				
	<u> </u>	_il tema	C. exact,	correct ter	npo			
	<u>D</u>	_ perdendosi	D. dying	away				
	<u> <u>I</u> </u>	_comodo	E. march	-like				
	<u>H</u>	_assai	F. the the	eme				
	<u> </u>	_tempo giusto	G. largel	y, broadly				
	<u> </u>	_largamente	H. very					
	A	_ pochissimo	I. comfo	ortable				
9.	Fill in the	e blanks.					(4x4pts=16)	
	The major-minor 7^{th} chord is made of a major triad and a <u>minor</u> 7^{th} .							
	The cade	nce with the progress	ion of "I \rightarrow V" is	called a _	half	cadence.		
	"Giocoso	" means <u>playfully</u>	<u></u>	·				
	The mod	al scale played 'F-G-A	A-B-C-D-E-F ' i	s called <u>L</u>	<u>ydian</u>	·		
10		non-chord tone."					(3)	
	The tone	that doesn't belong to	the chord.					
11.	11. What is the term when notes have a slur AND $(2x3pts=6)$							
	staccato marks?							
	How is it played?Play slightly detached within a slur							

CSMTA Achie	vement Day	Name :		,	Teacher code:	-
<u>Terms&Signs</u>	Level 12	Practice 2	Treble Clef	Page 1 c	of 2 Score : _	100

1. For the following French words, select the correct definition and write the letter on the line.

	e ,		(6x4pts=24)
<u>D</u>	_ peu a peu	A. and	(1)
<u>A</u>	_et	B. very	
<u> </u>	_mouvement (or Au Mouvt)	C. back to the original tempo (a tempo)	
<u> </u>	_ très	D. little by little	
<u> </u>	_dans	E. without	
<u> </u>	_ sans	F. with	



3. For the following Italian words, select the correct definition and write the letter on the line. (4x4pts=16)

<u> </u>	A. as if, nearly
D affettuoso	B. an alternate version
<u>B</u> ossia	C. then, thereafter
<u> </u>	D. with affection, very expressively

4. Circle A or B for the correct way of playing the mordent below.



(4)

<u>CSMTA Achievement Day</u> <u>Terms&Signs</u> <u>Level 12</u> <u>Practice 2</u> <u>Treble Clef</u> <u>Page 2 of 2</u>

5. Select the correct definition for each type of modulation and write the letter on the line.

(3x4pts=12)

- <u>A</u> Direct modulation
- <u>C</u> Monophonic modulation
- <u>B</u> Common chord modulation

A. A phrase ends in one key, and the next phrase starts in a different key.

- B. A chord that is common to both keys is used.
- C. A single line is used to connect the end of one key to the beginning of another.

6.	What do the following German words mean?				(2x4pts=8)
	Dur	major	Moll	minor	-

7. For each non-chord tone, select the correct definition and write the letter on the line. (4x3pts=12)

B	suspension	<u>A</u> neighboring tone		
р		C		

- _D___ appoggiatura _____ passing tone
 - A. A tone that is approached by step and left by a step in opposite direction.
 - B. A chord tone that is suspended to the next chord, then goes down by a step.
 - C. A tone that is approached by step and left by a step in the same direction.
 - D. A tone that is approached by a leap and left by a step.

8. Are the following sentences true or false? Circle one.

c. Polyphony means single line without accompaniment.

b. "Largamente" means "growing slower."

(3x4pts=12)

True (False

True (False

a. If the piece starts in G major and ends in e minor, a modulation has occurred. (True) False