CSMTA Achie	vement Day Name :	Teacher code:
<u>Terms&Signs</u>	Prep A Practice 2 Piano	<u>Page 1 of 2</u> Score : 100
What does p	mean? Circle the correct answer.	Loud Soft (4)

2. Write the finger number above each finger. Mark left hand with "L."

1.

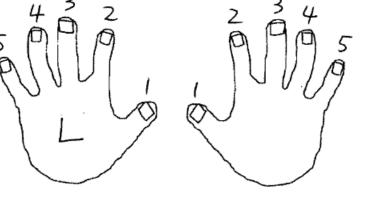
3 2 5 5 1

3. Circle all the groups of **<u>2 black keys</u>**.

α

4. Write the musical alphabet <u>once</u> on the keyboard. В


F





(3x6pts=18)

(11x2pts=22)



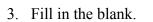
	CSMTA Achievement Day N	Teacher code:			
	Terms&Signs Prep B Pract	tice 2 Piano	$\frac{Page 1 \text{ of } 2}{10} \text{Score}: \underline{\qquad} 10$	00	
1.	Circle the correct answer.		(9x6pts	=54)	
	a	double bar line	repeat sign		
	b. O	slur	tie		
	c.	box	measure		
	d. 9 :	treble clef	bass clef		
	4 e. 4	speed signature	time signature		
	f.	treble clef	bass clef		
	g.	repeat sign	double bar line		
	h.	staff	double bar		
	i.	bar line	double bar line		

<u>CSMTA Achievement Day</u> <u>Terms&Signs</u> <u>Prep B</u> <u>Practice 2</u> <u>Piano</u>

Slur


2. Tie or Slur ? Circle one.


Tie



The staff has <u>5</u> lines and <u>4</u> spaces.

4. Name these notes.





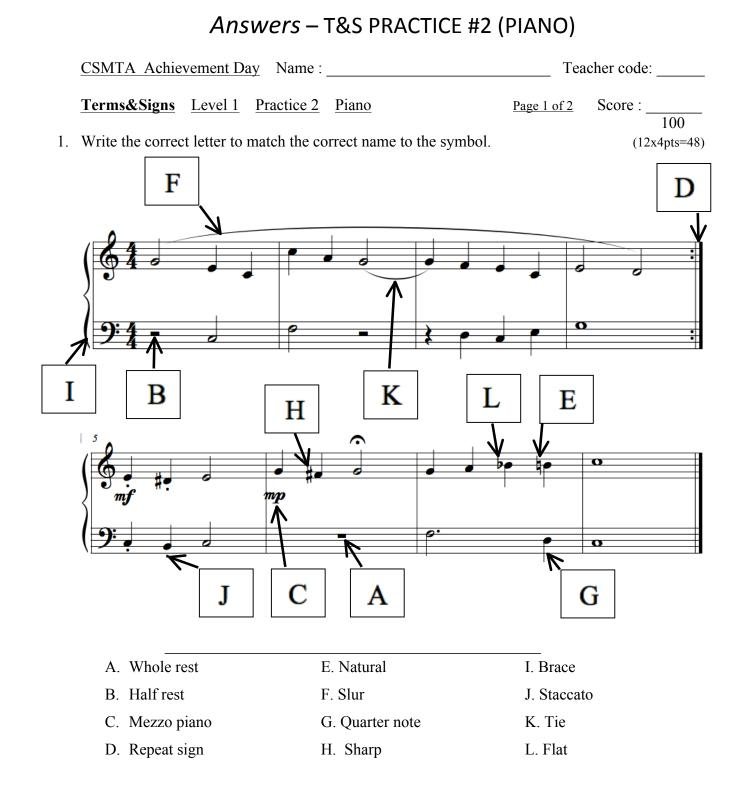
. .

(4x6pts=24)

(2x6pts=12)

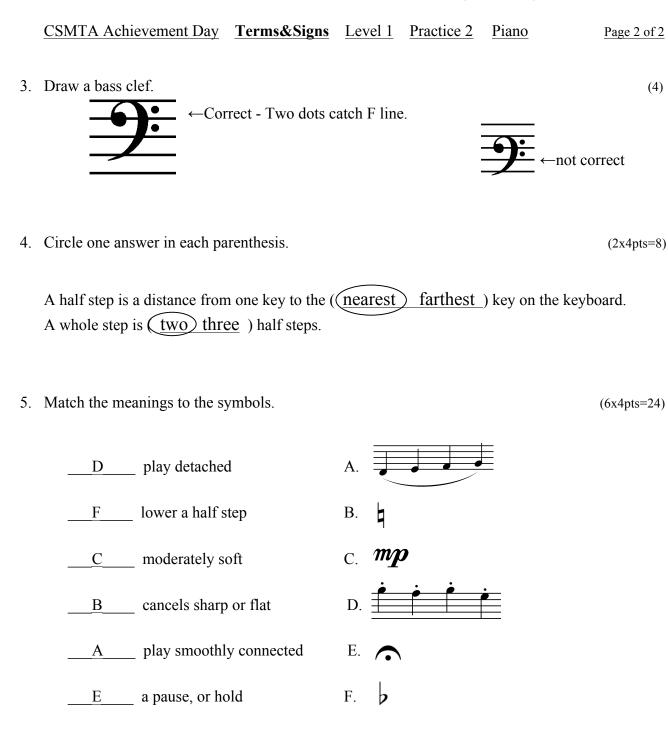
(2x5pts=10)

Page 2 of 2




2. Write mf mp f p in the order of softest to loudest. (4x4pts=16)

Copyright © 2014 by Colorado State Music Teachers Association




	CSMTA Achiev	vement Day Name :		Teac	Teacher code:		
	<u>Terms&Signs</u>	Level 2 Practice 2	<u>Piano</u>	<u>Page 1 of 2</u>	Score :		
1.	Match the terms	with the definitions or s	ymbols.		(11x3pts=33)		
	_ <u>K</u>	_ phrase	A. a walking speed				
	<u>_F</u>	Allegro	_{В.} <i>т</i> f				
	<u>A</u>	Andante	C. distance between tw	wo notes			
	G	_ accidentals	D.				
	<u>H</u>	_ triad or chord	E. speed of music				
	<u> </u>	mezzo forte	F. lively and quickly				
	_ <u>E</u>	tempo	G. # 🦻 🖣				
	<u> </u>	interval	н.				
	_ <u>J</u>	legato	I.				
	D	_ fermata	J. play smoothly con	nected			
	<u> I </u>	_ staccato	K. a musical sentence				

2. Draw a treble clef and a bass clef.



(2x4pts=8)

(3)



*Correct - The swirl fits in bottom half of staff. The swirl touches the middle line and the bottom line. treble clef

bass clef

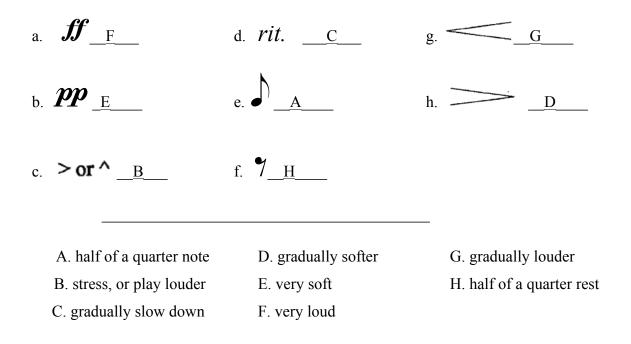
3. Which of the two tempo markings below is faster? Circle one.


Allegro

Andante

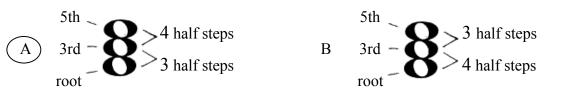
	CSMTA Achievement Day	Terms&Signs	Level 2	Practice 2	<u>Piano</u>	Page 2 of 2
4.	For each sign and symbol, ch	noose the correct	name from	n below.		(8x4pts=32)
	a. <u>C</u>	d. 7	<u>A</u>		g. ff _E	·
	ь. pp	e. > or ^	F		h0	<u>.</u>
	c <u>B</u>	f. <i>rit.</i> _ <u>н</u>	[
	A. eighth rest	D. piar	nissimo	C	B. tenuto	
	B. crescendo	E. forti	ssimo	H	I. ritardand	0
	C. eighth note	F. acce	ent			

5. For each sign and symbol, choose the correct meaning from below. (8x3pts=24)





2. Which chord is the **minor** chord? Circle A or B.



(3)


Match each tempo marking with its description. Then write the tempo markings from slowest to fastest on the lines given. (A~D 4x3pts=12, order 3 no partial points, total 15)

<u>B</u> Andante	A. medium tempo
<u>D</u> Allegretto	B. walking speed
AModerato	C. at ease, slowly
<u> </u>	D. more lively than Moderato

Adagio	Andante	Moderato	Allegro
slowest ←			→fastest

	CSMTA Achievement Day	Terms&Signs	Level 3	Practice 2	<u>Piano</u>	Page 2 of 2
4.	Match the terms with their d	efinitions.				(10x4pts=40)
	A. 4 consecutive notes v	with a pattern of w	hole step,	_	<u>I</u>	natural minor scale
	whole step, half step			-	F	key
	B. A scale with 5 notes			-	G	_ phrase
	C. A scale with a pattern of 'whole-whole-half-whole-			B	_ pentascale	
	whole-whole-half'			_	<u>E</u>	D.C. al Fine
	D. Broken chord played	in a continuous m	nanner	-	<u>A</u>	_ tetrachord scale
	E. Return to the beginning	ing, and end at Fin	ie	-	D	_ arpeggio
	F. Tonal center of a cor	nposition		_	<u>J</u>	key signature
	G. Musical sentence			_	<u> </u>	_ major scale
	H. Play one octave high	er or lower than w	ritten	-	<u>H</u>	_ 8 va
	I A scale with a patter	n of 'whole-half-w	vhole-who	le-		

- I. A scale with a pattern of 'whole-half-whole-wholehalf-whole-whole'
- J. A group of accidentals at the beginning of each system



6. Circle one correct answer in each parenthesis.

Each major key and its relative minor key share the same ($\underline{\text{time key}}$) signature. The first note of the minor key is the ($\underline{5^{\text{th}}}$) note of the major key.

(2x3pts=6)

	CSMTA Achieve	ement Da	y Name : _			Tea	cher code:
	Terms&Signs	Level 4	Practice 2	<u>Piano</u>		Page 1 of 2	Score :
1.	Write the following	ng tempo	markings in	the order of slo	west to faste	st.	(4x4pts=16)
	Alle	egro	Adagio	Vivace	Mode	<i>erato</i>	
				<u>A1</u>			
2.	Write the measure $1 2$			tin which they			
	45	6	<u>10</u> <u>11</u>	_			
	<u>6</u> 2' -		% 2 ■	3		4. 	1
		6		∲ ?		8	
	År r		ф Е		11	2	

3. Match each term with its correct meaning, by writing the correct letter next to the term.(6x4pts=24)

J

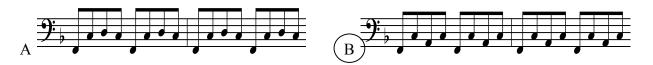
Ť

D.S. al Coda

A. A chord with the root on the bottom	<u> </u>
B. A group of accidentals at the beginning of each system	<u> </u>
C. To play a composition in a different key	<u>D</u> imitation
D. Restatement of a melody in different voices	<u>A</u> root position
E. To write a new piece	<u>B</u> key signature
F. Two part form (A-B)	<u> E </u>

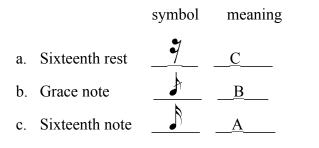
CSMTA Achievement Day Terms&Signs Level 4 Practice 2 Piano Page 2 of 2

4. Which one of the following two examples is "Alberti bass" Circle A or B. (3)



5. Draw the symbol and choose the meaning.

(6x3pts=18)



Symbol choices

7 J J

Meaning choices

A. four of these equal one quarter note

B. an ornament note that has little time value

C. four of these equal one quarter rest

6. Match each Italian word with its correct meaning.

(7x4pts=28)

<u>A</u> a tempo	A. return to the original tempo
dolce	B. little
<u> </u>	C. ending
<u> E non</u>	D. sweetly
G meno mosso	E. not
<u>C</u> coda	F. play one octave higher or lower than written
<u>B</u> poco	G. less motion

7. Match each tempo marking with its description.

(2x3pts=6)

<u> </u>	Vivace	A. a modification of "Andante"
A	Andantino	B. quick, very lively


	CSMTA Achievement Day Nam	ne :		Teac	cher code:
	Terms&Signs Level 5 Practic	e 2 Piano	Ī	Page 1 of 2	Score :
1.	Choose the definition for each temp	oo marking.			(3x3pts=9)
	A. quick, very livelyB. very broad and slowC. very fast, rapid	B A C	_ Largo _ Vivace _ Presto		
2.	Draw a stem on every note.	1			(3)
		0 0	0 P		
	*Whe	en a note is on the	e middle line or	higher, the	stem goes down.
3.	What is the name of a form in two	parts (A-B)? _	binary (form))	(3)
4.	Match the following terms with def	initions.			(4x3pts=12)
	D ternary	A. each voice i	mitates the first	voice	
	<u>B</u> improvise	B. making up p	pieces as you pla	ıy	
	A canon	C. a chord not	in root position		
	<u> </u>	D. A-B-A form	n (three part form	n)	
5	Write the following tempo marking	s in the order of	slowest to faster	t	(5··2=ta=10)
5.	Andante Vivace	s in the order of s Presto	Largo		(5x2pts=10)
		Allegro		Prest	

CSMTA Achievement Day Terms&Signs Level 5

vel 5 Practice 2 Piano

Page 2 of 2

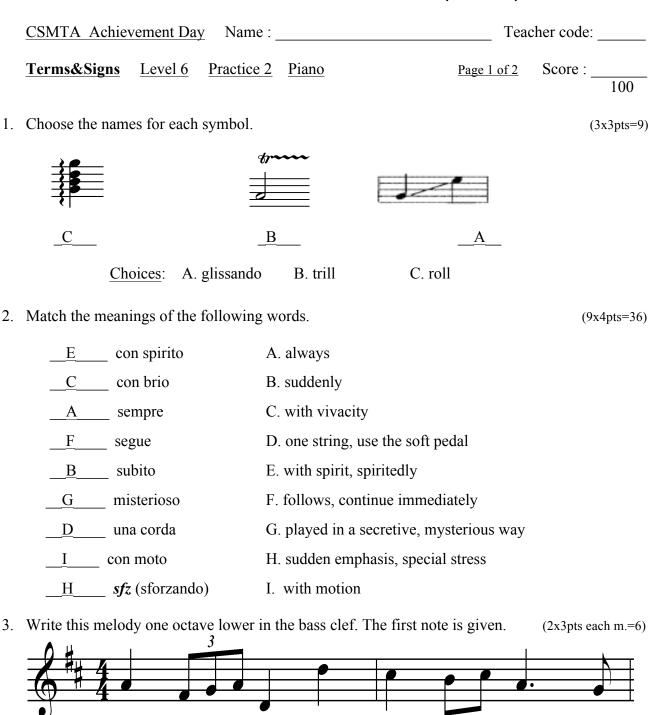
6. Write the name for the chord built on each scale degree (tonic, dominant, etc.). (13x3pts=39) Write the Roman numerals underneath.



7. Match the meanings of the following Italian words.

(8x3pts=24)

<u> </u>	_ vivo	A. marked, stressed
<u>D</u>	_ <i>ppp</i> (pianississimo)	B. lively
<u> </u>	_ poco a poco	C. more
<u> </u>	_ più	D. very, very soft
F	maestoso	E. gradually faster
<u> </u>	_ accelerando	F. majestic, stately
<u>H</u>	_ con	G. little by little
<u>A</u>	_ marcato	H. with



c. A-B-A-C-A-B-A

(3)

d. A-B-C-A-B-C

4. What is the structure of a rondo form? Choose one answer. c

b. A-A-B-B

a. A-B-A

CSMTA Achievement Day Terms&Signs Level 6 Practice 2 Piano Page 2 of 2

5. Choose the correct description for each tempo marking. (4x4pts=16)

- a. Larghetto <u>C</u> A. a very slow tempo
- b. Presto <u>B</u> B. very fast, rapid
- c. Lento <u>A</u> C. slightly faster than largo
- d. Grave <u>D</u> D. slow, serious, solemn
- 6. Which musical example has the syncopation? Circle A or B.



(3)




- 7. Write the missing names and Roman numerals. (7x3pts=21)leading sub sub super tonic dominant dominant mediant tonic mediant tone I ii iii IV V vi vii°
- 8. Circle one correct answer in each parenthesis. (2x3pts=6)
 Each major key and its parallel minor key share the same

(tonic) key signature). They have the (same different) key signature.

CSMTA Achievement Day Name	:	Teacher code:
Terms&Signs Level 7 Practice 2	<u>Piano</u>	<u>Page 1 of 2</u> Score : 100



2. Write the name for the chord built on each scale degree (tonic, dominant, etc.). (12x3pts=36) Write the Roman numerals underneath.



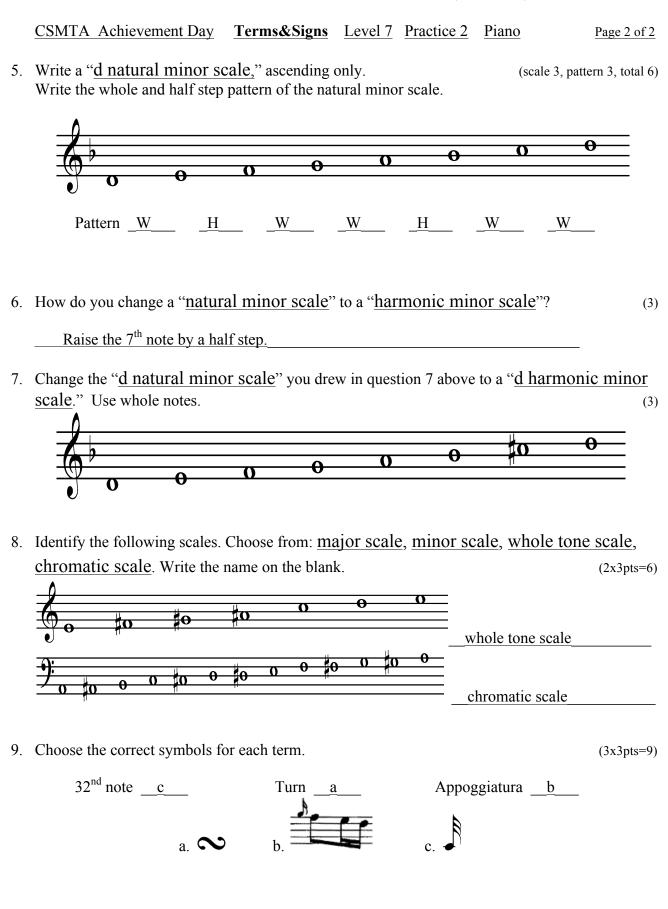
3. Are these sets of notes enharmonically the same or not? Circle YES or NO for each set. (3x3pts=9)

C sharp / D flat	F sharp / G flat	B flat / B sharp
YES NO	YES NO	YES NO

4. Match the meanings of the following Italian words.

(8x3pts=24)

<u> </u>	A. in the style of a march
<u>A</u> alla marcia	B. heavy, ponderous
D rallentando	C. 3 strings (release soft pedal)
<u>B</u> pesante	D. growing slower and slower
F scherzando	E. return to the beginning tempo
<u> </u>	F. playfully, in a joking manner
<u>H</u> cantando	G. much, very
<u> </u>	H. singing, smooth and flowing




	CSMTA Achievement Day Nam	e :		Teacher o	code:
	Terms&Signs Level 8 Practice	<u>2</u> <u>Piano</u>	Page 1	of 2 Sco	re : 100
1.	Match the meanings of the following	ng Italian words.			(8x4pts=32)
	<u>B</u> brilliante	A. light, airy			
	<u>D</u> smorzando	B. brilliant, showy	r		
	<u> </u>	C. with expression	, expressively		
	<u> </u>	D. dying away			
	<u>A</u> leggiero	E. with special em	phasis		
	<u> </u>	F. simply			
	<u>H</u> sostenuto	G. gracefully, eleg	antly		
	<u> </u>	H. sustained, prolo	onged		
2.	Write the missing Roman numerals				(8x3pts=24)
	∧ µ	0	Θ	β	8
				ß	•
	● <u>I</u> ii	<u>iii</u> IV	_ <u>V</u>	vi	_vii°
		8	 ∦8 8		8
		Ŏ			
		IIiv	V	<u>VI</u>	_vii°

3. Circle the correct answers within the parenthesis to complete the sentences.

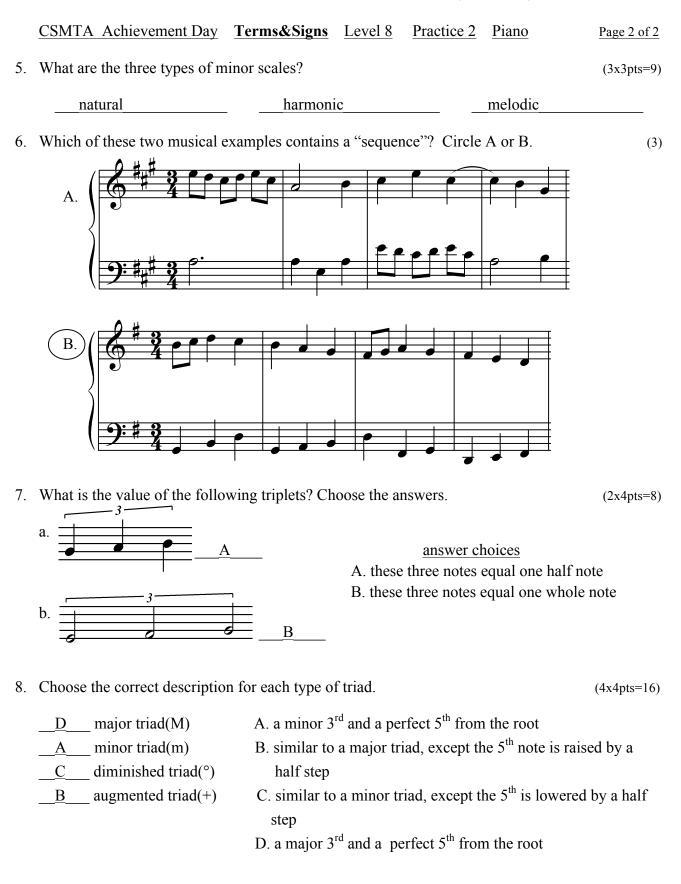
A melodic minor scale has an ascending and a descending portion. To make a natural minor scale into a melodic minor, raise the ($[3^{rd} and 4^{th}]$, $[6^{th} and 7^{th}]$) notes by one half step when ascending, and lower those notes by one half step when descending.

(4)

4. Write a "<u>b melodic minor scale</u>, ascending and descending." (4) Use whole notes.

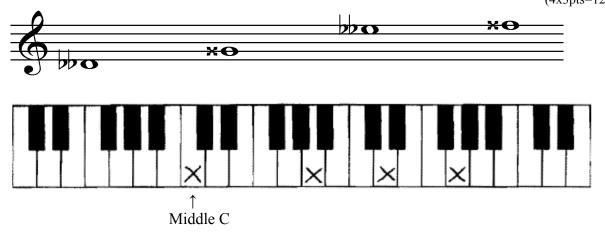






	<u>CSMTA Achievement Day</u> Name : Te		Teacher code:		
	<u>Terms&Signs</u> <u>I</u>	Level 9 Practice 2	<u>Piano</u>	Page 1 of 3	Score :
1.	What is this sign?	Peo. *	pedal marking		(3)
2.	<u>name</u>	ng signs with their 1 <u>definition</u>	names and definitions name choices	a. double sharp	(4x3pts=12)
	p _ <u>b</u>	<u> </u>		b. double flat	
	X <u>a</u>	<u>d</u>	definition cho	ices	
				note by one whole note by one whole s	1

3. Mark X on the keyboard to show which keys are supposed to be played for the following notes. (4x3pts=12)




(4)

(3)

4. Define "diatonic scale."

A scale with seven different notes.

5. Which scale is a diatonic scale? Circle A or B.



Copyright © 2014 by Colorado State Music Teachers Association

CSMTA Achievement Day Terms&Signs Level 9 Practice 2 Piano Page 2 of 3

6. Write <u>three</u> names of <u>meter type</u> in the boxes marked with ◊. (11x3pts=33)
Write <u>two</u> names of <u>beat type</u> in the boxes marked with ►. Choose the words from below.

And fill in the boxes A~F with the names that describe the combination of beat type and meter type.

Word choices : simple, triple, compound, quadruple, duple,

	Meter				
Beat	2 beats per measure	3 beats per measure	4 beats per measure		
	◊ duple	triple	◊ quadruple		
divisible into 2 equal	A	B	c		
parts	simple	simple	simple		
▶ simple	duple	triple	quadruple		
divisible into 3 equal	D	E	F		
parts	compound	compound	compound		
▶ compound	duple	triple	quadruple		

Identify the beat and meter types of the song below.
 Use the letters A~F in the boxes in question 6 above to answer.



(3)

8. Below is a C major scale with triads in each scale degree. Circle all the <u>primary</u> chords. (3)

Copyright $\ensuremath{\mathbb{C}}$ 2014 by Colorado State Music Teachers Association

	CSMTA Achievement Day	Terms&Signs Level 9 Practice 2 Piano	Page 3 of 3
9.	Match the meanings of the fo	llowing Italian words.	(9x3pts=27)
	<u> </u>	A. but	
	attacca	B. in an energetic manner, with energy	
	<u> </u>	C. without	
	<u>B</u> energico	D. begin the next section without pause	
	<u>H</u> non troppo	E. "robbed," elasticity of pulse	
	<u> </u>		
	<u>I</u> legatissimo	G. forcefully, with force	
	<i>fz</i> (forzando)	H. not too much	
	<u> </u>	I. very smoothly and evenly	


	CSMTA Achievement Day Name	e:	Teach	er code:
	Terms&Signs Level 10 Practice	<u>2</u> <u>Piano</u>	Page 1 of 2	Score :
1.	Define " <u>cadence</u> ."			(4)
	An ending of a phrase, section, or m The chord progression that provides			
2.	Choose the correct answers.			(4x4pts=16)
	<u>A</u> Authentic Cadence	A. It sounds like an ending.	V→I	
	C Half cadence	B. It sounds unexpected. V	\rightarrow anything ex	cept I.
	<u>B</u> Deceptive cadence	vi is most common.		
	Plagal cadence	C. It sounds like music is s	till continuing	. I→V
		D. It sounds like an ending	. IV→I (Amer	n cadence)
3.	Match the meanings of the following	g Italian words.		(10x3pts=30)
	<u> </u>	A. playfully, merrily		
	agitato	B. growing slower		
	<u> </u>	C. with fire, passionately		
	<u> </u>	D. agitated, excited		
	<u>I</u> ben (or bene)	E. the same		
	<u>H</u> tranquillo	F. in a resolute, decided style	2	
	<u> </u>	G. flying, light, swift		
	Ballargando	H. tranquilly, calmly, quietly	r	
	<u>A</u> giocoso	I. well, good		
	<u>J</u> stringendo	J. hastening, accelerating rap	idly with a cre	escendo

4. What are the names of three parts or sections of a Sonata-Allegro form?

Exposition	Development	Recapitulation
first section	middle section	last section

(3x3pts=9)

CSMTA Achievement Day Terms&Signs Level 10 Practice 2 Piano Page 2 of 2



5. Write the name for each modal scale.

6. Match each type of seventh chord to its definition.

(5x4pts=20)

Minor 7^{th} (m7) A. minor triad + minor 7^{th} А Diminished 7^{th} (°7) В B. diminished triad + diminished 7^{th} Major 7th (M7) C. major triad + major 7th С Half-diminished 7th (^ø7) D. major triad + minor 7^{th} Е D Major-minor 7th (Mm7) E. diminished triad + minor 7^{th}

	CSMTA Achievement Day Name :	Teacher code:		
	Terms&Signs Level 11 Practice 2 Piano	Page 1 of 3	Score :	
1.	What does "counterpoint" ("contrapuntal") mean?		(3)	
	Two or more equally important lines sounding together.			

2. Which music example has more counterpoint? Circle A or B.







3. Define "modulation."


(3)

(3)

The shift (change) of tonal center that takes place within a section or movement (within a composition).

CSMTA Achievement Day Terms&Signs Level 11 Practice 2 Piano Page 2 of 3

4. Write the figured bass symbols for the C major 7th chord and its inversions.



5. For each symbol, circle the correct way of playing, A or B.

(2x3pts=6)

(3x3pts=9)

(4x3pts=12)



6. Do the following statements describe "modulation" or not? Circle YES or NO.

*Changing major to minor is a change of mode, not key. The tonal center stays in C.

7. Explain "monophony" and "polyphony."

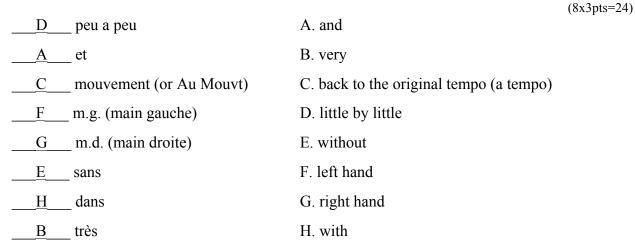
(3)


Monophony is an unaccompanied single line or melody. Polyphony is two or more lines or melodies sounding simultaneously.

	CSMTA Achievement Day Ter	ms&Signs Leve	<u>111</u> <u>F</u>	Practice 2	<u>Piano</u>	Page 3 of 3
8.	Match the meanings of the follow	ing words.				(9x4pts=36)
	<u> B </u> tanto	A. very little				
	<u> </u>	B. as much				
	<u> </u>	C. exact, corr	ect temp	00		
	D perdendosi	D. dying awa	y			
	<u>I</u> comodo	E. march-like				
	<u>H</u> assai	F. the theme				
	<u> </u>	G. largely, bro	oadly			
	<u> </u>	H. very				
	<u>A</u> pochissimo	I. comfortabl	e			
 9. Fill in the blanks. The major-minor 7th chord is made of a major triad and a <u>minor</u> 7th. The cadence with the progression of "I→V" is called a <u>half</u> cadence. "Giocoso" means <u>playfully</u>. The modal scale played 'F-G-A-B-C-D-E-F' is called <u>Lydian</u>. 					(4x4pts=16)	
10	. Define "non-chord tone."					(3)
	The tone that doesn't belong to th	e chord				
11	. What is the term when notes have staccato marks?po	a slur AND rtato	9 :		¥ - 7	(2x3pts=6)
	How is it played?Play slight	y detached withir	<u>a slur.</u>			

CSMTA Achie	vement Day	Name :		Teacher code:
<u>Terms&Signs</u>	Level 12	Practice 2	<u>Piano</u>	$\frac{\text{Page 1 of 2}}{100} \text{Score :} $

1. For the following French words, select the correct definition and write the letter on the line.





3. For the following Italian words, select the correct definition and write the letter on the line.

(5x4pts=20)

<u>A</u>	_ quasi	A. as if, nearly
<u>D</u>	_ con sordina	B. an alternate version
<u> </u>	_ossia	C. then, thereafter
<u> </u>	_ poi	D. with mute
E	_affettuoso	E. with affection, very expressively

4. Circle A or B for the correct way of playing the mordent below.

(3)



Copyright © 2014 by Colorado State Music Teachers Association

	<u>CSMTA Achievement Day</u> <u>Terms&Signs</u> <u>Level 12</u> <u>Practice 2</u> <u>Piano</u> <u>Page</u>	2 of 2						
5.	Select the correct definition for each type of modulation and write the letter on the line. (3x4p <u>A</u> Direct modulation <u>C</u> Monophonic modulation <u>B</u> Common chord modulation	ts=12)						
	A. A phrase ends in one key, and the next phrase starts in a different key.B. A chord that is common to both keys is used.C. A single line is used to connect the end of one key to the beginning of another.							
6.	What do the following German words mean? (2x4	pts=8)						
	Dur <u>major</u> Moll <u>minor</u>							
7.	7. For each non-chord tone, select the correct definition and write the letter on the line. $(4x3pts=12)$							
	<u>B</u> suspension <u>A</u> neighboring tone							
	D appoggiatura passing tone							
A. A tone that is approached by step and left by a step in opposite direction.B. A chord tone that is suspended to the next chord, then goes down by a step.C. A tone that is approached by step and left by a step in the same direction.D. A tone that is approached by a leap and left by a step.								
8.	Are the following sentences true or false? Circle one. (3x4p	ts=12)						
a. If the piece starts in G major and ends in e minor, a modulation has occurred. True False								
ł	b. "Largamente" means "growing slower." True (False	\rightarrow						
C	c. Polyphony means single line without accompaniment. True False							