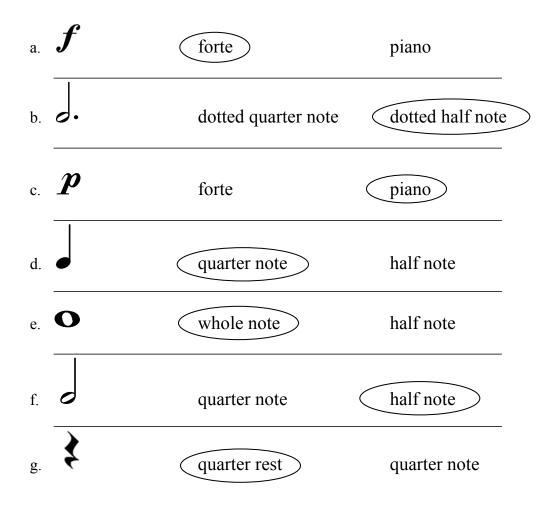
CSMTA Achievement Da	ay Name :	Teac	her code:
Terms&Signs Prep E	Practice 2 Bass Clef	Page 1 of 2	Score :
Circle the correct answer.	box	x measure	(8x5pts=40
b	repeat sign	double bar line	- > -
c. •	double bar line	repeat sign)
d.	slur	tie	_
e. 9:	treble clef	bass clef	
f. 4	speed signature	time signature	<u> </u>
g.	staff	double bar	_
h.	bar line	double bar line	
What does p mean? C	ircle the correct answer.	Loud Soft	

CSMTA Achievement Day Terms&Signs Prep Practice 2 Bass Clef Page 2 of 2




(7x4pts=28)



4. Name these notes.

(4x5pts=20)



5. Fill in the blank.

(2x4pts=8)

The staff has <u>5</u> lines and <u>4</u> spaces.

CSMTA Achievement Day		ay Name:	Name :		Teacher code:	
Terms&Signs	Level 1	Practice 2	Bass Clef	Page 1 of 2	Score:	

1. Circle one answer in each parenthesis.

(2x4pts=8)

100

A half step is a distance from one key to the <u>nearest</u> hey on the keyboard.

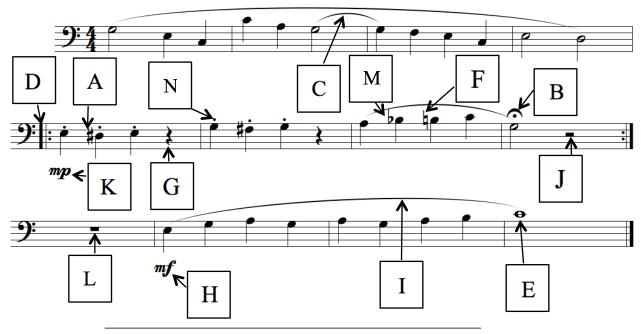
A whole step is <u>(two)</u> three half steps.

2. Write mf f p mp in the order of softest to loudest.

(4x3pts=12)

3. Write the correct letter to match the correct name to the symbol.

(14x4pts=56)



A. Sharp

F. Natural

K. Mezzo piano

B. Fermata

- G. Quarter rest
- L. Whole rest

C. Tie

- H. Mezzo forte
- M. Flat

D. Repeat sign

I. Slur

N. Staccato

E. Whole note

J. Half rest

CSMTA Achievement Day Terms&Signs Level 1 Practice 2 Bass Clef Page 2 of 2

4. Match the meanings to the symbols.

(6x4pts=24)

A a pause, or hold

____C___ lower a half step

B____ play detached

___<u>E</u>___ raise a half step

D play smoothly connected

<u>F</u> moderately loud

A. 🔼

В.

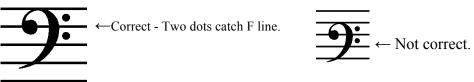
C.

D.

E.

F. **m**

	CSMTA Achievement Day Name :	Teacher code:
	Terms&Signs Level 2 Practice 2 Bass Clef	Page 1 of 2 Score:
1.	For each sign and symbol, choose the correct name from below.	(8x3pts=24)
	a.	g. ff _E
	b. pp _ D _ e. > or ^ _ F	h. <u>G</u>
	c <u>B</u> f. <i>rit</i> <u>H</u>	
	A. eighth rest D. pianissimo	G. tenuto
	B. crescendo E. fortissimo	H. ritardando
	C. eighth note F. accent	
2.	Which of the two tempo markings below is faster? Circle one. Allegro Andante	(2)
3.	Draw a bass clef.	(2)



CSMTA Achievement Day Terms&Signs Level 2 Practice 2 Bass Clef Page 2 of 2

4. Match the terms with the definitions or symbols.

(10x4pts=40)

I interval

A. they indicate the volume of music

F Allegro

B. a musical sentence

C Andante

C. a walking speed

B phrase

D.

H____ staccato

E. speed of music

__<u>D</u>___ fermata

F. lively and quickly

<u>E</u> tempo

- G. # | | | |
- <u>G</u> accidentals
- Н.

__J___legato

- I. distance between two notes
- A dynamic signs
- J. play smoothly connected
- 5. For each sign and symbol, choose the correct meaning from below.

(8x4pts=32)

- a. **#**_<u>F</u>__
- d. *rit*. <u>C</u>___
- g. <u>G</u>

- _{b.} **pp** _E
- e. <u>A</u>

- c. > or ^ <u>B</u>
- f. 7 <u>H</u>
- A. half of a quarter note
- D. gradually softer
- G. gradually louder

- B. stress, or play louder
- E. very soft
- H. half of a quarter rest

- C. gradually slow down
- F. very loud

	CSMTA Achievement Day Name :	Teacher code:
	Terms&Signs Level 3 Practice 2 Bass Clef	Page 1 of 2 Score:
1.	Match the signs with their names.	(6x4pts=24)
	_ <u>E</u>	70
	<u>F</u> <u>B</u>	2
	_ <u>D</u>	\mathbf{c}
	A. ledger line B. 1 st and 2 nd ending C. common time D. cut time (Alla breve)	E. triplet F. dotted quarter note
2.	Match the terms with their definitions.	(8x4pts=32)
	A. Gradually softer	<u> </u>
	B. A scale with 5 notes	<u>F</u> major scale
	C. A group of accidentals at the beginning of each system	H phrase
	D. A scale with a pattern of 'whole-half-whole-whole-	_B pentascale
	half-whole'	<u> </u>
	E. Play one octave higher or lower than written	C key signature
	F. A scale with a pattern of 'whole-whole-half-whole-	_D natural minor scale
	whole-whole-half'	A decrescendo
	G. Return to the beginning, and end at <i>Fine</i>	
	H. Musical sentence	

CSMTA Achievement Day Terms&Signs Level 3 Practice 2 Bass Clef Page 2 of 2





- 4. Match each tempo marking with its description. (A~D 4x4pts=16, order 3 no partial points, total 19) Then write the tempo markings from slowest to fastest on the lines given.
 - B Andante A. medium tempo
 D Allegretto B. walking speed
 A Moderato C. at ease, slowly

5. Circle one correct answer in each parenthesis.

(2x3pts=6)

(3)


Each major key and its relative minor key share the same ($\underline{\text{time (key)}}$) signature. The first note of the minor key is the ($\underline{5}^{\text{th}}$) note of the major key.

D. more lively than Moderato

6. Circle the correct answer.

C Adagio

(4x4pts=16)



CSMTA Achievement Day Name : _____ Teacher code: _____ Score: ___ Terms&Signs Level 4 Practice 2 Bass Clef Page 1 of 2 1. Match each Italian word with its correct meaning. (7x4pts=28)A. less motion meno mosso B little D dolce C simile C. continue in a same manner G ottava (8va) D. sweetly E. return to the original tempo B poco F coda F. ending G. play one octave higher or lower than written $\underline{\mathbf{E}}$ a tempo 2. Write the measure numbers in the order in which they would be played in this piece. (4) 1 2 3 4 5 6 7 8 9 2 3 4 5 6 10 11

B. quick, very lively

A. a modification of "Andante"

(2x4pts=8)

3. Match each tempo marking with its description.

A Andantino

_B___ Vivace

Page 2 of 2

CSMTA Achievement Day Terms&Signs Level 4 Practice 2 Bass Clef

4. Match each term with its correct meaning, by writing the correct letter next to the term.(5x4pts=20) A. Two part form (A-B) <u>A</u> binary E imitation B. To write a new piece C. A group of accidentals at the beginning of each system B compose D. To play a composition in a different key D transpose E. Restatement of a melody in different voices C key signature 5. Draw the symbol and choose the meaning. (6x4pts=24)symbol Symbol choices meaning B Meaning choices a. Sixteenth rest b. Grace note c. Sixteenth note A. four of these equal one quarter note B. an ornament note that has little time value C. four of these equal one quarter rest 6. Write the following tempo markings in the order of slowest to fastest. (4x4pts=16)Adagio Vivace Allegro Moderato Adagio Moderato Allegro Vivace

1.

Presto

CSMTA Achievement Day Name :	Te	eacher code:
Terms&Signs Level 5 Practice 2 B	ass Clef Page 1 of 2	Score :
Match the meanings of the following Italia	n words.	(11x4pts=44)
<u>C</u> e	A. more	
<u>H</u> con	B. gradually faster	
<u> </u>	C. and	
K fp (forte piano)	D. in a singing manner	
<u>F</u> maestoso	E. lively	
_B accelerando	F. majestic, stately	
<u>J</u> un	G. marked, stressed	
D cantabile	H. with	
_A più	I. very, very soft	
_E vivo	J. a	
<u>G</u> marcato	K. loud followed by soft	

2. Write the following tempo markings in the order of slowest to fastest. (5x4pts=20)

Allegro Largo Andante Allegro Presto slowest ←----→fastest



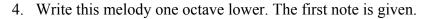
*When a note is on the middle line or higher, the stem goes down.

Vivace


CSMTA Achievement Day Terms&Signs Level 5 Practice 2 Bass Clef Page 2 of 2 4. Match the following terms with definitions. (3x5pts=15)A. each voice imitates the first voice B improvise __C___ ternary B. making up pieces as you play C. A-B-A form (three part form) A canon Choose the definition for each tempo marking. 5. (3x4pts=12)C Largo A. quick, very lively <u>B</u> Presto B. very fast, rapid C. very broad and slow _A___ Vivace 6. What is the name of a form in two parts (A-B)? binary (form) (5)

	CSMTA Achievement Day Na	me :	Tea	cher code:
	Terms&Signs Level 6 Pract	ice 2 Bass Clef	<u>Page 1 of 2</u>	Score :
1.	Which musical example has the sy	_		(4)
	A. 9: # 3	Minuet,	WoO10, No.2 by Lud	wig van Beethoven
	B. Alleg	gro con brio from Symphony No.	25, K183 by Wolfgar	ng Amadeus Mozart
2.	Match the meanings of the follow	ing words.		(8x4pts=32)
	<u>E</u> con moto	A. follows, continue im	mediately	
	<u>G</u> subito	B. played in a secretive	, mysterious way	
	<u>F</u> sempre	C. with vivacity		
	C con brio	D. sudden emphasis, sp	ecial stress	
	B misterioso	E. with motion		
	<u>D</u> sfz (sforzando)	F. always		
	<u>H</u> con spirito	G. suddenly		
	_Asegue	H. with spirit, spiritedly	у	
3.	Choose the correct description for	each tempo marking.		(4x4pts=16)
	a. Larghetto <u>D</u>	A. slow, serious	, solemn	
	b. Grave <u>A</u>	B. very fast, rap	id	
	c. Presto <u>B</u>	C. a very slow to	empo	
	d. Lento <u>C</u>	D. slightly faste	r than largo	

CSMTA Achievement Day Terms&Signs Level 6 Practice 2 Bass Clef Page 2 of 2

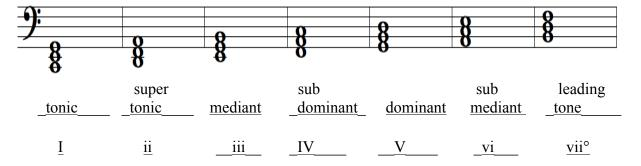


(2x3pts each m.=6)



5. Write the missing names and Roman numerals.

(7x3pts=21)



6. What is the structure of a rondo form? Choose one answer. a

(4)

- a. A-B-A-C-A-B-A
- b A-A-B-B
- c. A-B-A
- d. A-B-C-A-B-C

7. Circle one correct answer in each parenthesis.

(2x4pts=8)

Each major key and its parallel minor key share the same

key signature). They have the (same (different) key signature. tonic

8. Choose the names for each symbol.

(3x3pts=9)



A. trill Choices: B. glissando


CSM1A Ac	nievement Day	Name : _			I each	ner code:
Terms&Sign	<u>1s Level 7 P</u>	ractice 2 <u>F</u>	Bass Clef		Page 1 of 2	Score :
Choose from	Collowing scales: major scales me on the blank	, minor sca	ale, whole to	ne scale, chr	omatic sca	(2x3pts=6)
9:	#o #o	#0	0 0		vhole tone so	cale
); o #o	0 0	0 0	# 0 0 #0	_ O	hromatic sca	ale
	ne for the chore		ch scale degre	e (tonic, domin	nant, etc.).	(12x3pts=36
0: 0	0	Ω	8	⊥ #8	8	#8
78	8	_8	Ŏ	110		11
tonic	super tonic	mediant	sub dominant	dominant	sub mediant	leading tone
<u>i</u>	<u>ii°</u>	<u>III</u>	iv	<u>V</u>	VI	<u>vii</u> °
Match the mo	eanings of the f	following Ita	ılian words.			(7x3pts=21
<u>F</u>	tempo primo		A. anima	ted, with spirit		
<u> </u>	molto		B. playfu	lly, in a joking	manner	
<u>G</u>	rallentando		C. much,	very		
<u> </u>	cantando		D. heavy	, ponderous		
<u>B</u>	scherzando		E. singing	g, smooth and	flowing	
<u>D</u>	pesante		F. return	to the beginning	ng tempo	
A				\mathcal{E}		

CSMTA Achievement Day Terms&Signs Level 7 Practice 2 Bass Clef Page 2 of 2 4. For the symbol below, circle the correct way of playing, A or B. (4) 5. Are these sets of notes enharmonically the same or not? (3x4pts=12)Circle YES or NO for each set. C sharp / D flat F sharp / G flat B flat / B sharp YES NO NO 6. Choose the correct symbols for each term. (3x3pts=9)32nd note c Turn Turn b Appoggiatura a 7. Write a "d natural minor scale," ascending only. (scale 3, pattern 3, total 6) Write the whole and half step pattern of the natural minor scale. Pattern W Н Н W W W W 8. How do you change a "natural minor scale" to a "harmonic minor scale"? (3) Raise the 7th note by a half step. 9. Change the "d natural minor scale" you drew in question 7 above to a "d harmonic minor scale." Use whole notes. (3) \mathbf{O} \mathbf{o} O O

	CSMTA Achiev	rement Day	Name:			Tea	cher code:
	Terms&Signs	Level 8 P	ractice 2	Bass Clef		Page 1 of 2	Score :
1.	Choose the corre	ect description	on for each	n type of triad.			(4x4pts=16)
			B. sir ha C. si		triad, except triad, exce	ot the 5 th note	is raised by a bwered by a half
2.	Which of these t	wo musical	examples	contains a "sequ	uence"? Cir	cle A or B.	(3)
	A. 9:## B. 9:#4	34					
3.	Write the missin	g Roman nu	merals.				(8x3pts=24)
	9 8	8	8	8	8	8	8
	I	ii	_iii_	IV	_V	vi	_vii°_
	9.8	8	8	8	#8	8	#8
	_ <u>i</u>	ii°	_ <u>III</u>	<u>iv</u>	V	_ <u>VI</u>	_vii°_
4.	What are the three	ee types of n		es? harmonic		melodic	(3x3pts=9)
				nai mome		includic	

CSMTA Achievement Day Terms&Signs Level 8 Practice 2 Bass Clef Page 2 of 2

5. Write a "b melodic minor scale," ascending and descending. Use whole notes. (4)



6. Circle the correct answers within the parenthesis to complete the sentences.

A melodic minor scale has an ascending and a descending portion. To make a natural minor scale into a melodic minor, raise the ($[3^{rd}]$ and $[6^{th}]$) notes by one half step when ascending, and lower those notes by one half step when descending.

7. What is the value of the following triplets? Choose the answers.

(2x4pts=8)

(4)



answer choices

- A. these three notes equal one half note
- B. these three notes equal one whole note
- 8. Match the meanings of the following Italian words.

(8x4pts=32)

- <u>B</u> brilliante
- A. light, airy
- __D___ smorzando
- B. brilliant, showy
- <u>F</u> semplice
- C. with expression, expressively
- <u>G</u> grazioso
- D. dying away
- _A___ leggiero
- E. with special emphasis
- <u>C</u> espressivo
- F. simply
- <u>H</u> sostenuto
- G. gracefully, elegantly
- E rinforzando
- H. sustained, prolonged

	CSMTA Achievement Day Name : Teacher code: _			cher code:
	Terms&Signs Level 9 Practice 2	Bass Clef	<u>Page 1 of 3</u>	Score :
1.	Match the meanings of the following	g Italian words.		(9x3pts=27)
	F morendo	A. but		
	D attacca	B. in an energetic m	anner, with energy	
	C senza	C. without		
	B energico	D. begin the next sec	ction without pause	
	<u>H</u> non troppo	E. "robbed," elastici	ty of pulse	
	E rubato	F. dying away		
	I legatissimo	G. forcefully, with for	orce	
	<u>G</u> fz (forzando)	H. not too much		
	<u>A</u> ma	I. very smoothly and	d evenly	
2.	Define "diatonic scale."			(4)
	A scale with seven different nor	tes.		
3.	Which scale is a diatonic scale? Circ	ele A or B.		(4)
	A -0.	- 4	- 0 #o º	∄o o
	7 0 #0 0 O	o o po	0 HO 2	<u>†1</u>
	B	#0	to to	0_
	ア 。 # o # o	o ‡o	11	
4.	Below is a C major scale with triads	in each scale degree.	Circle all the <u>primar</u>	y chords. (4)
	y 0 8	8	8	8
	(\$) 8 8	(0)	<u> </u>	

CSMTA Achievement Day Terms&Signs Level 9 Practice 2 Bass Clef Page 2 of 3

5. Write <u>three</u> names of <u>meter type</u> in the boxes marked with ◊. Write <u>two</u> names of <u>beat type</u> in the boxes marked with ▶. Choose the words from below.

(11x3pts=33)

(4)

And fill in the boxes A~F with the names that describe the combination of beat type and meter type.

Word choices: triple, simple, compound, duple, quadruple

	Meter				
Beat	2 beats per measure	3 beats per measure \$\delta\$ triple	4 beats per measure		
divisible into 2 equal parts ► simple	a simple duple	simple triple	c simple quadruple		
divisible into 3 equal parts ▶ compound	compound duple	compound triple	compound quadruple		

6. Identify the beat and meter types of the song below.
Use the letters A~F in the boxes in question 1 above to answer.



Answer : __A____

7. Match the following signs with their names and definitions.

name definition name choices

a. double flat

b c b. double sharp


CSMTA Achievement Day Terms&Signs Level 9 Practice 2 Bass Clef

definition choices

- c. Raise a note by one whole step
- d. Lower a note by one whole step
- 8. Give an enharmonic spelling for the following notes.


(3x4pts=12)

Page 3 of 3



	CSMTA Achievement Day N	fame :	Tea	cher code:
	Terms&Signs Level 10 Prac	tice 2 Bass Clef	Page 1 of 2	Score :
1.	Match the meanings of the follow	wing Italian words.		(10x3pts=30)
	_ <u>F</u> risoluto	A. playfully, merrily		
	D agitato	B. growing slower		
	<u>G</u> volante	C. with fire, passionate	ely	
	<u>E</u> L'istesso	D. agitated, excited		
	<u>I</u> ben (or bene)	E. the same		
	<u>H</u> tranquillo	F. in a resolute, decide	d style	
	<u>C</u> con fuoco	G. flying, light, swift		
	B allargando	H. tranquilly, calmly, c	quietly	
	_A giocoso	I. well, good		
	stringendo	J. hastening, accelerati	ng rapidly with a c	erescendo
2.	What are the names of three part Exposition first section	s or sections of a Sonata-Al Development middle section	Recapitular	(3x3pts=9) tionsection
3.	Match each type of seventh chor	d to its definition.		(5x4pts=20)
	_ <u>A</u> Minor 7 th (m7)	A. minor triad	+ minor 7 th	
	<u>B</u> Diminished 7 th (°7)	B. diminished t	riad + diminished	7 th
	<u>C</u> Major 7 th (M7)	C. major triad	⊢ major 7 th	
	$\underline{\underline{E}}$ Half-diminished 7^{th} ($^{\circ}$ 7)	D. major triad -	+ minor 7 th	
	D Major-minor 7 th (Mm7)	E. diminished t	riad + minor 7 th	
4.	Define "cadence."			(4)
	An ending of a phrase, section, of	or movement.		
	The chord progression that provi	des resolution to a phrase.		

CSMTA Achievement Day Terms&Signs Level 10 Practice 2 Bass Clef Page 2 of 2 5. Choose the correct answers. (4x4pts=16)A. It sounds like an ending. $V \rightarrow I$ Authentic Cadence Half cadence B. It sounds unexpected. V→anything except I. C В Deceptive cadence vi is most common. Plagal cadence C. It sounds like music is still continuing. $I \rightarrow V$ D D. It sounds like an ending. IV→I (Amen cadence) 6. Write the name for each modal scale. (7x3pts=21)0 O 0 O Mixolydian



	CSMTA Achievement Day Name : Teacher code:	
	<u>Terms&Signs</u> <u>Level 11</u> <u>Practice 2</u> <u>Bass Clef</u> <u>Page 1 of 3</u> Score : _	100
1.	What does "counterpoint" ("contrapuntal") mean?	(3)
	Two or more equally important lines sounding together.	
2.	Which music example has more counterpoint? Circle A or B.	(3)
	A. Allegro from Sonata, KV545 by Wolfgang Amadeus Mozart	
	B.) Two Part Invention No.9, BWV780 by Johann Sebastian Bach	
3.	Define "modulation."	(3)
	The shift (change) of tonal center that takes place within a section or movement (within a composition).	

CSMTA Achievement Day Terms&Signs Level 11 Practice 2 Bass Clef Page 2 of 3 4. Write the figured bass symbols for the C major 7th chords and its inversions. (4x3pts=12) 2^{nd} inversion 3rd inversion 1st inversion root 6 4 5. For each symbol, circle the correct way of playing, A or B. (2x3pts=6)6. Do the following statements describe "modulation" or not? Circle YES or NO. (3x3pts=9)a. The first movement of a symphony is in C major. The second movement is in F major.-----YES b. The first section of a sonata starts in D major, and ends in A major. NO c. In the piece in ternary form, A section is in C major, and B section is in c minor. YES *Changing major to minor is a change of mode, not key. The tonal center stays in C. 7. Explain "monophony" and "polyphony." (3)

Monophony is an unaccompanied single line or melody. Polyphony is two or more lines or

melodies sounding simultaneously.

	CSMTA Achievement Day	Terms&Signs	Level 11	Practice 2	Bass Clef	Page 3 of 3
8.	Match the meanings of the following words. (9x4pts=					
	B tanto A. very little					
	<u>E</u> marziale	B. as m	B. as much			
	<u>F</u> il tema C. exact, correct tempo					
	perdendosi	D perdendosi D. dying away				
	<u>I</u> comodo	h-like				
	<u>H</u> assai F. the theme					
	<u>C</u> tempo giusto G. largely, broadly					
	<u>G</u> largamente	H. very				
	A pochissimo	I. comf	ortable			
9.	9. Fill in the blanks. The major-minor 7 th chord is made of a major triad and aminor 7 th . The cadence with the progression of "I→V" is called ahalf cadence. "Giocoso" means playfully The modal scale played 'F-G-A-B-C-D-E-F' is called Lydian					
10. Define "non-chord tone." (3) The tone that doesn't belong to the chord.						
11.	What is the term when notes staccato marks?	s have a slur ANI) = -):	\$	(2x3pts=6)
	How is it played? Play slightly detached within a slur.					


CSMTA Achievement Day Name : _____ Teacher code: _____

1. For the following French words, select the correct definition and write the letter on the line.

(6x4pts=24)

- D peu a peu A. and
- __<u>A</u>__ et B. very
- <u>C</u> mouvement (or Au Mouvt) C. back to the original tempo (a tempo)
- B très D. little by little
- F dans E. without
- $\underline{\underline{E}}$ sans F. with
- 2. Write the inversion symbols for the 7^{th} chords below.

(3x4pts=12)



3. For the following Italian words, select the correct definition and write the letter on the line.

(4x4pts=16)

- A quasi A. as if, nearly
- <u>D</u> affettuoso B. an alternate version
- B ossia C. then, thereafter
- 4. Circle A or B for the correct way of playing the mordent below.

(4)



CSMTA Achievement Day Terms&Signs Level 12 Practice 2 Bass Clef Page 2 of 2 5. Select the correct definition for each type of modulation and write the letter on the line. (3x4pts=12)A Direct modulation C Monophonic modulation B Common chord modulation A. A phrase ends in one key, and the next phrase starts in a different key. B. A chord that is common to both keys is used. C. A single line is used to connect the end of one key to the beginning of another. 6. What do the following German words mean? (2x4pts=8)Dur major Moll minor 7. For each non-chord tone, select the correct definition and write the letter on the line. (4x3pts=12) B suspension A neighboring tone D appoggiatura C passing tone A. A tone that is approached by step and left by a step in opposite direction. B. A chord tone that is suspended to the next chord, then goes down by a step. C. A tone that is approached by step and left by a step in the same direction. D. A tone that is approached by a leap and left by a step. 8. Are the following sentences true or false? Circle one. (3x4pts=12)a. If the piece starts in G major and ends in e minor, a modulation has occurred. (True) False b. "Largamente" means "growing slower." False True (

True (False

c. Polyphony means single line without accompaniment.