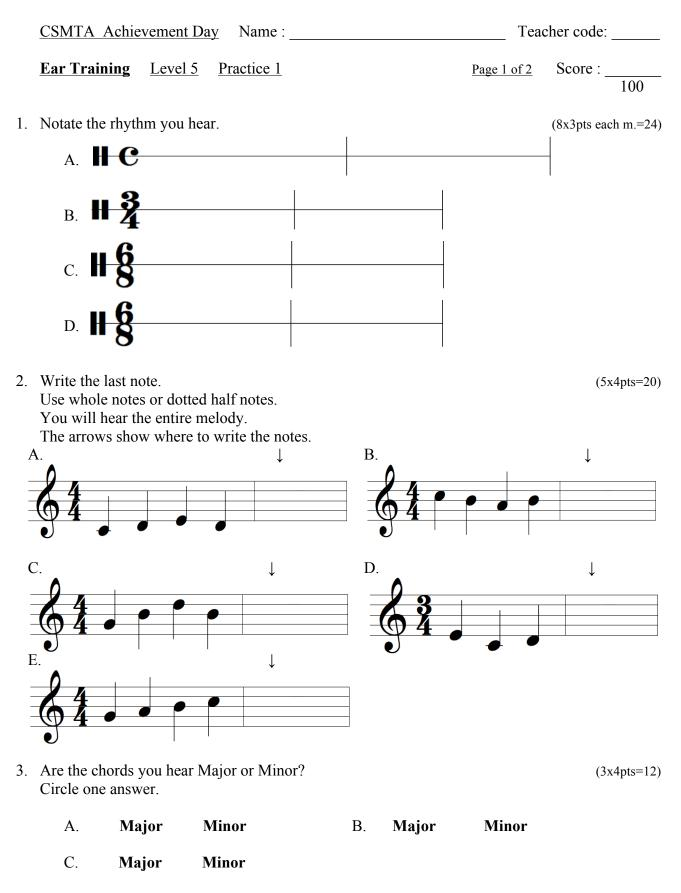
	<u>CSM</u>	TA Achie	evemen	t Day	Name :							Teach	er co	ode:
	<u>Ear T</u>	<u>`raining</u>	Level	<u>1</u> Pra	<u>ictice 1</u>						Page 1 o	<u>f1</u> S	Score	e: 100
1.		e sounds one ansv	-	ar high	or low?									(3x4pts=12)
	A. I	High	Low		B.		High	L	OW		C.	High	l	Low
2.	Which	vill hear t h is <b>highe</b> e one ansv	e <b>r</b> , 1 or 2											(4x4pts=16)
	A. 1	2		B. 1	t	2		C.	1	2		D.	1	2
3.	Do the	to the me e sounds g one answ	go up, d		stay the	e sa	ime?							(4x3pts=12)
	A.	Up	Dow	n	Same			B.	Up	)	Down		Sai	ne
	C.	Up	Dow	n	Same			D.	Up	)	Down		Sar	ne
4.	Is the	vill hear t distance the corre	betweer	them a				er.						(6x4pts=24)
	1	A. Ste	р	Skip			B.	St	ep	Skip				
	(	C. Ste	р	Skip			D.	St	ep	Skip	þ			
	]	E. Stej	р	Skip			F.	S	tep	Skij	р			
5.	Listen	vill hear t to both a the corre	and deci	de whe						erent.				(4x4pts=16)
	A.	Same		Differ	ent			В		Same	J	Differe	nt	
	C.	Same		Differ	ent			D		Same	]	Differe	nt	
6.	Give t	this paper	to the e	evaluate	or and ta	ıp t	he rhyth	ım yo	u hear	r.				(5x4pts=20)
	A.	Yes	No		]	B.	Yes	No			C.	Yes	N	D
	D.	Yes	No		]	E.	Yes	No						

	<u>CSMTA</u>	Achieve	ment Day Name	:			Teach	er c	ode:	
	<u>Ear Tra</u>	<u>ining</u> <u>I</u>	Level 2 Practice	<u>1</u>		<u>Pa</u>	<u>ge 1 of 1</u>	Sco	re :	100
1.	Which is	l hear two s <b>higher</b> , 1 ne answer	l or 2?						(4x	5pts=20)
	A. 1	2	B. 1	2	C.	1 2	]	D.	1	2
2.	Is the dis		notes played one ween them a <b>Step</b> answer.		er.				(6x	4pts=24)
	A.	Step	Skip	B.	Step	o Skip				
	C.	Step	Skip	D.	Step	o Skip				
	E.	Step	Skip	F.	Step	Skip				
3.	Listen to		short rhythms pla decide whether th answer.	•					(4x	4pts=16)
	А.	Same	Different		B.	Same	Differen	nt		
	C.	Same	Different		D.	Same	Differe	nt		
4.	Listen to		short phrases play decide whether th answer.						(4x	5pts=20)
	A.	Same	Different		B.	Same	Differen	t		
	C.	Same	Different		D.	Same	Differen	it		
5.	Give this	s paper to	the evaluator and	tap the rhyth	nm you l	near.			(4x	5pts=20)
	А.	Yes	No	B.	Yes	No				
	C.	Yes	No	D.	Yes	No				

	<u>CSM</u>	TA Achie	evement Day	Name : _				Teacl	her code	e:
	<u>Ear T</u>	<u>[raining</u>	Level 3 Pr	ractice 1				<u>Page 1 of 1</u>	Score	:
1.		ne interva e one ansv	ls you hear 2 <sup>nd</sup> wer.	<sup>d</sup> , 5 <sup>th</sup> , or an	octave	?				(5x4pts=20)
		$2^{nd}   5^{tl}$ $2^{nd}   5^{tl}$		В. Е.			octave octave	C. 2 <sup>nd</sup>	5 <sup>th</sup>	octave
2. A	Write	the rhyth	im you hear.				<sup>₿.</sup> <b>ℍ ℥</b>		(6x3pts	each m.=18)
3.		e chords one answ	you hear Majo ver.	or or Mino	r?					(4x4pts=16)
	A. C.	Major Major					3. Major ). Major			
4.	Whic		wo notes. er, 1 or 2? wer.							(4x4pts=16)
A	A. 1	2	B.	1 2		C.	1 2	Ι	D. 1	2
5.		ne pentaso e one ansv	cales you hear wer.	major or n	ninor?					(4x4pts=16)
	A. C.	Major Major	Minor Minor				3. Major D. Major	Minor Minor		
6.		music yo e one ansv	ou hear in 3/4 d wer.	or 4/4? <b>3</b> A. <b>4</b>	4 4		<b>3</b> B. <b>4</b>	4 4		(2x3pts=6)
7.	Circle A.	h music e e one answ 1 2	xample do you wer.	u hear, 1 on	2?	B. 1 2				(2x4pts=8)


	CSMTA Achievement Day Name :	Teacher code:
	Ear Training Level 4 Practice 1	<u>Page 1 of 1</u> Score : 100
		100
1.	Notate the rhythm you hear.	(8x4pts each m.=32)
	A. <b>H C</b>	
	I	
	c. <b>H 3</b>	D. <b>H <u>3</u></b>
	4	<b>4</b>
2.	Are the chords you hear Major or Minor? Circle one answer.	(4x4pts=16)
	A. Major Minor	B. Major Minor
	C. Major Minor	D. Major Minor
3.	Circle the intervals you hear. Choose from 2 <sup>nd</sup> , 3 <sup>rd</sup> , 4 <sup>th</sup> , 5 <sup>th</sup> , or an octave.	(4x4pts=16)
	A. $2^{nd}$ $3^{rd}$ $4^{th}$ $5^{th}$ octave	B. $2^{nd}$ $3^{rd}$ $4^{th}$ $5^{th}$ octave
	C. $2^{nd}$ $3^{rd}$ $4^{th}$ $5^{th}$ octave	D. $2^{nd}$ $3^{rd}$ $4^{th}$ $5^{th}$ octave
4.	Are the intervals you hear a half step? Circle one answer.	(4x3pts=12)
	A. Yes No B. Yes No	C. Yes No D. Yes No
5.	Are the scales you hear major or minor? Circle one answer.	(4x4pts=16)
	A. Major Minor	B. Major Minor
	C. Major Minor	D. Major Minor
6.	Is the music you hear in 3/4 or 4/4? Circle one answer.	(2x4pts=8)
	A. <b>3 4</b> <b>4 4</b>	B. <b>3 4</b> <b>4 4</b>



	CSMTA Achiever	nent Day Ear Tr	raining Level 5	Practice 1		Page 2 of 2			
4.	Identify the interva Choose from 2 <sup>nd</sup> , 3 You may use the st	$^{\rm rd}$ , 4 <sup>th</sup> , 5 <sup>th</sup> , or an oc		ll not be grade	d.	(4x3pts=12)			
I	A	B	C		D				
5.	<ul> <li>5. Are the chords you hear in root position, the first inversion, or the second inversion? (Circle one answer.</li> <li>You may use the staff to figure out your answer. It will not be graded.</li> </ul>								
	A. Root posi	tion	В	. Root	position				
	First inver				inversion				
	Second inv	ersion		Second inversion					
	C. Root pos	ition	D	). Root	position				
	First inve	rsion		First	inversion				
	Second inv	version		Secon	d inversion				
6.	Are the intervals ye Circle one answer.	ou hear a half step	?			(4x3pts=12)			
	A. Yes No	B. Yes	No C.	Yes No	D. Ye	s No			
7.	Are the scales you Circle one answer.	hear major or min	or?			(2x4pts=8)			
	A. Major	Minor	В	. Major	Minor				

	CSMTA Achievement Day Name :					Teacher code:				
	<u>Ear Training</u>	Level 6	Practice 1			<u>Page 1 of 2</u>	Score :			
1.	Identify the inte Choose from 2 <sup>n</sup> You may use th	ervals you 1 <sup>id</sup> , 3 <sup>rd</sup> , 4 <sup>th</sup> , 5 he staff to f	hear. 5 <sup>th</sup> , 6 <sup>th</sup> , 7 <sup>th</sup> , or a igure out your	n octave. answer. It v	vill not be g	graded.	(4x3pts=12)			
A	L									
2.	Notate the rhyth	nm you hea	ar.				(7x3pts each m.=21)			
	A. <b>H 2</b>									
	0				I					
	c. <b>H 2</b>				_					
	<sup>D.</sup> <b>H 4</b>									
3.	Are the chords Circle one answ	-	•	?			(4x3pts=12)			
	A. Major	r Mir	ıor	B.	Major	Minor				
	С. Мајог	r Mir	ıor	D.	Major	Minor				
4.	Write accidenta	lls where n	eeded.				(5x3pts=15)			
	A. C major	•4		0 0	•		0 0			
	B. d minor	<b>\$ + 4</b>					0			

Copyright © 2014 by Colorado State Music Teachers Association




 Are the chords you hear in root position, the first inversion, or the second inversion? (4x4pts=16) Circle one answer.

You may use the staff to figure out your answer. It will not be graded.

A.	Root position	B.	Root position	
	First inversion		First inversion	
	Second inversion		Second inversion	
C.	Root position	D.	Root position	
	First inversion		First inversion	
	Second inversion		Second inversion	

	CSMTA Achievement Day	Name :	Teacher code:				
	Ear Training Level 7 Pr	actice 1		<u>Pa</u>	age 1 of 2	Score :	100
1.	Identify the intervals you he Include the quality. Use " <b>M</b> " for major, " <b>m</b> " for You may use the staff to fig	minor, " <b>P</b> " for		not be graded	I.	(5	5x3pts=15)
	Ex. <u>m3</u>	A		B			
	C						
2.	Notate the rhythm you hear.						 ach m.=24)
	A. <b>H</b> <u>4</u> 9	I					
	в. <b>H</b> <u><b>4</b></u> с. <b>H</b> <u><b>8</b></u>						
	D. <b>H <u>3</u></b>		 				
3.	Write the missing notes of the The arrows show where to w					(6	5x3pts=18)
	A. a minor $\downarrow$	I	$\downarrow$	1	ţ		
	64	• •		•		0.	
	B. G major ↓		↓	1	, 	0.	
			•				

Copyright © 2014 by Colorado State Music Teachers Association



6. Are the chords you hear in root position, the first inversion, or the second inversion? (3x3pts=9) Circle one answer.

You may use the staff to figure out your answer. It will not be graded.

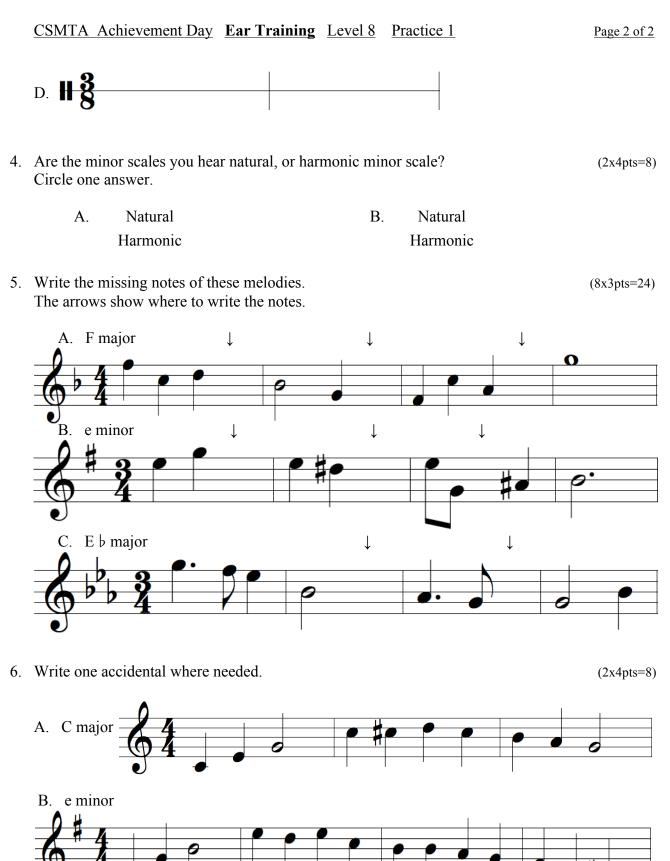
 A.
 Root position
 B.
 Root position
 C.
 Root position

 First inversion
 First inversion
 First inversion
 First inversion

 Second inversion
 Second inversion
 Second inversion

Ear Training Level 8 Practice 1	$\frac{Page 1 \text{ of } 2}{100} \qquad \text{Score :} \frac{100}{(5x3pts=15)}$
<ol> <li>Identify the intervals you hear. Include the quality. Use "M" for major, "m" for may You may use the staff to figure out your answer. It</li> </ol>	
Ex. <u>m3</u> A	B
C D	E
2. Write the Roman numerals of the chord progression You may use the staff to figure out your answer. It A. ( F: I I	n you hear. (6x3pts=18)
B. {	$B \models : I \_ vi$
3. Notate the rhythm you hear.	(9x3pts each m.=27)
A. <b>H. C</b>	
в. <b>H <u>3</u></b> с. <b>H С</b>	

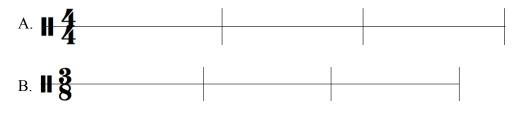
Copyright © 2014 by Colorado State Music Teachers Association



10

Copyright © 2014 by Colorado State Music Teachers Association

	CSMTA Ac	chievement Day	Name :	_ Teacher code:		
	<u>Ear Trainin</u>	ng <u>Level 9</u> Pr	ractice 1	Page 1 c	of 2 Score :	
1.	Are the mine Circle one an	•	r natural, harmonic, o	r melodic minor scale?	(3x3pts=	9)
	A.	Natural	Harmonic	Melodic		
	B.	Natural	Harmonic	Melodic		
	C.	Natural	Harmonic	Melodic		
2.	Complete th A. D major B. a minor C. d minor				(8x3pts=24	4)
3.	Notate the rl	hythm you hear.			(6x3pts each m.=1)	8)

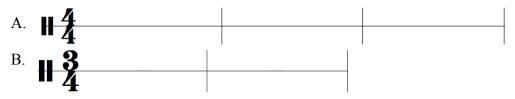


	<u>CSMTA</u>	Achievemen	t Day Ear Train	ing Level 9 Pract	ice 1	Page 2 of 2
4.	Use " <b>M</b> "	for major, "n	ou hear. Include t n" for minor, " <b>P</b> " to figure out your		e graded.	(3x4pts=12)
	A.					
5.		e correct qual	ity of the chords		(A, B-3pts eac	h, C-4pts, total10)
	А.	Major	Minor	Augmented	Diminished	
	B.	Major	Minor	Augmented	Diminished	
	C.	Major	Minor	Augmented	Diminished	
6.		use the staff		progression you hear answer. It will not b B.		
		• #				
	G:	I		IV I a:	i	
7.	Identify t You may	the inversion of use the staff	of the chords you to figure out your	hear. Answer with ro answer. It will not b	bot, 6, $\frac{6}{4}$ e graded.	(3x3pts=9)
	A.		B		C	

<u>CSMTA</u>	Achievement D	<u>ay</u> Name :		Tea	Teacher code:		
<u>Ear Tra</u>	aining Level 10	Practice 1		<u>Page 1 of 2</u>	Score :		
	minor scales you ne answer.	hear natural, har	monic, or melodic m	inor scale?	(2x3pts=6		
A.	Natural	Harmonic	e Melodic				
B.	Natural	Harmonic	e Melodic				
Include		M" for major, "r	<b>n</b> " for minor, " <b>P</b> " for nswer. It will not be		(4x4pts=16 for tritone.		
A		В	C	D.			
	ne correct quality	of the chords yo	ou hear. nswer. It will not be ;				
A.	Major	Minor	Augmented	Diminished			
B.	Major	Minor	Augmented	Diminished			
C.	Major	Minor	Augmented	Diminished			
D.	Major	Minor	Augmented	Diminished			

4. Notate the rhythm you hear.

(A 3x4pts=12, B 2x3pts=6, total 18)



	CSMTA Achievement Day Ear Training	<b>g</b> <u>Level 10</u>	Practice 1	Page 2 of 2
5.	Identify the inversion of the chords you head Answer with root, $6, \frac{6}{4}$ . You may use the staff to figure out your an		not be graded.	(4x3pts=12)
	A B			
6.	Complete the empty measures.			
0.	A. g minor			(6x3pts=18)
_	B. G major			
-				
7.	Write the chord progression in Roman num Include the inversion symbols. You may use the staff to figure out your an A.	swer. It will 1	-	 (6x3pts=18)
	G: I		<b>9:</b> a: i	 i

	CSMTA Achievement I	Day Name :		Teacher c	code:
	Ear Training Level 1	<u>1</u> Practice 1	<u>Pa</u>	age 1 of 2 Scot	re : 100
1.	Is the scale you hear may Circle one answer.	or, natural minor, harn	nonic minor, melodic	ninor, or whole	tone scale? (3)
	Natural minor	Harmonic minor	Melodic minor	Whole tone	scale
2.	Notate the rhythm you h	ear.		(4x4p	ts each m.=16)
ł	H <u>4</u>				
3.	Identify the intervals you Include the quality. Use " <b>M</b> " for major, " <b>m</b> " You may use the staff to	for minor, " <b>P</b> " for per	-	L.	(3x3pts=9)
	A	B	C		_
4.		of the cadence you hea			
	You may use the staff to	figure out your answe	r. It will not be graded		
	A. Authentic cadence	Plagal cadence		1	ve cadence
]	B. Authentic cadence	Plagal cadence	Half cadence	Deceptiv	ve cadence
	C major		C major		
	9:		) • •		
5.	Circle one correct quality You may use the staff to				(3x3pts=9)
	A. M7 Mm7	m7 ø7	°7		

B.	M7	Mm7	m7	ø7	°7		
C	M7	Mm7	m7	ø7	°7		
	e the melo c minor	ody you hear.				(8	x3pts each m.=24
2 }	<b>)</b> 4 <b>)</b> 4						
у З.	● D major						
) #			1				
2 # }							
nclu	e the chord de the inv	d progression ersion symbo he staff to figu	ls.	• answer. It v	ill not be graded		(7x3pts=21
nclu	e the chord de the inv	ersion symbo he staff to fig	ls.		ill not be graded		(7x3pts=21
nclu	e the chord ide the inv may use the	ersion symbo he staff to fig	ls. ure out your				(7x3pts=21
	e the chord ide the inv may use the b	ersion symbo he staff to fig	ls. ure out your		B.		(7x3pts=21
nclu You (	e the chord ide the inv may use the b $\mathbf{D}$	ersion symbo he staff to figu	ls. ure out your	I	B.		


<u>CSI</u>	MTA Achie	evement Day	y Name :			Tead	cher code:
<u>Ear</u>	• Training	Level 12	Practice 1			<u>Page 1 of 2</u>	Score :
1. Not	ate the rhytl	hm you hear	ſ.				(4x4pts each m.=16)
<del>   4</del>							
			the cadence gure out your		t will not be gra	ided.	(2x3pts=6)
A. /	Authentic ca	idence	Plagal cade	ence	Half cadence	ce D	eceptive cadence
<b>B</b> . <i>A</i>	Authentic ca	dence	Plagal cade	nce	Half caden	ce D	eceptive cadence
Incl Use	) tify the inte ude the qua " <b>M</b> " for magnetic the set of the	ervals you h lity. ajor, " <b>m</b> " fo	or minor, " <b>P</b> " gure out your	for perfec	<b>9:</b> <b>#</b> et, " <b>TT</b> " for trito t will not be gra	Dne.	(3x4pts=12)
	cle one corre	ect quality o	of the seventh	chords ye	ou hear. It will not be gra °7		

#### CSMTA Achievement Day Ear Training Level 12 Practice 1

Page 2 of 2

(8x4pts each m.=32)

5. Notate the music you hear.




6. Write the chord progression you hear.

(6x3pts=18)

Include the inversion symbols.

You may use the staff to figure out your answer. It will not be graded.



A. \_\_\_\_\_ B. \_\_\_\_