

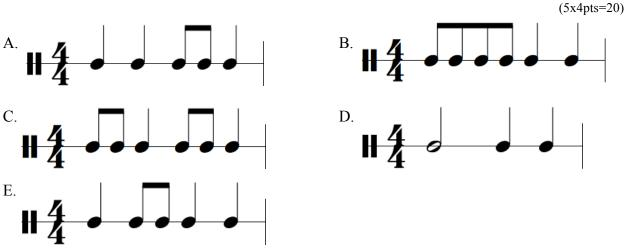
CSMTA Achievement Day Name : _____ Teacher code: Score: __ Ear Training Level 1 Practice 1 Page 1 of 2 1. Are the sounds you hear high or low? Circle one answer. (3x4pts=12)High High High Low Low Low 2. You will hear two notes. Which is higher, 1 or 2? Circle one answer. (4x4pts=16)2 2 1 3. Listen to the melodies. Do the sounds go up, down or stay the same? Circle one answer. (4x3pts=12)Up Down Same Up Down Same Up Down Same Up Down Same 4. You will hear two notes played one after the other. Is the distance between them a **Step** or a **Skip**? Circle the correct answer. (6x4pts=24)(Skip) Skip



5. You will hear two short rhythms played one after the other. Listen to both and decide whether they are the same or different. Circle the correct answer. (Evaluator – Please count for 1 measure before starting each question.) (4x4pts=16)



6. Give this paper to the evaluator and tap the rhythm you hear. (Evaluator – Please count for 1 measure before starting each question. Circle "Yes" if the student tapped the rhythm correctly.)




- 2. You will hear two notes played one after the other. Is the distance between them a **Step** or a **Skip**? Circle the correct answer. (6x4pts=24)
 - A. Step Skip


 C. Step Skip

 D. Step Skip


 E. Step Skip

 F. Step Skip
- 3. You will hear two short rhythms played one after the other. Listen to both and decide whether they are the same or different. Circle the correct answer. (Evaluator Please count for 1 measure before starting each question. (4x4pts=16)

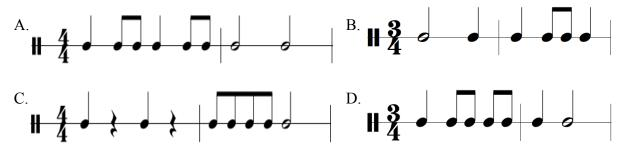


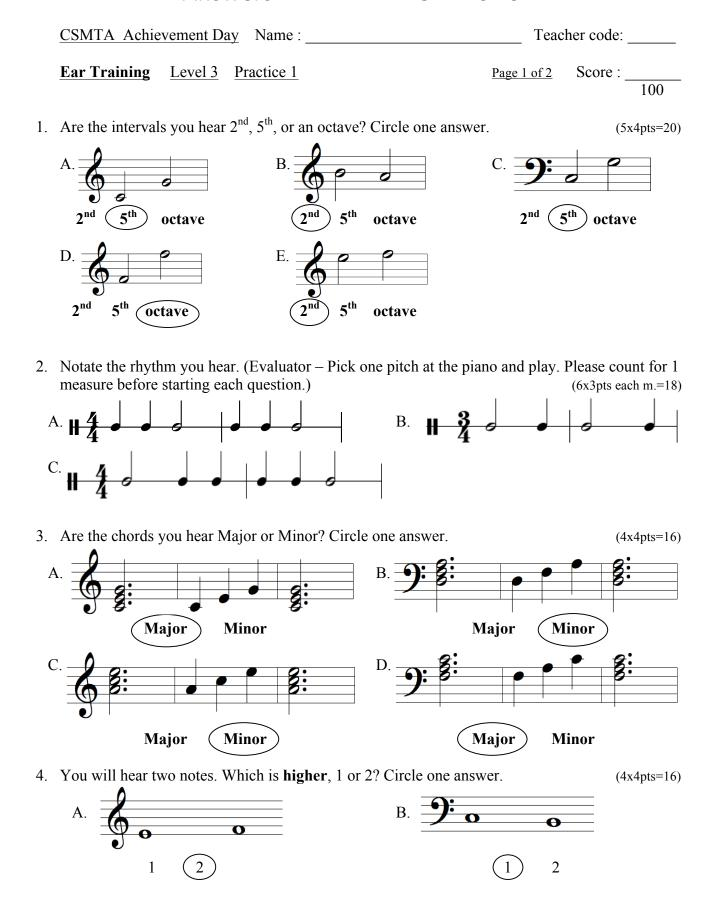


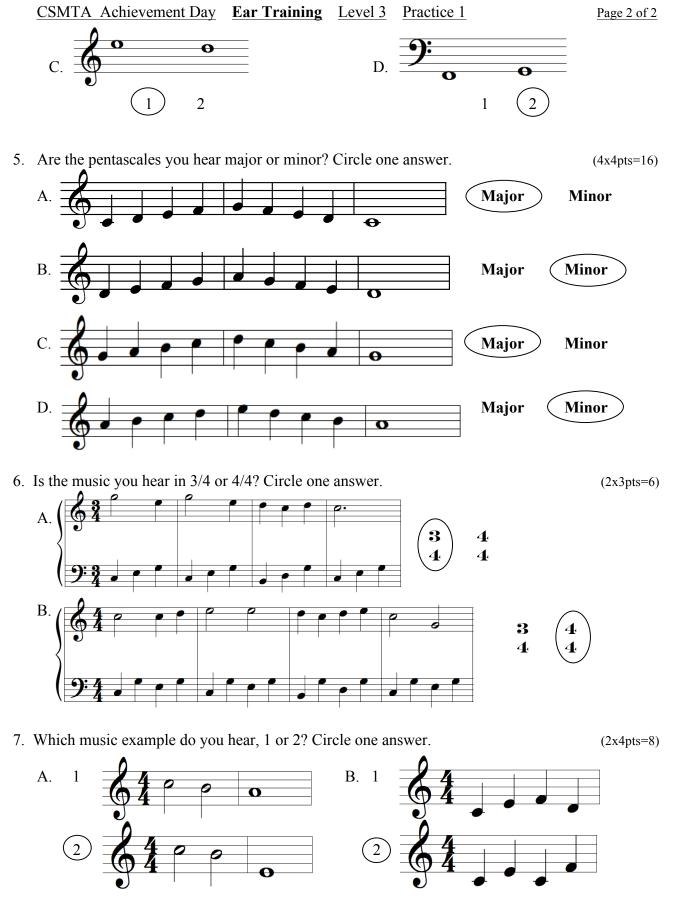
4. You will hear two short phrases played one after the other. Listen to both and decide whether they are the same or different. Circle the correct answer. (4x5pts=20)



5. Give this paper to the evaluator and tap the rhythm you hear. (Evaluator – Please count for 1 measure before starting each question. Circle "Yes" if the student tapped the rhythm correctly.)
(4x5pts=20)

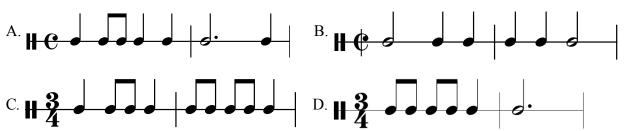







Copyright © 2014 by Colorado State Music Teachers Association

1. Notate the rhythm you hear. (Evaluator – Pick one pitch at the piano and play. Please count for 1 measure before starting each question.) (8x4pts each m.=32)



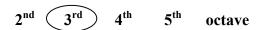
2. Are the chords you hear Major or Minor? Circle one answer.

(4x4pts=16)




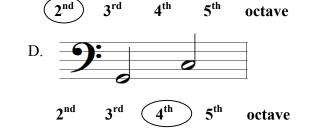
3. Circle the intervals you hear. Choose from 2nd, 3rd, 4th, 5th, or an octave. (4x4pts=16)











CSMTA Achievement Day Ear Training Level 4 Practice 1

Page 2 of 2

4. Are the intervals you hear a half step? Circle one answer.

(4x3pts=12)














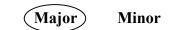
5. Are the scales you hear major or minor? Circle one answer.


(4x4pts=16)













6. Is the music you hear in 3/4 or 4/4? Circle one answer.

(2x4pts=8)









<u>CSMTA Achievement Day</u> Name:	leacher code:
Ear Training Level 5 Practice 1	Page 1 of 2 Score:
1. Notate the rhythm you hear. A. H.C. B. 4 C. 6 D. 6	(8x3pts each m.=24)
2. Write the last note. Use whole notes or dotted half not The arrows show where to write the notes. A. B. C. D. E. D. D. D. D. D. D	(5x4pts=20)
3. Are the chords you hear Major or Minor? Circle one A. Major Minor C. Major Minor	answer. (3x4pts=12) Major Minor

CSMTA Achievement Day Ear Training Level 5 Practice 1

Page 2 of 2


4. Identify the intervals you hear. Choose from 2nd, 3rd, 4th, 5th, or an octave.

(4x3pts=12)




5. Are the chords you hear in root position, the first inversion, or the second inversion? Circle one answer.

(4x3pts=12)




6. Are the intervals you hear a half step? Circle one answer.


(4x3pts=12)



7. Are the scales you hear major or minor? Circle one answer.

(2x4pts=8)






Copyright © 2014 by Colorado State Music Teachers Association

CSMTA Achievement Day Ear Training Level 6 Practice 1

Page 2 of 2

5. Write the missing notes. The arrows show where to write the notes. (6x3pts=18)

(Evaluator – Please play I-IV-I-V-I (i-iv-i-V-i) before playing each question.)

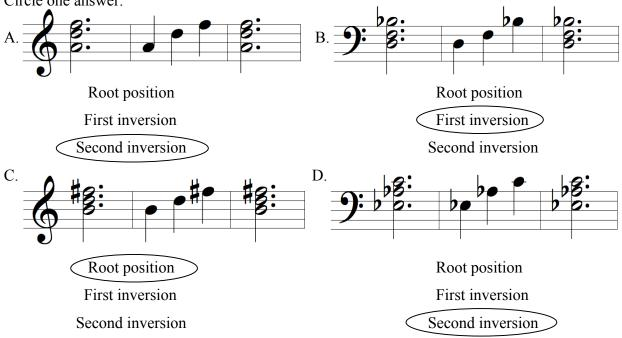


6. Are the scales you hear major or minor? Circle one answer.

(2x3pts=6)



7. Are the chords you hear in root position, the first inversion, or the second inversion? (4x4pts=16) Circle one answer.



CSMTA Achievement Day Name:			Tea	Teacher code:		
Ear Training	Level 7	Practice 1	Page 1 of 2	Score : _	100	

1. Identify the intervals you hear. Include the quality. Use "**M**" for major, "**m**" for minor, "**P**" for perfect. (5x3pts=15)




M3

В.

M6









2. Notate the rhythm you hear. (Evaluator – Please count for 1 measure before starting each question.)

(8x3pts each m.=24)



3. Write the missing notes of these melodies. The arrows show where to write the notes. (6x3pts=18) (Evaluator – Please play I-IV-I-V-I (i-iv-i-V-i)before playing each question.)



CSMTA Achievement Day Ear Training Level 7 Practice 1

Page 2 of 2

4. Write the Roman numerals of the chord progression you hear. (6x3pts=18) (Evaluator – Please play I-IV-I-V-I (i-iv-i-V-i) before playing each question.)



D: I <u>IV</u> <u>V</u> I <u>IV</u>



d: <u>V</u> i <u>iv</u> <u>i</u>


5. Write accidentals where needed.

(4x4pts=16)

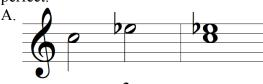
(Evaluator – Please play I-IV-I-V-I (i-iv-i-V-i) before playing each question.)




6. Are the chords you hear in root position, the first inversion, or the second inversion? (3x3pts=9) Circle one answer.




1. Identify the intervals you hear. Include the quality. Use "**M**" for major, "**m**" for minor, "**P**" for perfect. (5x3pts=15)











2. Write the Roman numerals of the chord progression you hear. (Evaluator – Please play I-IV-I-V-I (i-iv-i-V-i) before playing each question.)


(6x3pts=18)




CSMTA Achievement Day Ear Training Level 8 Practice 1

Page 2 of 2


3. Notate the rhythm you hear. (9x3pts each m.=27) (Evaluator – Please count for 1 measure before starting each question.)



4. Are the minor scales you hear natural, or harmonic minor scale? Circle one answer. (2x4pts=8)



5. Write the missing notes of these melodies. The arrows show where to write the notes. (8x3pts=24) (Evaluator – Please play I-IV-I-V-I (i-iv-i-V-i) before playing each question.)



6. Write one accidental where needed. (2x4pts=8) (Evaluator – Please play I-IV-I-V-I (i-iv-i-V-i) before playing each question.)



Copyright © 2014 by Colorado State Music Teachers Association

	CSMTA Achievement Day Name :	Teacher code:
	Ear Training Level 9 Practice 1	Page 1 of 2 Score :
1.	Are the minor scales you hear natural, harmonic, or melodic min A. Natural Harmonic Melodic	or scale? Circle one answer. (3x3pts=9)
	B. Natural Harmonic Melodic	
	C. # # # # # # # # # # # # # # # # # # #	
2.	Natural Harmonic Melodic Complete the empty measures. (Evaluator – Please play I-IV-I-V-I (i-iv-i-V-i) before playing ea A. D major B. a minor	ch question.)
	C. d minor	
3.	Notate the rhythm you hear. (Evaluator – Please count for 1 measure before starting each que A. B. Copyright © 2014 by Colorado State Music Teacher	


CSMTA Achievement Day Ear Training Level 9 Practice 1

Page 2 of 2

4. Identify the intervals you hear. Include the quality. Use "**M**" for major, "**m**" for minor, "**P**" for perfect. (3x4pts=12)










5. Circle one correct quality of the chords you hear.






Major
Minor
Augmented
Diminished






6. Write the Roman numerals of the chord progression you hear. (Evaluator – Please play I-IV-I-V-I (i-iv-i-V-i) before playing each question.)

(6x3pts=18)



7. Identify the inversion of the chords you hear. Answer with root, $6, \frac{6}{4}$









CSMTA Achievement Day Name: Teacher code: **Ear Training** Level 10 Practice 1 Page 1 of 2 Score : _ 1. Are the minor scales you hear natural, harmonic, or melodic minor scale? Circle one answer. (2x3pts=6)Natural Harmonic Melodic Natural Harmonic Melodic 2. Identify the intervals you hear. Include the quality. Use "M" for major, "m" for minor, "P" for perfect, "TT" for tritone. (4x4pts=16)P4 M6 TT m3 3. Circle one correct quality of the chords you hear. (4x3pts=12)Major Minor Major Minor Diminished Augmented Diminished Augmented Major) Minor Major Minor

Augmented

Augmented

Diminished

Diminished

CSMTA Achievement Day Ear Training Level 10 Practice 1

Page 2 of 2


4. Notate the rhythm you hear. (A 3x4pts=12, B 2x3pts=6, total 18) (Evaluator – Please count for 1 measure before starting each question.)



5. Identify the inversion of the chords you hear. Answer with root, $6, \frac{6}{4}$ (4x3pts=12)










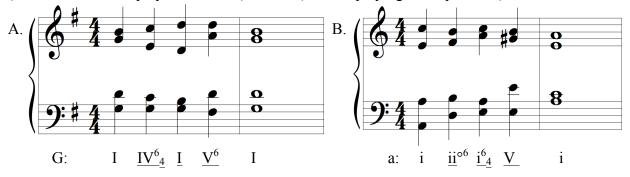
6. Complete the empty measures. (Evaluator – Please play I-IV-I-V-I (i-iv-i-V-i) before playing each question.)

(6x3pts=18)





7. Write the chord progression in Roman numerals. Include the inversion symbols. (6x3pts=18) (Evaluator – Please play I-IV-I-V-I (i-iv-i-V-i) before playing each question.)



1. Is the scale you hear major, natural minor, harmonic minor, or melodic minor, or whole tone scale? Circle one answer. (3)




2. Notate the rhythm you hear.

(4x4pts each m.=16)

(Evaluator – Please count for 1 measure before starting each question.)



3. Identify the intervals you hear. Include the quality. Use "M" for major, "m" for minor, "P" for perfect, "TT" for tritone.



4. Circle one correct name of the cadence you hear. (Evaluator – Please play I-IV-I-V-I before playing each question.)

(2x3pts=6)






CSMTA Achievement Day Ear Training Level 11 Practice 1

Page 2 of 3

(3x3pts=9)


5. Circle one correct quality of the seventh chords you hear.

3. 9: 8



M7 Mm7 m7 ø7 °7

6. Notate the melody you hear. (8x3pts each m.=24) (Evaluator – Please play I-IV-I-V-I (i-iv-i-V-i) before playing each question and count for 1 measure before playing the music. Students are given the first note.)



7. Write the chord progression you hear. Include the inversion symbols. (7x3pts=21) (Evaluator – Please play I-IV-I-V-I (i-iv-i-V-i) before playing each question.)



8. Identify the inversion of the 7th chords you hear. Answer with 7, $\frac{6}{5}$, $\frac{4}{3}$, $\frac{4}{2}$. C. $\frac{6}{5}$ B. $\frac{1}{2}$ D. $\frac{6}{5}$ A. $\frac{1}{2}$ D. $\frac{6}{5}$

CSMTA Achievement Day Name: Teacher code: **Ear Training** Level 12 Practice 1 Page 1 of 2 Score: 1. Notate the rhythm you hear. (4x4pts each m.=16)(Evaluator – Please count for 1 measure before starting each question.) 2. Circle one correct name of the cadence you hear. (Both A and B are in G major.) (2x3pts=6)(Evaluator – Please play I-IV-I-V-I (i-iv-i-V-i) before playing each question.) G major G major A. Authentic cadence Authentic cadence Half cadence Half cadence Plagal cadence Plagal cadence Deceptive cadence Deceptive cadence 3. Identify the intervals you hear. Include the quality. Use "M" for major, "m" for minor, "P" for perfect, "TT" for tritone. (3x4pts=12)P5 m7 TT 4. Circle one correct quality of the seventh chords you hear. (2x4pts=8)M7 ø7 M7 ø7

°7

Mm7

m7

٥7


Mm7

m7

CSMTA Achievement Day Ear Training Level 12 Practice 1

Page 2 of 2

- 5. Notate the music you hear. (8x4pts each m.=32) (Evaluator Please play I-IV-I-V-I (i-iv-i-V-i) before playing each question and count for 1 measure before playing the music. Students are given the first note in each clef.)
 - A. C major
 - B. d minor
- 6. Write the chord progression you hear. Include the inversion symbols. (6x3pts=18) (Evaluator Please play I-IV-I-V-I (i-iv-i-V-i) before playing each question.)



7. Identify the inversion of the 7^{th} chords you hear. Answer with $7, \frac{6}{5}, \frac{4}{3}, \frac{4}{2}$. (2x4pts=8)

